



Angewandte International Edition www.angewandte.org

Atropisomerism

How to cite: Angew. Chem. Int. Ed. 2023, 62, e202303966 doi.org/10.1002/anie.202303966

Enantioselective Strategies for The Synthesis of N–N Atropisomers

Giovanni Centonze⁺, Chiara Portolani⁺, Paolo Righi, and Giorgio Bencivenni^{*}





Angew. Chem. Int. Ed. 2023, 62, e202303966 (1 of 15)

 $\textcircled{\sc c}$ 2023 The Authors. Angewandte Chemie International Edition published by Wiley-VCH GmbH

5213773, 2023, 31, Downloaded from https://onlinelibrary.wiley.com/doi/10.1002/anie.202303966 by Cochrane Germany, Wiley Online Library on [30(08/2023]. See the Terms and Conditions (https://onlinelibrary.wiley.com/terms-and-conditions) on Wiley Online Library for rules of use; OA articles are governed by the applicable Creative Commons License

Abstract: Axially chiral compounds have been always considered a laboratory curiosity with rare prospects of being applied in asymmetric synthesis. Things have changed very quickly in the last twenty years when it was understood the important role and the enormous impact that these compounds have in medicinal, biological and material chemistry. The asymmetric synthesis of atropisomers became a rapidly expanding field and recent reports on the development of N–N atropisomers strongly prove how this research field is a hot topic open to new challenges and frontiers of asymmetric synthesis. This review focuses on the recent advances in the enantioselective synthesis of N–N atropisomers highlighting the strategies and breakthroughs to obtain this novel and stimulating atropisomeric framework.

1. Introduction

During the last 10 years many research groups have directed their attention to the enantioselective preparation of axially chiral compounds.^[1] This has led to the achievement of new frontiers in the field of asymmetric synthesis with the development of programs mainly focused on the preparation of atropisomers,^[2] the most representative class of axially chiral molecules, that find large applications in medicinal chemistry and catalysis.^[3] Inspired by Nature and by their physical properties or their attitude to be good ligands and catalysts, many methodologies have been used to accomplish the preparation of novel atropisomeric frameworks.^[4] In the last years the asymmetric synthesis of atropisomers was mainly targeted at the C-C and C-N series.^[5] Novel impulse to the field was achieved after the pioneer works by Clayden, that opened the way to different classes of axially chiral molecules reporting the first enantioselective synthesis of diaryl ethers and sulfones as prototype examples of C-O and C-S atropisomers.^[6] Nevertheless, examples of atropisomers where the rotational hampered single bond connects two heteroatoms remained unexplored for many years. A great boost to this challenging research field was observed in the last two years when great attention was given to the enantioselective synthesis of N-N atropisomers. The existence of a restricted rotation of a N-N single bond, in analogy to what is observed in diphenyl series, was advanced and demonstrated by Adams and Chang, that separated the enantiomers of 2,2',5,5'-tetramethyl-[1,1'-bipyrrole]-3,3'-dicarboxylic acid with brucine as the resolving agent in 1931.^[7] After this report, no other examples have been

- [*] G. Centonze,⁺ C. Portolani,⁺ Prof. P. Righi, Prof. G. Bencivenni Department of Industrial Chemistry "Toso Montanari", Alma Mater Studiorum-University of Bologna Viale del Risorgimento 4, 40136 Bologna (Italy) and Center for Chemical Catalysis, C³, Alma Mater Studiorum-University of Bologna Viale del Risorgimento 4, 40136 Bologna (Italy) E-mail: giorgio.bencivenni2@unibo.it
- [⁺] These authors contributed equally.
- © 2023 The Authors. Angewandte Chemie International Edition published by Wiley-VCH GmbH. This is an open access article under the terms of the Creative Commons Attribution Non-Commercial License, which permits use, distribution and reproduction in any medium, provided the original work is properly cited and is not used for commercial purposes.

reported except some conformational studies on N–N derivatives like *N*-aminocamphorimides,^[8] tetraformylyhydrazides^[9] and quinazolinones.^[10] It was only with the discovery that some N–N atropisomers possess important biological activity, or others displayed important electronic properties and were good ligands for asymmetric synthesis, that the first reports on the stereoselective preparation of N–N atropisomers appeared.

In 1997 Sannicolò realized the synthesis and detailed characterization of atropisomeric ligand BIMIP.^[11] Later, Sarker isolated and elucidated the structure of Schischkiniin, an indole alkaloid with potent anticancer activity.^[12] In 2014 Baran reported the synthesis of antibacterial Dixiamycin B from Xiamycin A through the direct formation of the hindered N–N single bond by electrochemical oxidation (Figure 1).^[13] With this approach it was presented an alternative method to the bacterial synthesis set up by Hertweck one year before.^[14]

Despite the great potentiality expressed, the first examples reporting the catalytic enantioselective preparation of N–N atropisomers appeared only in 2021.^[15]

A fundamental criterion to observe atropisomerism is that the rotation along a single bond became even more unfavored. This is usually encountered when the two sides of the molecules tend to assume a coplanar disposition reaching the maximum conformational energy identified with the transition state (TS) of the rotation. In other words, the greater the difficulty of the molecule in assuming a planar conformation due to electronic and steric effects, the greater is the energy required to reach it. The reason for this energy rising is mainly caused by a steric interaction between the spatially close substituents of the molecule. Consequently, as in the case of C–C (biaryls) and C–N (amides) atropisomers, a sp^2 electronic config-

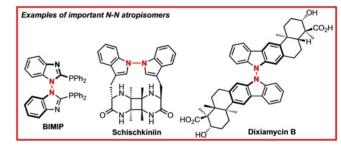


Figure 1. Important N–N atropisomers: BIMIP chiral ligand, Schischkiniin anticancer, Dixiamycin B antibacterial.

uration of the atoms connecting the two sides of the molecule favors the existence of stable atropisomers. Actually, also stable sp²-sp³ atropisomers have been successfully prepared in a stereoselective manner, but their synthesis represents a more challenging task that usually requires ad-hoc molecular structures to address the atropisomerism criteria.^[16] N-N atropisomers are certainly no exception, and in order to synthesize stable N-N atropisomers, the nitrogen atom needs to be sp^2 hybridized. This narrows the field of the accessible molecular architectures to compounds with either a diheteroaromatic or a hydrazide core, where the unpaired electrons conjugate with the aromatic system or with a carbonyl group and the nitrogen atom assumes a stable planar geometry. This review will highlight the state of the art in the asymmetric synthesis of N-N atropisomers focusing on the different strategies employed which gravitate around organo- and metal- catalysis.^[17]

2. Desymmetrization Strategy

Desymmetrization reactions are a powerful tool that successfully found applications in atroposelective synthesis.^[18] It is in fact one of the first strategies employed for the synthesis of axially chiral compounds, in particular biaryls. In most of the cases, desymmetrization strategy is realized on substrates which already possess a large rota-

Giovanni Centonze received his M.Sc. (cum laude) in Chemistry from the University of Bologna in 2021. During the internship, he worked on the asymmetric crotylation reactions. Currently, he is spending his second year of Ph.D. in Bencivenni's group, pursuing new stereoselective strategies for the construction of non-conventional atropisomers.



Chiara Portolani obtained her M.Sc. (cum laude) in Industrial Chemistry from University of Bologna in 2020. She is currently in her third year of Ph.D. with Prof. Giorgio Bencivenni and her research focuses on asymmetric synthesis for novel axially chiral compounds.





tional energy barrier and fit into the Ōki definition of atropisomers.^[2b] This aspect simplifies the synthesis of atropisomers since the direct construction of a stereogenic axis is a problem that found scarce solutions and it often requires harsh reactions conditions.^[19] Desymmetrization reactions are performed on functional groups already installed on the prochiral substrate or can be used to functionalize, for instance through C–H activation,^[20] one "side" of the molecule thus breaking the symmetry plane in favor of one enantiomer. In the case of N–N atropisomers the desymmetrization strategy was successfully applied for the preparation of highly functionalized bipyrroles.

2.1. Copper(II)-Catalyzed Friedel–Crafts Alkylation

In 2021 the group of Liu and Lu reported the synthesis of enantioenriched bipyrroles **3** by Copper catalyzed Friedel–Crafts alkylation of ketomalonate derivatives **2**.^[15a] The authors presented an efficient atroposelective reaction using a combination of $Cu(OTf)_2$ and 'BuBOX ligand **4** which revealed a good promoter for the desymmetrization of prochiral bipyrroles proceeding at the C3 of the electron rich pyrrole unit (Scheme 1).

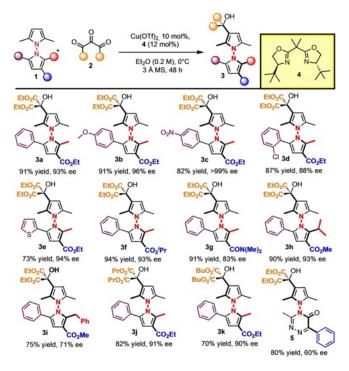
A relevant study on the influence of the aromatic and aliphatic substituents revealed the robustness of the protocol that gave high yield and excellent enantioselectivity in most of cases. The presence of electron withdrawing

> Paolo Righi graduated cum laude in Industrial Chemistry at the University of Bologna presenting a Master Thesis on the asymmetric synthesis of cyclic sulfur compounds, under the guidance of Prof. Antonino Fava. He obtained his Ph.D. under the tutorship of Prof. Goffredo Rosini working on synthetic applications of organic nitrocompounds. He is now associate professor at the Department of Industrial Chemistry of the University of Bologna. His interests span from green organic chemistry to asymmetric organic catalysis and study of reactive intermediates and reaction mechanisms by computational methods.

> Giorgio Bencivenni graduated in Industrial Chemistry at the University of Bologna in 2003. He obtained his Ph.D in 2008 and then he joined Prof. G. Bartoli's group as a postdoctoral associate, studying new organocatalytic reactions under the supervision of Prof. P. Melchiorre. In 2015 he became Fixedterm Senior Assistant Professor and from 2018 he is Associate Professor at the Department of Industrial Chemistry of the University of Bologna. His research interests are focused on atroposelective organocatalytic transformations, radical chemistry and study of reactive intermediates and reaction mechanisms by computational methods.

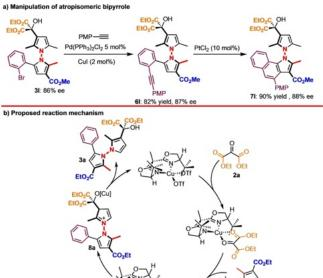
Angew. Chem. Int. Ed. 2023, 62, e202303966 (3 of 15)

Reviews



Scheme 1. Representative examples for the atroposelective desymmetrization of pyrroles via Friedel–Crafts alkylation.

(EWG) and electron donating groups (EDG) did not affect the reaction efficiency (3a-e) and good tolerance was observed regarding the carbonyl substituent on pyrrole, as amides and esters with different alkyl functionality could be easily employed (3f-g). Furthermore, good performances were observed when the methyl group at C5 was replaced with the bulkier isopropyl substituent (3h). On the contrary with benzyl or phenyl group yields and ee dropped dramatically (3i). Interestingly, the feasibility of the desymmetrization was demonstrated in the preparation of bisazaheterocycles where two heterocyclic moieties were linked by a N–N bond. For instance, 1,2,4-triazin-5(4H)ones (5), indoles, and other heterocycles could be employed obtaining good enantiocontrol and yields. Interestingly the synthetic utility of bipyrroles atropisomers was demonstrated performing useful derivatization reactions with an almost unchanged enantioselectivity (Scheme 2a). The new N-N atropisomers have a great stability to racemization (none was observed after heating at 130°C for 24 h). The mechanism proposed for the reaction is based on the activation of the carbonylic ketone by the chiral copper complex, that interacting with the 'butyl groups of the BOX ligand drives the addition of the pyrrole unit along the less hindered trajectory, and the second pyrrole ring orients in what is the final axial configuration. The resulting carbenium intermediate (8a) then aromatizes to form the 1,1'-bipyrrole product (3a) and restore the catalyst.



Scheme 2. a) Derivatization of atropisomeric pyrroles. b) Proposed reaction mechanism.

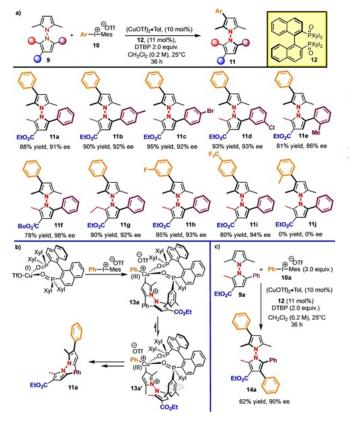
2.2. Copper(I)-Catalyzed Arylation of Prochiral Pyrroles with Diaryliodonium Salts

One year later the same group realized the asymmetric arylation of pyrroles using diaryliodonium salts.^[21] In this case the atroposelective transformation was promoted by a $(CuOTf)_2$ ·Tol in combination with a Xyl-BINAPO 12 as chiral bis(phosphine) dioxide ligand proceeding through a desymmetrization of prochiral bipyrroles. The impressive number of N-N atropisomers produced accounts for the goodness of the protocol which furnished elevated yields and enantioselectivity employing a diversified typology of substituted pyrroles (11a-11i) (Scheme 3a). Also, a broad range of aryliodonium salts could be used except for those bearing an ortho-substituted aryl group that did not react at all. The mechanism is based on an oxidative additionreductive elimination sequence with the formation of an equilibrating carbenoid species (13a-13a') that controls the arylation step through repulsive interactions between the 3,5-Me₂-Ph group of the ligand and the ester of the bipyrrole (Scheme 3b). An interesting feature of the reaction is the possibility to realize a regioselective double arylation installing a second aromatic ring at C3' of the second pyrrole by using a slightly excess of 10a. (14a Scheme 3c).

3. Direct N-functionalization Strategy

The direct functionalization of nitrogen atom always represented a preferred strategy for the preparation of 5213773, 2023, 31, Downloaded from https://onlinelibrary.wiley.com/doi/10.1002/anie.202303966 by Cochrane Germany, Wiley Online Library on [30(08/2023]. See the Terms and Conditions (https://onlinelibrary.wiley.com/terms-and-conditions) on Wiley Online Library for rules of use; OA articles are governed by the applicable Creative Commons License

Angew. Chem. Int. Ed. 2023, 62, e202303966 (4 of 15)

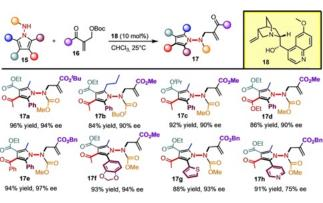


Scheme 3. a) Representative examples for the desymmetrization using aryliodonium salts. b) Proposed reaction mechanism. c) Regioselective double arylation.

C–N atropisomers. Many examples have been reported using both metal- and organocatalyzed protocols. Seminal manuscripts by Taguchi,^[22] Curran,^[23] and Maruoka^[24] opened the way to the atroposelective functionalization of amide derivatives with aliphatic and aromatic groups. The synthesis of N–N atropisomers by means of alkylation reactions requires that a N–N linkage with a high degree of substitution is already present in the starting material, thus preventing racemization during the alkylation step. *N*-Aminated heterocycles represent valuable substrates for this purpose.

3.1. Asymmetric N-Alkylation of 1-Aminopyrroles and 3-Aminoquinazolinones

In 2021 the groups of Lu and Houk described the first example of atroposelective quinidine catalyzed *N*-allylic alkylation of aminopyrroles **15** and aminoquinazolinones derivatives **19**.^[15b] The alkylation was efficiently performed on both substrates using a Morita–Bayliss–Hillman (MBH) protocol that allowed to obtain N–N atropisomeric architectures with a high stability of the new stereogenic axis. In the pyrrole series many combinations of substituents can be employed (Scheme 4). In particular, the variation of the alkoxy moiety on the carbamate as well as the longer alkyl chain at C4 and many aromatic substituents at C1 furnished

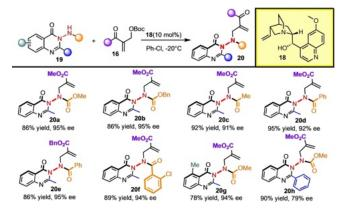


Scheme 4. Atroposelective alkylation of aminopyrroles.

atropisomeric pyrroles with high yields and enantiocontrol (**17a–g**). Indeed, aromatic and aliphatic ketone or ester groups could functionalize the C2 of the pyrrole core with good ee (**17d–e**). Only pyrrole with 4-pyridinyl substituent gave the corresponding product with moderate enantioselectivity (**17h**).

The alkylation reaction of aminoquinazolinones required chlorobenzene as solvent and a temperature of -20 °C to obtain optimal results (Scheme 5). In this case the variation of functional groups was mainly focused on the protecting group of the exocyclic nitrogen atom (20 a **d**, **f**). A limited number of substituents on the quinazolinone aromatic ring was tested with good results (20 g), however poor enantiocontrol was observed when a phenyl group at C2 was installed (20 h).

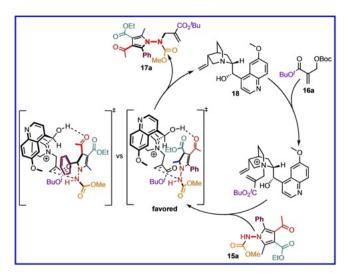
The reaction posed interesting aspects on the catalytic activity of the system. The presence of hydrogen bonding acceptor groups like ketone, ester or amide in both substrates are necessary to reach high enantiocontrol. They furnish an anchorage for the catalyst hydroxy group that, in this way, can exert the remote control on the stereogenic axis orientation (Scheme 6). Computational calculations support the presence of this secondary interaction between **18** and the ketone group in the case of pyrrole unit. This Hbond is found in both TSs corresponding to the enantiomeric products. However, in one case strong steric



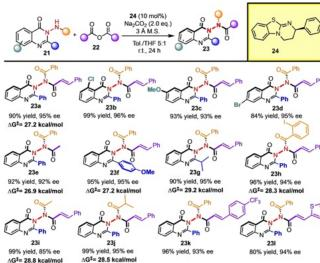
Scheme 5. Atroposelective alkylation of aminoquinazolinones.

Angew. Chem. Int. Ed. 2023, 62, e202303966 (5 of 15)

Angewandte International Edition Chemie



Scheme 6. Proposed reaction mechanism.



Scheme 7. Representative examples for the *N*-acylation of *N*-(40x0quinazolin-3(4*H*)-yl)amides with anhydrides.

repulsions between the quinoline ring and the phenyl group destabilize the TS of 3.0 kcalmol⁻¹ (Scheme 6). In analogy with the case of pyrroles, the hypothesis on the stereo-control for aminoquinazolinone atropisomers is based on the presence of a hydrogen bond between the amidic carbonyl group and the OH group of the catalyst, that twists the N–N single bond during the alkylation step. Here the less stable TS is the result of a more congested geometry where many repulsive interactions between the catalyst and the acrylate disfavor the addition step. Further computational calculations realized using a simplified model of the catalyst, suggest that the reaction follows a classical MBH mechanism where two consecutive $S_N 2'$ processes drive the reaction to the axially chiral adduct.

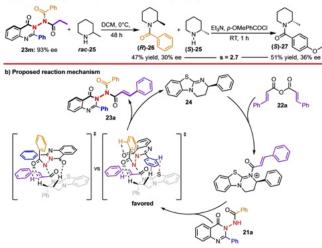
3.2. Asymmetric N-Acylation and Alkylation of 3-Aminoquinazolinones

In 2022 the Li group reported the synthesis of novel type of N-N atropisomers via isothiourea catalyzed acylation of N-(4oxoquinazolin-3(4H)-yl)amides with anhydrides.^[25] Unlike what accomplished by Houk, Li mainly focused on quinazolinone skeletons bearing aromatic substituents at C2. This resulted in lowering the rotational energy barrier of 4–5 kcalmol⁻¹ on average, nevertheless the high reactivity imparted by the catalyst ensured high enantioselectivity at room temperature. Many N-(40x0quinazolin-3(4H)-yl)amides were tested under optimized conditions which required a 5:1 mixture of toluene and THF (Scheme 7). Good functional group tolerance and variability was demonstrated by the high yields and enantioselectivities (23a-l). Cinnamic anhydrides have been mostly employed as acylating agents, but good results could be obtained also with saturated ones (23e). An accurate study on the racemization of the N-N stereogenic axis evidenced a strong dependence of the rotational energy barrier on the steric hindrance of the alky amides and the substituents at

the C2 of the quinazolinone rather than the acyl group of the anhydride (compare 23a with 23i and 23j, and 23a with 23g and 23e). An important aspect regarding possible applications of these new atropisomeric quinazolinones is their use as chiral resolving agents in acylation reactions of racemic secondary amines (Scheme 8a). The reaction conducted on 2-methylpiperidine (25), showed good preliminary results and the N-benzoylamide (26) was isolated in 47 % yield and 30 % ee. Unreacted 2-methylpiperidine was acylated to 27 in 36 % ee and 51 % yield with p-OMePhCOCI.

Computational DFT methods have been used to elucidate the origin of the atroposelectivity. The two competitive TSs leading to the two enantiomers are strongly stabilized by hydrogen bonding interactions be-

a) Application of atropisomeric quinazolinone as chiral acylating agent

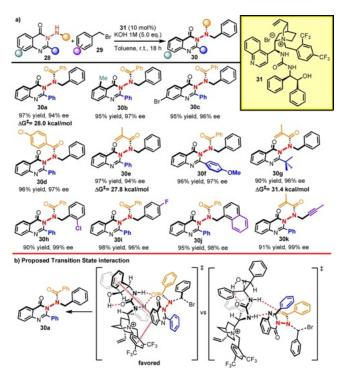


Scheme 8. a) Use of quinazolinone as acyl transfer reagent for chiral secondary amines. b) Proposed reaction mechanism. Productive secondary interactions are depicted in red.

tween the carbonyl of the quinazolinone, the benzoyl group on the amidic nitrogen and the *N*-acylated catalyst (Scheme 8b).

However, the exclusive presence of two non-covalent C-H··· π and C-H···S interactions made the TS leading to the atropisomer with the R_a absolute configuration more stable. In the same manuscript Li and co-authors anticipated the results of an atroposelective phase-transfercatalyzed N-alkylation on the same N-(40xoquinazolin-3(4H)-yl)amides, that was then developed later in the same year (Scheme 9).^[26] In this reaction the amidic proton of 28 is easily removed using aqueous KOH. The resulting potassium salt, after a cation exchange with 31, formes a chiral ammonium salt that undergoes to the atroposelective alkylation with primary halides. A powerful cinchona alkaloid catalyst 31 with a chiral amino-alcohol unit acting as hydrogen bonding donor enables a robust alkylation pathway with a very large scope, high yields and ee's (30 a**k**).

Compared with the previous atroposelective acylation reported by the same authors, the rotational barriers of the N–N stereogenic axis are slightly higher (30a, 30e)suggesting a stronger contribution of the benzylic substituent, whilst a further increment was measured with alkyl substituents at C2 (30g). This protocol could be extended to other alkylating agents such as allyl- and alkynyl bromides with excellent enantiocontrol (30k). The new *N*allyl and *N*-propargyl atropisomers are characterized by the highest rotational barrier making the stereogenic axis stable at 130 °C for many hours. DFT calculations helped to



Scheme 9. a) Selected examples for the *N*-alkylation of *N*-(40xoquinazolin-3(4H)-yl)amides. b) Proposed Transition State with secondary interactions highlighted.

Angew. Chem. Int. Ed. 2023, 62, e202303966 (7 of 15)

understand the observed stereocontrol and showed the fundamental role of a π - π stacking interaction between the aromatic unit of **28** and the aromatic ring of the *N*-benzyl group and one of the two phenyls of catalyst **31** (Scheme 9b).

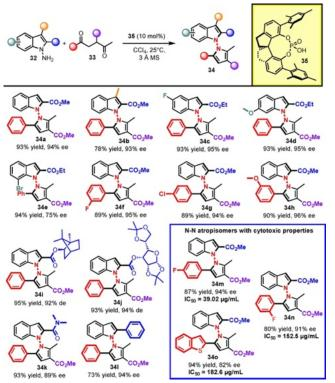
4. De Novo Ring Formation

De novo ring formation represents a powerful strategy for the construction of biaryl atropisomers because it allows to overcome the challenges connected to the direct C-C and C-N coupling reaction. After seminal work by Sparr^[27] on the synthesis of binaphthyl atropisomers via aldol reaction, many examples of C-N atropisomers were investigated cyclization protocols based on metal- or using organocatalysis.^[28] Cyclization strategy reveals appropriate to synthesize N-N atropisomers since it can be performed on substrates wherein the N-N single bond is already installed. For instance, C2 substituted N-aminoindoles and N-aminopyrroles or 2-amino-N'-(2-aminobenzoyl)benzohydrazide) represent privileged structures for N-N atroposelective ring formation. In fact, substituents at C2 will give the necessary steric hindrance to ensure conformational stability, while the exocyclic nitrogen guarantees the right reactivity for the asymmetric cyclization reaction.

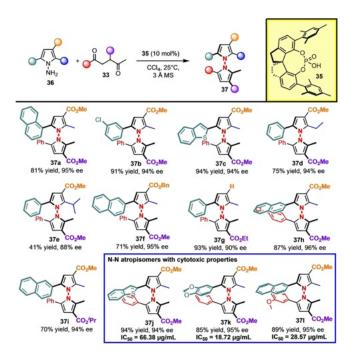
4.1. Synthesis of N–N Axially Chiral Indoles and Pyrroles

Indole and pyrrole cores are the main structural feature of many natural and synthetic compounds that received great attention for their applications in medicinal chemistry as bioactive scaffolds or ligands for asymmetric synthesis.^[29] For these reasons the developments of innovative methodology for the discovery of novel privileged axially chiral indoles and pyrroles represents an hot topic in atroposelective synthesis. The group of Zhang and Shi realized the synthesis of novel bis-heteroaromatic scaffolds using a CPA 35 catalyzed Paal-Knorr cyclization between Naminoindoles 32 and pyrroles 36 and aryl substituted 1,4diketones 33.[30] The protocol was highly enantioselective for both series of atropisomers with a vast range of conditions substituents suitable in the reaction (Scheme 10). The reaction showed a good generality, and many functional groups on the indole core could be easily used (34a-e). The same trend was observed by varying the substituents of 1,4 diketone from electron poor to electron rich aromatic and heteroaromatic functional groups (34f-h, 34m-o). Interestingly, at C2 of the indole core, amide and aromatic substituents or functional groups with multiple stereocenters could be used with excellent yields and ee (34i-l).

Also for aminopyrroles **36** a vast numbers of N-Natropisomers were efficiently prepared revealing the robustness and the versatility of the method (Scheme 11). Many functional groups with different electronic properties have been installed and high atroposelectivity was always guaranteed even with large functional groups at both 2 and



Scheme 10. Representative examples for the 1,1'-indole-pyrrole synthesis via Paal–Knorr reaction.



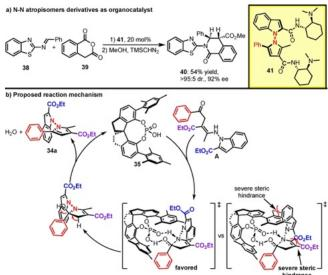
Scheme 11. Selected examples for the axially chiral 1,1'-bipyrroles via Paal-Knorr reaction.

2' position of the two pyrrole units (**37 a–1**). Notably the ester group at C3 is not fundamental for the reactivity and heteroaromatic groups did not affect yields and enantiose-lectivities (**37 g**).

Angew. Chem. Int. Ed. 2023, 62, e202303966 (8 of 15)

O 2023 The Authors. Angewandte Chemie International Edition published by Wiley-VCH GmbH





Scheme 12. a) Use of 1,1'-bipyrroles atropisomers as organic catalysts. b) Hypothesis on the reaction mechanism.

Indole-pyrroles and bipyrroles atropisomers possess an high configurational stability. No racemization was observed for compounds 34 and 37 after heating at 110°C in toluene for 12 hours. DFT methods agreed with this experimental observation and for compounds 34a and 37h a rotational barrier value of 47 kcalmol⁻¹ and 52 kcalmol⁻¹ respectively was calculated. For these classes of new atropisomers the potential applications in medicinal chemistry were provided by the good results obtained testing the cytotoxic properties of selected scaffolds against QGP-1 cancer cells (34m-o Scheme 10 and 37j-l Scheme 11). Another important practical aspect was their use as organocatalysts after easy chemical transformation of the carbonyl groups moieties. For instance, the N-N axially chiral organocatalyst 41 was applied successfully for the (2+4) cyclization of 2-benzothiazolimine 38 with homophthalic anhydride 39 (Scheme 12a). The reaction mechanism is believed to follow a classical Paal-Knorr pathway where the chiral catalyst drives the cyclization of the enaminic nitrogen of Aon the activated aromatic ketone. This event that creates a "transient" stereocenter should also control the axis orientation, resulting in the final S_a absolute configuration (Scheme 12b).

4.2. Synthesis of N–N Axially Chiral Bisindoles via Pd-Catalyzed De Novo Ring Construction

In 2022 the group of Li and Liu reported the enantioselective synthesis of bisindoles **45** using a Pd catalyzed *de novo* construction of one indole skeleton.^[31] The process was based on the use of aminoindoles derivatives **43** to prepare stable Z-enamines **44** via TsOH catalyzed condensation with α -arylketoesters **42**. These enamines were used for the catalytic asymmetric *N*-arylation with a chiral Pd-DTBM-SEGPHOS complex obtained from ligand **46** and $Pd(OAc)_2$. A wide variety of structurally diverse N–N bisindole atropisomers was synthesized in high yields and with good ee's (Scheme 13, **45 a–o**).

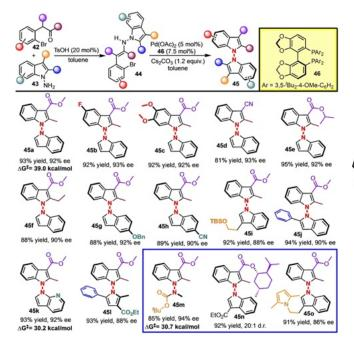
In particular, the bromoaryl ketone 42 could be functionalized with EWG and EDG groups on the aryl unit without affecting yields and enantioselectivity (45 a-c). The same behaviour was encountered when isopropyl ester or a cvano group were employed (45 d-e) while ethyl ketone did not compromise the reactivity of the indolization pathway (45f). Furthermore, the introduction of different substituents on the amino indole core were well tolerated (45g-h). Representative examples showed in scheme 13 revealed a good sustainability of the process using alkyl and aryl substituents at the C2 and C3 position of indole (45i-j). The reaction could be successfully performed also using 1-amino-7-azaisoindole and 1-aminopyrroles (45 k-l). Additionally, N-Boc-methylhydrazines were optimal nucleophilic partner, readily reacting with aryl-ketones to give non-biaryl-indole atropisomers (45m) with excellent results. The versatility of the protocol was demonstrated using natural product derivatives such as amino-tryptamine and L-menthol as coupling partners (45 n-o).

In general, the rotational energy barrier was assumed to be very high because at $130 \,^{\circ}$ C no racemization was observed over 24 hours. Only for compounds **45k** and **45m** the rotational barrier was experimentally determined to be $30.2 \,\text{kcal mol}^{-1}$ and $30.7 \,\text{kcal mol}^{-1}$ respectively, while DFT calculations suggested an energy barrier for derivative **45a** of 39.0 kcal mol}^{-1}. A deep computational analysis of the reaction mechanism was furthermore conducted. It was hypothesized that the reaction could follow a classical Buchwald–Hartwig *N*-arylation via an oxidative additionreduction elimination sequence. Based on the energy profile obtained, the deprotonation of the enamine intermediate **47a** was identified as the rate-determining step (RDS) while the stereo-determining step (SDS) was located on the migration of the nitrogen of the imine on the Pd atom. The stereochemistry of the migration is under the control of the chiral catalyst which drives the reaction to the favoured axially chiral configuration by means of the steric interactions in the TS between ligand's substituents and indole (Scheme 14).

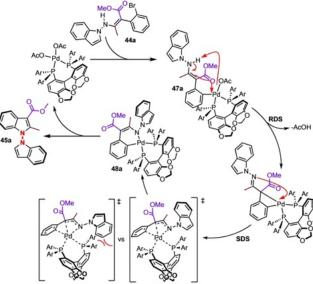
4.3. Synthesis of N–N Axially Chiral Bipyrroles via Cooperative Lewis Acid Assisted-Brønsted Acid Catalysis

The group of Yang and Zhao synthesized 1,1'-bipyrrole atropisomers 51 through a Lewis acid assisted-CPA catalyzed Paal-Knorr reaction from N-aminopyrroles 49 and 1,4-diketones **50**.^[32] Initially tested as an auto-relay catalytic process^[33] that under the control of a CPA 52 could generate the axially chiral 1,1'-bipyrrole from hydrazine and an excess of 1,4-diketone, the process was turned to the construction of the novel N-N atropisomers from preformed N-aminopyrroles. Interestingly, during the optimization study it was observed that the addition of $Fe(OTf)_3$ as Lewis acid co-catalyst improved the reaction rate and it switched the configuration of bipyrroles from S_a to R_{a} . This result is a rare example of enantiodivergent synthesis that gave access to C2- and C1-symmetric 1,1'bipyrrole atropisomers in high enantiocontrol. The efficiency of the process has been explored with a wide range of substituents on the 1,4-diketone and aminopyrrole (Scheme 15).

Excellent results have been obtained in the preparation of C_2 - and C_1 -symmetric bipyrroles. In every case, aromatic substituents with EWG and EDG functionalities as well as



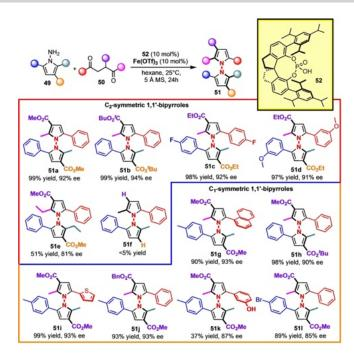
Scheme 13. Selected examples for the axially chiral 1,1'-bisindoles via Pd catalyzed N-arylation.



Scheme 14. Proposed reaction mechanism for the aryl amination reaction.

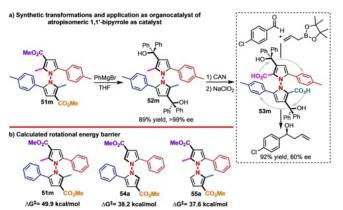
Angew. Chem. Int. Ed. 2023, 62, e202303966 (9 of 15)





Scheme 15. Selected examples for the atroposelective dual catalyst promoted Paal–Knorr reaction.

different aliphatic groups were well tolerated. (**51a–I**). The ester group was fundamental for the reactivity of pyrrole derivatives, its absence completely compromised the formation of the product (**51f**). The reaction could be conducted also with the use of 1,4-diketone with a thiophene as carbonyl substituent showing impressive yield and enantiocontrol (**51i**). Novel 1,1'-bipyrroles underwent easy functionalization and derivatization such as bromination and Wittig olefination. Interestingly a diacid derivative **53m**, easily prepared from **51m** by Grignard addition followed by oxidation, could be employed as catalyst in the enantioselective allylation of aromatic aldehyde using allyl-Bpin reagent (Scheme 16a). This class of atropisomers showed a very high rotational energy barrier. No racemization was observed after heating **51m** at 150°C for 72 hours.



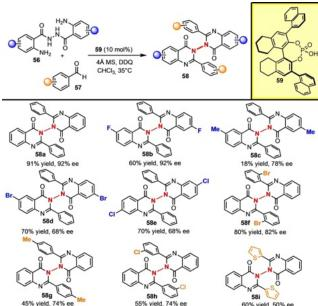
Scheme 16. a) Derivatization and practical application of 1,1'-bipyrroles atropisomers. b) Calculated rotational barrier by DFT methods.

To support the experimental analysis, DFT calculations predicted a rotational barrier of 49.9 kcalmol⁻¹ at 150 °C and evidenced the fundamental role of C2 and C5 substituents. The removal of one of them drastically reduced the ΔG_{rot}^{\neq} to 38.2 kcalmol⁻¹ for **54a** (removal of methyl) and 37.6 for **55a** kcalmol⁻¹ (removal of phenyl).

4.4. Asymmetric Synthesis of 3,3'-Bisquinazolinones via Dual Ring Formation

In contrast with the procedures reported so far, Liu and Teng's group developed the first example of a dual ring formation leading to N–N axially chiral 3,3'-bisquinazolinones **58**.^[34] The strategy is based on the reaction between 2-amino-N'-(2-aminobenzoyl) benzohydrazides **56** and different type of benzaldehydes **57** catalyzed by H8-CPA catalyst **59** (Scheme 17). During the scope of benzoylhydrazide it was observed that the yields and enantioselectivity were influenced by the electronic properties and the size of the substituents respectively.

With large substituents on the benzohydrazide core high yields and poor enantioselectivity were observed (**58a–e**). Authors ascribed this behaviour to the presence of hydrogen bonding interactions with the catalyst that could alter the optimal stereochemical and reactivity pathway. In the case of aldehydes, the electronic nature of the substituents had a more evident effect on the yields rather than on enantioselectivities (**58f–i**). The S_a absolute configuration could was determined by single-crystal X-ray diffraction analysis and the stability of the N–N axis was confirmed to be very high by thermal heating at 150 °C for 12 hours. No hypothesis based on experimental or computational data were reported on the reaction mechanism,



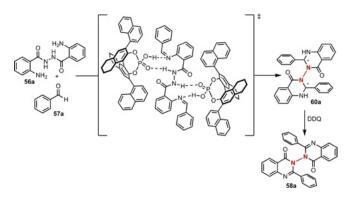
Scheme 17. Selected examples for the synthesis of 3,3'-bisquinazolinones via dual ring formation.

Angew. Chem. Int. Ed. 2023, 62, e202303966 (10 of 15)

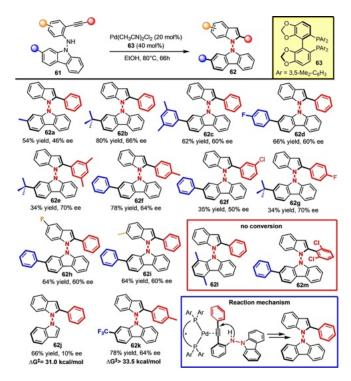
condensation of the benzohydrazide 56a with the aromatic aldehyde 57a. The resulting imine undergoes two intramolecular cyclization with the formation of a centrally chiral intermediate 60a which is rapidly oxidized by DDQ fixing the stereogenic axis of 58a through a chirality transfer pathway (Scheme 18).

4.5. Synthesis of N–N Axially Chiral Indolyl-Carbazoles by Pd Catalyzed 5-endo-Hydroaminocyclization

Inspired by the synthesis of atropisomeric indoles by Kitagawa,^[35] the group of Sparr reported the synthesis of bisindoles through the atroposelective Pd catalyzed intramolecular 5-endo-hydroamino-cyclization of N-(2-



Scheme 18. Proposed reaction mechanism.



Scheme 19. Selected examples for the synthesis of N–N axially chiral indolyl-carbazoles.

Angew. Chem. Int. Ed. 2023, 62, e202303966 (11 of 15)

 $\textcircled{\sc c}$ 2023 The Authors. Angewandte Chemie International Edition published by Wiley-VCH GmbH

Angewandte

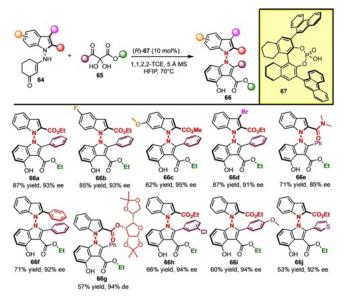
phenyethynyl)amino carbazoles.^[36] After a comprehensive optimization of the reaction conditions (transition metals, ligands, solvent and additives), the best results were obtained when $Pd(CH_3CN)Cl_2$ was combined with (R)-DM-SEGPHOS ligand and the reaction performed in ethanol at 60°C for 66 hours. Nevertheless, the process revealed some limits showing in general moderate yields and enantioselectivities (Scheme 19). On the amino carbazole scaffold three strategic sites were identified as key structural positions where install the substituents in order to have an efficient atroposelective transformation. When the 2-position of the carbazole was occupied with large groups a general increment of the enantioselectivity was observed (62a-62d). The alkyne moiety with para substituted aromatic ring gave the best results in terms of yields and selectivity without being influenced by the electronic nature of aryl substituent (62 e-62 f).

The introduction of both EWG and EDG groups on the arylamine moiety gave the desired N–N axially chiral indolyl-carbazoles in good yields and enantiocontrol (**62h**–**63i**). These atropisomers showed an elevated thermal stability during the racemization experiments. A rotational energy barrier of 31 kcalmol⁻¹ was found for **62j**, while **62k** was configurationally stable at 160 °C for 7 hours with $\Delta G_{\text{rot}}^{\neq} > 33.5 \text{ kcalmol}^{-1}$. No reaction was observed when carbazoles with severe steric hindrance were employed (**62l–62m**). The process revealed some drawbacks due to the partial instability of the starting material to the reaction conditions. It was demonstrated that **61** derivatives furnished the undesired carbazole as side product via a Pd catalyzed N–N cleavage that competed with the alkyne-Pd complex formation during the cyclization pathway.

4.6. Synthesis of N–N Axially Chiral Bisindoles by CPA Catalyzed Formal (3+2) Cycloaddition of Indole-based Enaminones

The group of Shi and Zhang realized the synthesis of axially chiral bisindoles using a phosphoric acid catalyzed (3+2) cycloadditions of indolyl-enaminones with 2,3diketoesters.^[37] The group faced successfully the challenges of designing a new organocatalytic reaction for the construction of atropisomeric N,N'-bisindoles furnishing a valuable alternative to the Pd catalyzed version developed by Li and Liu. During the optimization of the reaction conditions, many different CPA have been tested. Initially, the use of (R)-67 in 1,1,2,2-TCE at 90 °C revealed the best choice but lowering the temperature to 70°C and using 5 Å molecular sieves and hexafluoroisopropanol (HFIP) as additives improved yield and the enantioselectivity. Enaminones 64 with electronically different groups on the indole core gave the corresponding axially chiral N,N'-bisindoles in high yield and enantioselectivity (Scheme 20).

Amide, aryl substituents and ester derived from natural products can be employed at C2 and C3 of indole with high enantio- and diastereoselectivity (66e-66g). Also, variation of the 2,3-diketoester precursor led to highly enantioenriched novel axially chiral bisindoles in high yields (66h-



Scheme 20. Selected examples for the enantioselective synthesis of axially chiral N, N'-bisindoles via CPA catalysis.

66 j). The generality of the reaction was successfully demonstrated preparing N,N'-pyrroleindoles **69** from pyrrole-based enaminones **68** using aromatic, heteroaromatic and alkyl substituents on the pyrrole unit (Scheme 21, **69 a-69 d**).

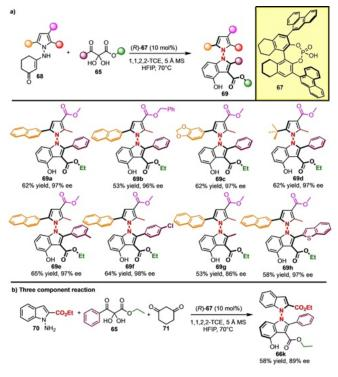
The new indole core formed after formal (3+2) cycloaddition can be obtained with good stereocontrol employing 65 derivatives bearing aromatic rings with electronically different substituents as well as alkyl and heteroaryl functional groups (69e-69h). Interestingly both N-N atropisomers can be synthesized in high yield and enantioselectivity through a three components reaction using respectively N-aminoindole or N-aminopyrrole derivatives with 1,3-cyclohexadienone 71 (Scheme 21b). Importantly, these new axially chiral compounds are characterized by a very high rotational energy barrier that was estimated to be higher than 50 kcalmol⁻¹ via DFT computational methods. This indication was confirmed by the experimental results that revealed no racemization of compounds 66a and 69a after heating at 150°C for 10 hours. Indeed, investigation on the cytotoxicity of selected products revealed promising results against PC-3 cancer cells thus confirming once more the prominent role of indole and pyrrole derivatives in biological applications. The mechanism of the reaction is based on the initial dehydration of 65 resulting in the 2,3diketoester 65' which undergoes a sequence of CPA promoted carbon and nitrogen nucleophilic additions. The resulting intermediate 73 is then transformed into cationic 75 after two dehydrations under the control of (R)-67 which promotes also the consecutive aromatization and isomerization to 66a fixing the final R_a absolute configuration observed (Scheme 22).^[38]

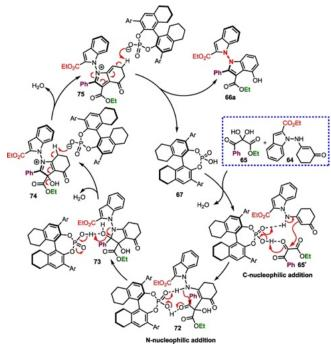
Angewandte

Chemie

5. Sequential Catalysis Strategy

In the context of the asymmetric synthesis of atropisomers, the use of catalytic strategies envisaging the creation of two or more independent catalytic cycles suitable for building a





Scheme 21. a) Selected examples for the enantioselective synthesis of axially chiral N,N'-pyrroleindoles via CPA catalysis. b) Selected example for the three-component reaction.

Scheme 22. Proposed reaction mechanism for the formal (3+2) cycloaddition catalyzed by CPA.

Angew. Chem. Int. Ed. 2023, 62, e202303966 (12 of 15)

a) Diastereodivergent acc

high molecular complexity are rare if not completely absent. The synthesis of novel N–N atropisomeric architectures like hydrazides can be realized applying this strategy starting from simple commercially available substrates such as hydrazines and azodicarboxylates with properly sized substituents.

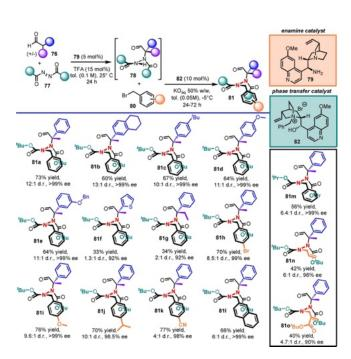
5.1. Synthesis of Atropisomeric Hydrazides by One-Pot Sequential Enantio- and Diastereoselective Catalysis

In 2022 we performed the first catalytic stereoselective synthesis of hydrazides containing a rotationally stable N–N single bond (Scheme 23).^[39] Our catalytic strategy was based on a sequence of two catalytic events occurring in a single reaction pot. Azodicarboxylate **77** was chosen as the source for the rotationally hindered N–N single bond. After an enantioselective amination via enamine catalysis and a subsequent enantioselective phase transfer catalyzed alkylation, the N=N double bond of the achiral **77** was transformed into the N–N single bond of a tetrasubstituted hydrazide **81** displaying axial chirality.

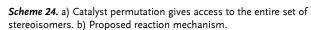
The first enantioselective alkylation was performed using chiral racemic α -branched aldehydes **76** using 9-*epi*-9amino-9-deoxyquinine primary amine **79** as the catalyst. The following PT alkylation was conducted with the commercially available benzylquinidinium bromide salt **82**. The asymmetric synthesis of atropisomeric hydrazides was run on a large series of branched aldehydes and benzyl bromides bearing substituents with different EWG and EDG groups with in general high yields and enantioselectivities and good diastereoselectivity (**81a–1**). The scope of the reaction can be extended to different type of electrophiles such as isopropyl azodicarboxylate (81 m) in the enantioselective amination and allyl iodide (81 n) or Morita–Bayliss–Hillman carbonate (81 o) in the second alkylation, albeit with poor yields and diastereoselectivity. Interestingly, with this sequential relay catalysis the entire set of stereoisomers of hydrazides can be prepared by a simple catalyst permutation (Scheme 24a). By changing the catalyst enantiomer of each single reaction, it was therefore possible to obtain each stereoisomer of the atropisomeric hydrazide with high stereocontrol of both elements of chirality.

The rotational energy barrier was experimentally determined to be $28.3 \text{ kcal mol}^{-1}$ for compound ent-81 p and X-Ray analysis showed an R_a absolute configuration of the stereogenic axis. The reaction mechanism that generates the stereogenic axis is supposed to be strictly dependent on the bifunctional nature of the catalyst (Scheme 24). After anion exchange reaction between 82 and KOH in the water phase, the resulting catalytic salt 85 migrates in toluene where deprotonation of 78 occurs. The chiral ammonium cation, via ionic and hydrogen bond interactions, stabilizes the anionic rotamer that gave the less steric interaction resulting in the preferential formation of complex 86. The following alkylation with benzyl bromides 80 liberates the axially chiral hydrazide 81a restoring the PTC catalyst.

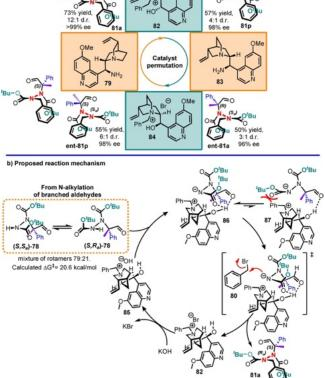
ss to the entire set of st



Scheme 23. Selected examples for the enantio- and diastereoselective synthesis of atropisomeric hydrazides via sequential relay catalysis.



Angew. Chem. Int. Ed. 2023, 62, e202303966 (13 of 15)





6. Conclusion and Outlook

In this review we have highlighted the recent developments of the enantioselective preparation of axial chirality based on the N–N single bond. Several synthetic strategies including desymmetrization, direct functionalization or *de novo* ring formation and sequential catalysis have proven to be effective for this purpose, exploiting metal catalysis as well as the powerful use of organocatalysis. N–N atropisomers represent a stimulating frontier in the panorama of axial chirality and asymmetric synthesis, offering a new and easily accessible framework that we believe will receive increasing attention hereafter for novel syntheses and applications.

Acknowledgements

This project was financed by European Union, Next Generation EU, DM 737/2021, University of Bologna Project ALMArieCurie 2022, SUPER.

Conflict of Interest

The authors declare no conflict of interest.

Keywords: Alkylation • Hydrazides • Indoles • N–N Atropisomers • Pyrroles

- [1] J. K. Cheng, S.-H. Xiang, S. Li, L. Ye, B. Tan, *Chem. Rev.* 2021, 121, 4805.
- [2] a) G. H. Christie, J. H. Kenner, J. Chem. Soc. 1922, 121, 614;
 b) M. Ōki, Top. Stereochem. 1983, 14, 1; c) E. L. Eliel, S. H. Wilen, Stereochemistry of Organic Compounds, Wiley, New York, 1994.
- [3] a) S. R. LaPlante, L. D. Fader, K. R. Fandrick, D. R. Fandrick, O. Hucke, R. Kemper, S. P. F. Miller, P. J. Edwards, *J. Med. Chem.* 2011, 54, 7005; b) M. Basilaia, M. H. Chen, J. Secka, J. L. Gustafson, *Acc. Chem. Res.* 2022, 55, 2904; c) A.-C. C. Carlsson, S. Karlsson, R. H. Munday, M. R. Tatton, *Acc. Chem. Res.* 2022, 55, 2938.
- [4] a) G. Bencivenni, Synlett 2015, 26, 1915; b) J. Wencel-Delord, A. Panossian, F. R. Leroux, F. Colobert, Chem. Soc. Rev. 2015, 44, 3418; c) X. Bao, J. Rodriguez, D. Bonne, Angew. Chem. Int. Ed. 2020, 59, 12623; d) R. Song, Y. Xie, Z. Jin, Y. R. Chi, Angew. Chem. Int. Ed. 2021, 60, 26026; e) O. F. B. Watts, J. Berreur, B. S. L. Collins, J. Clayden, Acc. Chem. Res. 2022, 55, 3362; f) W. Qin, Y. Liu, H. Yan, Acc. Chem. Res. 2022, 55, 2780; g) A. Kumar, H. Sasai, S. Takizawa, Acc. Chem. Res. 2022, 55, 2949; h) H.-H. Zhang, F. Shi, Acc. Chem. Res. 2022, 55, 2562.
- [5] a) G.-J. Mei, W. L. Koay, C.-Y. Guan, Y. Lu, *Chem* **2022**, *8*, 1855; b) E. Kumarasamy, R. Raghunathan, M. P. Sibi, J. Sivaguru, *Chem. Rev.* **2015**, *115*, 11239.
- [6] a) J. Clayden, C. P. Worrall, W. J. Moran, M. Helliwell, Angew. Chem. Int. Ed. 2008, 47, 3234; b) J. Clayden, J. Senior, M. Helliwell, Angew. Chem. Int. Ed. 2009, 48, 6270.
- [7] C. Chang, R. Adams, J. Am. Chem. Soc. 1931, 53, 2353.
- [8] S. M. Verma, R. Prasad, J. Org. Chem. 1973, 38, 1004.

- [9] J. A. Platts, M. P. Coogan, J. Chem. Soc. Perkin Trans. 2 2000, 1075.
- [10] a) R. S. Atkinson, E. Barker, C. J. Price, D. R. Russel, J. Chem. Soc. Chem. Commun. 1994, 1159; b) R. S. Atkinson, E. Barker, P. J. Edwards, G. A. Thomson, J. Chem. Soc. Perkin Trans. 1 1996, 1047.
- [11] T. Benincori, E. Brenna, F. Sannicolò, L. Trimarco, P. Antognazza, E. Cesarotti, F. Demartin, T. Pilati, G. Zotti, J. Organomet. Chem. 1997, 529, 445.
- [12] M. Shoeb, S. Celik, M. Jaspars, Y. Kumarasamy, S. M. MacManus, L. Nahar, P. K. Thoo-Lin, S. D. Sarker, *Tetrahedron* 2005, 61, 9001.
- [13] B. R. Rosen, E. W. Werner, A. G. O'Brien, P. S. Baran, J. Am. Chem. Soc. 2014, 136, 5571.
- [14] M. Baunach, L. Ding, T. Bruhn, G. Bringmann, C. Hertweck, *Angew. Chem. Int. Ed.* 2013, 52, 9040.
- [15] a) X.-M. Wang, P. Zhang, Q. Xu, C.-Q. Guo, D.-B. Zhang, C.-J. Lu, R.-R. Liu, *J. Am. Chem. Soc.* **2021**, *143*, 15005; b) G.-J. Mei, J. J. Wong, W. Zheng, A. A. Nangia, K. N. Houk, Y. Lu, *Chem* **2021**, *7*, 2743.
- [16] X. Wu, R. M. Witzig, R. Beaud, C. Fischer, D. Häussinger, C. Sparr, *Nat. Catal.* 2021, *4*, 457.
- [17] During the preparation of this manuscript a similar review article has appeared. T.-Y. Song, R. Li, L.-H. Huang, S.-K. Jia, G.-J. Mei, *Chin. J. Org. Chem.* **2023**, https://doi.org/10.6023/ cjoc202212003.
- [18] a) N. Di Iorio, S. Crotti, G. Bencivenni, *Chem. Rec.* 2019, 19, 2095; b) J. A. Carmona, C. Rodriguez-Franco, R. Fernandez, V. Hornillos, J. M. Lassaletta, *Chem. Soc. Rev.* 2021, 50, 2968.
- [19] a) M. C. Kozlowski, B. J. Morgan, E. C. Liton, *Chem. Soc. Rev.* 2009, 38, 3193; b) O. Baudoin, *Eur. J. Org. Chem.* 2005, 4223.
- [20] G. Liao, T. Zhang, Z.-K. Lin, B.-F. Shi, Angew. Chem. Int. Ed. 2020, 59, 19773.
- [21] Q. Xu, H. Zhang, F.-B. Ge, X.-M. Wang, P. Zhang, C.-J. Lu, R.-R. Liu, Org. Lett. 2022, 24, 3138.
- [22] a) O. Kitagawa, M. Kohriyama, T. Taguchi, J. Org. Chem.
 2002, 67, 8682; b) O. Kitagawa, M. Takahashi, M. Yoshikawa, T. Taguchi, J. Am. Chem. Soc. 2005, 127, 3676.
- [23] J. Terauchi, D. P. Curran, Tetrahedron 2003, 14, 587.
- [24] a) S. Shirakawa, K. Liu, K. Maruoka, J. Am. Chem. Soc. 2012, 134, 916; b) S. Shirakawa, X. Wu, K. Maruoka, Angew. Chem. Int. Ed. 2013, 52, 14200.
- [25] W. Lin, Q. Zhao, Y. Li, M. Pan, C. Yang, G. Yang, X. Li, *Chem. Sci.* 2022, 13, 141.
- [26] M. Pan, Y.-B. Shao, Q. Zhao, X. Li, Org. Lett. 2022, 24, 374.
- [27] a) J. Dong, A. Ostertag, C. Sparr, Angew. Chem. Int. Ed. 2022, 61, e202212627; b) V. C. Fäseke, C. Sparr, Angew. Chem. Int. Ed. 2016, 55, 7261; c) A. Link, C. Sparr, Angew. Chem. Int. Ed. 2014, 53, 5458; d) R. M. Witzig, V. C. Fäseke, D. Häussinger, C. Sparr, Nat. Catal. 2019, 2, 925.
- [28] a) K. Tanaka, K. Takeishi, K. Noguchi, J. Am. Chem. Soc. 2006, 128, 4586; b) L. Wang, J. Zhong, X. Lin, Angew. Chem. Int. Ed. 2019, 58, 15824.
- [29] a) T.-Z. Li, S.-J. Liu, W. Tan, F. Shi, *Chem. Eur. J.* 2020, 26, 15779; b) F.-T. Sheng, S. Yang, S.-F. Wu, Y.-C. Zhang, F. Shi, *Chin. J. Chem.* 2022, 40, 2151; c) J.-Y. Wang, M. Sun, X.-Y. Yu, Y.-C. Zhang, W. Tan, F. Shi, *Chin. J. Chem.* 2021, 39, 2163; d) P. Wu, X.-Y. Yan, S. Jiang, Y.-N. Lu, W. Tan, F. Shi, *Chem. Synth.* 2023, 3, 6; e) L.-W. Qi, J.-H. Mao, J. Zhang, B. Tan, *Nat. Chem.* 3018, 10, 58; f) L. Zhang, J. Zhang, J. Ma, D.-J. Cheng, B. Tan, *J. Am. Chem. Soc.* 2017, 139, 1714.
- [30] K.-W. Chen, Z.-H. Chen, S. Yang, S.-F. Wu, Y.-C. Zhang, F. Shi, Angew. Chem. Int. Ed. 2022, 61, e202116829.
- [31] P. Zhang, Q. Xu, X.-M. Wang, J. Feng, C.-J. Lu, Y. Li, R.-R. Liu, Angew. Chem. Int. Ed. 2022, 61, e202212101.
- [32] Y. Gao, L.-Y. Wang, T. Zhang, B.-M. Yang, Y. Zhao, Angew. Chem. Int. Ed. 2022, 61, e202200371.

Angew. Chem. Int. Ed. 2023, 62, e202303966 (14 of 15)

© 2023 The Authors. Angewandte Chemie International Edition published by Wiley-VCH GmbH

5213773, 2023, 31, Downloaded from https://onlinelibrary.wiley.com/doi/10.1002/anie.202303966 by Cochrane Germany, Wiley Online Library on [3008/2023]. See the Terms and Conditions (https://onlinelibrary.wiley.com/terms-and-conditions) on Wiley Online Library for rules of use; OA articles are governed by the applicable Creative Commons License

- [33] S. Martínez, L. Veth, B. Lanier, P. Dydio, ACS Catal. 2021, 11, 3891.
- [34] L.-Y. Pu, Y.-J. Zhang, W. Liu, F. Teng, Chem. Commun. 2022, 58, 13131.
- [35] N. Ototake, Y. Morimoto, A. Mokuya, H. Fukaya, Y. Shida, O. Kitagawa, *Chem. Eur. J.* **2010**, *16*, 6752.
- [36] V. Hutskalova, C. Sparr, Synthesis 2023, https://doi.org/10.1055/ a-1993-6899.
- [37] Z.-H. Chen, T.-Z. Li, N.-Y. Wang, X.-F. Ma, S.-F. Ni, Y.-C. Zhang, F. Shi, Angew. Chem. Int. Ed. 2023, 62, e202300419.
- [38] During the final stage of the preparation of this manuscript an interesting example of a Pd catalyzed atroposelective synthesis

of indole-pyrroles atropisomers has been reported: W. Yao, C.-J. Lu, L.-W. Zhan, Y. Wu, J. Feng, R.-R. Liu, *Angew. Chem. Int. Ed.* **2023**, *62*, e202218871.

[39] C. Portolani, G. Centonze, S. Luciani, A. Pellegrini, P. Righi, A. Mazzanti, A. Ciogli, A. Sorato, P. Righi, G. Bencivenni, *Angew. Chem. Int. Ed.* 2022, 61, e202209895.

Manuscript received: March 19, 2023 Accepted manuscript online: April 25, 2023 Version of record online: May 15, 2023