

Contents lists available at ScienceDirect

Ocean and Coastal Management



journal homepage: www.elsevier.com/locate/ocecoaman

How is artificial lighting affecting the catches in deep water rose shrimp trawl fishery of the Central Mediterranean Sea?

Michele L. Geraci^{a,b,*}, Francesco Colloca^c, Federico Di Maio^{a,b}, Fabio Falsone^b, Fabio Fiorentino^b, Giacomo Sardo^b, Danilo Scannella^b, Vita Gancitano^b, Sergio Vitale^b

^a Department of Biological, Geological and Environmental Sciences (BiGeA), University of Bologna, Piazza di Porta San Donato 1, 40126, Bologna, Italy

^b National Research Council - Institute of Marine Biological Resources and Biotechnologies (CNR IRBIM), Via L. Vaccara 61, 91026, Mazara del Vallo, TP, Italy

^c Stazione Zoologica Anton Dohrn, Integrative Marine Ecology Department, Villa Comunale, 80121, Naples, Italy

ARTICLE INFO

Keywords: LED lights Gear selectivity Fisheries management Undersized catch Catch comparison

ABSTRACT

The effect of artificial lights mounted on the headrope trawl net on the catch of deep water rose shrimp (*Parapenaeus longirostris*), European hake (*Merluccius merluccius*), and Atlantic horse mackerel (*Trachurus trachurus*) was tested in a survey carried out on-board a commercial trawler off the SW Sicilian coast. A total of 18 repeated nocturnal hauls, alternating without (control) and with (test) LED lights (10 green and 10 white) according to the fishers' setup, were conducted. Overall, the test net catch rates were not significantly higher than those of the control net (Kruskal-Wallis test, p > 0.05), except for *P. longirostris* (p < 0.05). Conversely, the two-tailed Kolmogorov–Smirnov test revealed statistical differences in the size structure of *P. longirostris*, *M. merluccius*, and *T. trachurus* between the test and control nets (p < 0.05). Using generalised linear mixed models, the test net was found to yield higher catches of undersized individuals of the three species and adults of *P. longirostris* than the control net. Our study results are discussed in the context of the exploitation and management of Mediterranean trawl fisheries.

1. Introduction

Evidence of the use of light for fishing purposes is very ancient and can be traced back to the book "*De historia animalium*" written by Claudius Aelianus, a Roman philosopher that lived between the second and third centuries after Christ. Traditionally, light is used to attract and aggregate commercial fisheries species, such as pelagic fish and cephalopods, near fishing boats (e.g., Arakawa et al., 1998; Parrish 1999; Kim and Wardle 2003; Arimoto et al., 2010; Okpala et al., 2017). In recent years, lights directly mounted on different types of active and passive fishing gear have been increasingly used to improve their catchability and/or reduce by-catch (e.g., Nguyen and Winger, 2019). Essentially, the main difference between underwater and surface lights is the inability of surface lights to affect different components of the marine community as surface lights cannot reach the depths of underwater lights mounted directly on the fishing gear.

The increasing use of underwater lights in recent years is linked with

the rapid development of new lighting technology. In fact, very low amounts of energy are required, and they have a longer lifespan than the previous lighting technology (Matsushita et al., 2012; ICES, 2012, 2013; Nguyen and Winger, 2019).

There is a growing scientific interest in understanding the effect of artificial light on animal catches (e.g., Bielli et al., 2020; Cuende et al., 2019; 2020; Field et al., 2019; Lomeli and Wakefield, 2020; Southworth et al., 2020; Lomeli et al., 2021; Karlsen et al., 2021). Experimental surveys carried out in oceanic waters have revealed that the effect of artificial lights on trawl catch depends on several factors, including technical (e.g., placement of lights, light intensity, light spectrum) or external (e.g., water turbidity, depth, moon phase) factors (Melli et al., 2018; O'Neill and Summerbell 2019; Cuende et al., 2019; Southworth et al., 2020). Based on evidence gathered during trawl surveys, the effect of light on fish is species-specific (e.g., Lomeli and Wakefield 2012; Grimaldo et al., 2018) and size-dependent (e.g., Lomeli et al., 2018a; Melli et al., 2018).

https://doi.org/10.1016/j.ocecoaman.2021.105970

Received 3 June 2021; Received in revised form 31 October 2021; Accepted 5 November 2021 Available online 17 November 2021 This is an open access article under the CC BY license (http://creativecommons.org/licenses/by/4.0/).

^{*} Corresponding author. Department of Biological, Geological and Environmental Sciences (BiGeA), University of Bologna, Piazza di Porta San Donato 1, 40126, Bologna, Italy.

E-mail addresses: micheleluca.geraci2@unibo.it (M.L. Geraci), francesco.colloca@szn.it (F. Colloca), federico.dimaio2@unibo.it (F. Di Maio), fabio.falsone@ irbim.cnr.it (F. Falsone), fabio.fiorentino@irbim.cnr.it (F. Fiorentino), giacomo.sardo@irbim.cnr.it (G. Sardo), danilo.scannella@irbim.cnr.it (D. Scannella), vita. gancitano@irbim.cnr.it (V. Gancitano), sergio.vitale@cnr.it (S. Vitale).

Knowledge on the reactions of crustaceans and cephalopods to artificial lights during trawling remains limited and highlights a weak or nil attractive effect (e.g., Lomeli et al., 2018b; Sbrana et al., 2018; Lomeli et al., 2020).

In the Mediterranean Sea, artificial fixed lights mounted on boats are traditionally used by purse seiners to attract anchovies and sardines during the night (Vidoris et al., 2001; Tsagarakis et al., 2012; Kraljević et al., 2014). Artificial lights are also used in hand line fishing for deep-water squids in southern Italy, where fishers use a hand-jig line (called "totanara") consisting of a crown of hooks mounted on a stainless-steel cylinder, baited in its centre, and enhanced by the addition of a small blinking light (Battaglia et al., 2010). In trawl fisheries, the use of artificial lights is recent and mostly limited to vessels exploiting deep-water crustaceans, such as *P. longirostris*. A recent study based on a scientific survey revealed no significant difference in *P. longirostris* catch rates (Sbrana et al., 2018) whereas another study based on interviews with fishermen reported higher *P. longirostris* catch rates during night hauls (Pinello et al., 2018).

In the Strait of Sicily, where the largest Mediterranean bottom trawl fleet targeting *P. longirostris* and the giant red shrimp, *Aristaeomorpha foliacea*, is found (the Mazara del Vallo harbour) (Vitale et al., 2014; Milisenda et al., 2017), artificial lights mounted on the trawl head rope are increasingly used to enhance the catch per unit effort (CPUE) of these species during night hauls (Geraci et al., in press; Pinello et al., 2018). Accordingly, in the Strait of Sicily, Geraci et al. (in press) during an unplanned and preliminary trial recorded an overall increase in gross catch, including *P. longirostris* and *M. merluccius*.

Given the importance of the crustacean trawl fishery in the Strait of Sicily (Levi et al., 1995; Fiorentino et al., 2013; Di Lorenzo et al., 2018), it is important to better understand the impact of such new technological improvements on demersal resources and fisheries ecological sustainability.

These aspects are particularly important as the use of artificial light in commercial fisheries carried out in EU Mediterranean waters is not regulated by specific measures. Therefore, it is necessary to accelerate discussions and adopt specific strategies and regulations on the use of underwater light at local, national, and international scales to avoid any possible negative effects of their use on the exploited stocks (Nguyen et al., 2019). In this study, the artificial lights used by Mazara del Vallo trawlers were tested for the first time during an *ad-hoc* trawl survey in the GSA16 (Geographical Subarea 16), South of Sicily, according to the GFCM (General Fisheries Commission for the Mediterranean) classification. The main aim of this study was to determine the effects of light on both catch composition and catch rate of the deep-water rose shrimp, *P. longirostris*, the European hake, *M. merluccius*, and Atlantic horse mackerel, *T. trachurus*. *P. longirostris* is the main target species of the fishery, while *M. merluccius* and *T. trachurus* are the main commercial bycatch and the main unwanted by-catch, *sensu* ICES (2020), respectively (Milisenda et al., 2017). The results of this study have important implications for the long-term sustainability of trawl fisheries discussed in the context of the management goals of the EU Common Fisheries Policy, CFP (reg. EC 1380/2013).

2. Material and methods

2.1. Study area and experimental setup

The study area is located off the southwestern coast of Sicily within GSA16 (Fig. 1).

In December 2018, a three-day survey was conducted by a commercial bottom trawler (20.95 m length overall and 294 kW engine power) of the Mazara del Vallo fleet. The trawler was equipped with a polyamide "volantina" trawl net, with a nominal mesh cod-end size of 40 mm square mesh. A total of 18 nightly hauls lasting 1 h each (six repeated in each of the three nights) were carried out at speeds ranging from 2.6 to 2.8 knots, alternating the trawl net with (hereinafter referred to as test) and without light (hereinafter referred to as control) (Table 1).

The choice to simultaneously use green and white LED lights is based on local ecological knowledge (fishers have declared this custom), onboard personal observations, and the monitoring activity of the landings in the context of the EU Data Collection Framework (DCF). In the same area, Geraci et al. (in press) carried out an unplanned preliminary trial using exactly the same configuration, colour of lights, and brand adopted by local fishers. In particular, the green and white LEDs were placed alternately and symmetrically along the head rope, with green and white LEDs alternating at a distance of approximately 50 cm from each other. The green and white LEDs peaked at wavelengths of 520 and

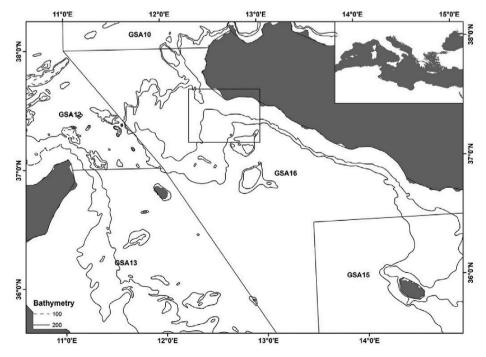


Fig. 1. The study area highlighted using a black square box (from Vitale et al., 2018a, b).



Fig. 2. LED lights mounted on the headrope of the trawl net used during the survey.

Table 1 Main characteristics of the repeated hauls carried out at night throughout the 3day experiment.

Haul	Time (start)	Time (end)	Lat. (start)	Long. (start)	Mean depth (m)
1	19:00	20:00	37.560° N	12.403° E	134
2	21:00	22:00	37.506° N	12.421° E	142
3	23:00	24:00	37.483° N	12.456° E	143
4	01:00	02:00	37.503° N	12.425° E	136
5	03:00	04:00	37.537° N	12.395° E	128
6	05:00	06:00	37.519° N	12.406° E	131

The head rope of the net was equipped with a total of 20 LED underwater lights, 10 green and 10 white (Acquasport Sud ® S.A.S. Di Garzia Giovanni & C.) (Fig. 2).

460 nm, respectively, with an intensity of 3.5 cd (data from manufacturer).

Environmental data that may affect the catch rate were collected for each haul, including sea state, sea water temperature, and moon phase. The moon phase was obtained from the tides4fishing.com website; obviously, this phase did not markedly differ during the survey. However, the third day was very cloudy, and the moon was completely covered; therefore, its effect was included in the analyses as moon presence/absence. Temperature data along the water column were recorded using a CTD probe (STAR-ODDI https://www.star-oddi.com/) mounted on a trawl (Appendix A).

On-board scientific observers were involved throughout the survey to monitor all fishing operations, collect biological samples, and collect data on fishing operations (e.g., speed, coordinates, depth). The catch of each haul was sorted on board in commercial and non-commercial fractions, according to local fishers' habits. All biological samples were transported to the National Research Council (CNR) laboratory, weighed (0.1-g accuracy), and measured (to the nearest 5 mm Total Length – TL and 1 mm Carapace Length – CL) individually, while the benthic organisms were identified, numbered, and weighed as total by species (Appendix B).

2.2. Statistical analysis

2.2.1. Catch per unit effort (CPUE)

The CPUE expressed as kg/h was used to compare the control and test nets for the following categories: (i) ALL, (ii) *P. longirostris*, (iii) *M. merluccius*, and (iv) *T. trachurus* specimens. The first category included all species pooled by haul, except for benthic organisms which

were excluded from the data analysis; this is because these organisms were assumed to be caught passively and therefore, independent of the use of artificial light. Local fishers, Pinello et al. (2018) and Geraci et al. (in press), previously reported an increase in catch rates. This background information allowed us to hypothesise that the use of artificial lights determines an increase in CPUE; therefore, a one-tailed Kruskal-Wallis H test (χ 2) was applied to test the differences between the test and control nets.

2.2.2. Size structures analyses

The size structures were expressed in terms of the number of specimens for each length class (i.e., length frequency distributions (LFDs)). The general differences in the LFDs for *P. longirostris, M. merluccius,* and *T. trachurus* between the control and test nets were assessed using a twosample Kolmogorov-Smirnov test (KS test).

As two fishing vessels could not be hired and a paired haul design could not be adopted, we assumed the same catch probability for control and test net hauls carried out at the same time of day, depth, and geographical position. The probability of retaining a fish at length in the test net related to the total catch in the control net was assessed according to the method proposed by Fryer et al. (2003). The comparison was made between nine hauls (i.e., nine in the test and nine in the control nets) and the length classes were set at 2 mm CL, 20 mm, and 10 mm TL for *P. longirostris, M. merluccius,* and *T. trachurus*. Undersized specimens were identified as fish whose length was below the minimum conservation reference size (MCRS) established by the EC Reg. 1967/2006 and Reg. 1380/2013 (20 mm CL for *P. longirostris,* 200 mm TL for *M. merluccius,* and 150 mm TL for *T. trachurus*).

The experimental average catch comparison for each length class (CC_l) is given by the following expression:

$$CC_{l} = \frac{\sum_{i=1}^{9} nt_{li}}{\sum_{i=1}^{9} nc_{li} + \sum_{i=1}^{9} nt_{li}}$$
(1)

where n_c and n_t are the number of fish caught in each length class l in the control and test nets, respectively (e.g., Sola and Maynou, 2018; Vitale et al., 2018a). A value of 0.5 for CC_l indicates that the probability in capturing a fish of length l is the same between the test and control. Instead, a value above 0.5 indicates a higher probability of catching a fish of length l in the test than the control, and *vice versa* for a value below 0.5.

The observed CC_l values of the test and control net of each selected species were modelled using generalised linear mixed models (GLMMs) with binomial distribution, where hauls were included as random effects

to remove the variance linked to the expected change in abundance/ catchability of the three species during the days and timeframes (Holst and Revill, 2009). The models were fitted with splines with different degrees of freedom. The selection of the best model was based on choosing the model with the lowest Bayesian information criterion (BIC) using the BICtab function (Brooks et al., 2020).

The initial probability model was defined as follows:

$$P_{u} = \frac{\sum_{i=1}^{9} nt_{u}}{\sum_{i=1}^{9} nc_{u} + \sum_{i=1}^{9} nt_{u}}$$
(4)

where nc_u and nt_u represent the number of specimens in each length class up to the MCRS, respectively, in the control and test nets. To provide an overall idea of the light effect on juveniles, P_u was provided

$$P[logit(test / test + ctrl)] = \alpha + f(size class) + \beta_1 moon presence / absence + \beta_2 day + \beta_3 timeframe + Uhaul + \varepsilon_1$$

where α is the model intercept, *f* is the spline function, β is the regression coefficient, *U* is the random factor, and ε is the error term in the model.

Temperature and sea state were not included in the model as they did not vary during the survey. Variables were first checked for collinearity with a scatterplot of each pair of variables and Pearson's correlation matrix plots. In addition, the homoscedasticity assumption was assessed purely based on a scatter plot of the residuals (Zuur et al., 2009). To directly quantify the relative effect of using the test *versus* control net on the length-dependent gear catch efficiency, the so-called catch ratio was estimated (e.g., Sistiaga et al., 2015; Melli et al., 2020; Lomeli et al., 2021). The ratio between the catch efficiency of the control and test trawl nets of a given length, *l*, was computed using the following expression for the experimental data:

$$CR_{l} = \frac{\sum_{i=1}^{9} nt_{li}}{\sum_{i=1}^{9} nc_{li}}$$
(2)

Simple mathematical manipulation yields the following general relationship between catch ratio and catch comparison:

$$CR_{l} = \frac{\sum_{i=1}^{9} CC_{l}}{\sum_{i=1}^{9} 1 - CC_{l}}$$
(3)

 CC_l is the predicted value of the catch comparison model (based on Eq. (1)). A value of 1.0 for CR_l indicates no difference in catch efficiency between the test and control groups. On the other hand, a value of 0.60 or 1.45 indicates that the probability of fish caught for a given length, with the test net is 40% less or 45% more than that sampled with the control net. In addition, to provide an overall idea for the effect of mounting LED lights on the trawl net, the mean CR_l was provided. A double bootstrap approach with 1000 repetitions was applied to estimate the 95% confidence limits (Efron 1982; Millar, 1993). We removed the random effect of haul from the most parsimonious model before bootstrapping as it already accounted for variation/uncertainty through resampling, among hauls (i.e., among the nine haul pairs, with replacement) and within-haul (i.e., on the size structures, with replacement) (Brooks et al., 2020).

Lastly, the probability of the test *versus* control net to catch undersized specimens (P_u) was calculated for *P. longirostris*, *M. merluccius*, and *T. trachurus*, as follows: as the mean value. All analyses were carried out with R version 3.6.3 (R Core Team, 2020) using the package, *selfisher* (Brooks, 2019).

3. Results

3.1. Catch per unit effort (CPUE)

The main descriptive statistics of *P. longirostris*, *M. merluccius*, and *T. trachurus* specimens are shown in Table 2. In terms of absolute numbers, the test net caught more *P. longirostris*, *M. merluccius*, and *T. trachurus* specimens than the control net. For *M. merluccius* and *T. trachurus*, the number and percentage of undersized specimens were higher in the test than in the control, whereas for *P. longirostris* the percentage of undersized specimens was higher in the control (Table 2).

Comparisons of CPUE between the test and control nets are shown in Fig. 3. In particular, the median CPUE was slightly higher for the test in all categories, except for *M. merluccius*. However, the Kruskal-Wallis test did not highlight significant CPUE differences between the test and control net for ALL ($\chi 2 = 1.335$, p = 0.124), *M. merluccius* ($\chi 2 = 0.276$, p = 0.300), and *T. trachurus* ($\chi 2 = 1.335$, p = 0.124), whereas for *P. longirostris*, a significant increase in the test net was found ($\chi 2 = 1.335$, p = 0.124).

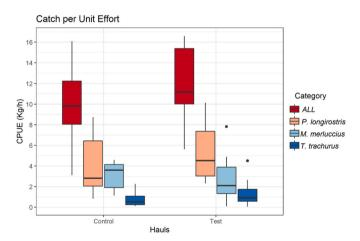


Fig. 3. Catch per Unit Effort (CPUE) expressed as kg/h for: ALL (all catch pooled by haul), Parapenaeus longirostris, Merluccius merluccius, and Trachurus trachurus

Table 2

Main descriptive statistics of Parapenaeus longirostris, Merluccius merluccius, and Trachurus trachurus caught during the survey.

Net	Species	Total number	Range (mm)	Mean (mm) \pm sd	Nr. Undersized	%Undersized
TEST	P. longirostris	10519	9–33	19 ± 3	6975	66
	M. merluccius	320	75–595	178 ± 84	219	68
	T. trachurus	572	75–245	135 ± 20	463	81
CONTROL	P. longirostris	7253	8-31	18 ± 3	5475	75
	M. merluccius	243	60–595	196 ± 89	137	56
	T. trachurus	243	90–235	144 ± 31	159	65

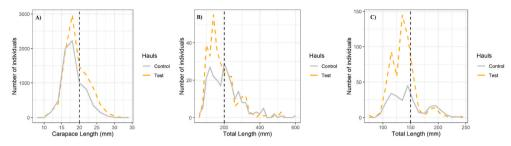


Fig. 4. Absolute length frequency distribution of A) Parapenaeus longirostris, B) Merluccius merluccius, and C) Trachurus trachurus. Black dashed lines indicate the minimum conservation reference size (MCRS).

2.823, p = 0.043).

3.2. Size structure analyses

Overall, LFDs expressed as absolute frequency for *P. longirostris*, *M. merluccius*, and *T. trachurus* revealed that the main component of the catch was composed of undersized specimens according to Reg. EU 1967/2006 in both test and control net configurations (Fig. 4). In particular, the modal class lengths for *P. longirostris* were 18 mm CL for both the test and control nets, whereas those for *M. merluccius* were 140 mm and 200 mm TL, respectively. The modal class length for *T. trachurus* was 135 mm TL in the test and 145 mm TL in the control net (Fig. 4). The KS test highlighted significant differences in the shape of the LFDs for the three species, namely *P. longirostris* (D = 0.114, p < 2.2⁻¹⁶), *M. merluccius* (D = 0.156, p = 0.002), and *T. trachurus* (D = 0.167, p < 0.0001).

The final GLMMs by species are presented in Table 3.

Table 3

Selected GLMM models with parameters and fit for the catch comparison curves (test vs control net) of *Parapenaeus longirostris, Merluccius merluccius,* and *Trachurus trachurus*. In bold, significant terms.

Stock	Model				
P. longirostris	~ $f(\text{size class, df} = 3)*\text{moon presence}/$ absence + $U(\text{Haul})$	Estimate	Std. Error	z value	p-value
	(Intercept)	-0.116	0.442	-0.263	0.793
	f(size class, df = 3)	-1.700	0.814	-2.089	0.037
	f(size class, df = 3)	2.297	0.361	6.357	2.06^{-10}
	f(size class, df = 3)3	0.927	0.766	1.211	0.226
	moon presence/ absence	-0.192	0.612	-0.311	0.756
	<i>f</i> (size class, df = 3) 1:moonpresence	4.210	1.214	3.468	5.2^{-04}
	<i>f</i> (size class, df = 3) 2:moonpresence	-2.624	0.599	-4.378	1.20^{-05}
	f(size class, df = 3) 3:moonpresence	1.042	1.227	0.850	0.396
M. merluccius	\sim f(size class, df = 5) + U(Haul)	Estimate	Std. Error	z value	p-value
	(Intercept)	-0.710	0.474	-1.496	0.134
	f(size class, df = 5)	2.569	0.783	3.281	0.001
	f(size class, df = 5)2	-0.659	0.517	-1.276	0.202
	f(size class, df = 5)3	1.350	0.831	1.625	0.104
	f(size class, df = 5)4	0.480	0.678	0.708	0.479
	f(size class, df = 5)5	0.796	0.648	1.227	0.220
T. trachurus	\sim f(size class, df =	Estimate	Std.	z value	p-value
	3) + <i>U</i> (Haul)		Error		
	(Intercept)	0.410	0.643	0.638	0.524
	f(size class, df = 3)	2.541	1.244	2.043	0.041
	1				05
	<i>f</i> (size class, df = 3) 2	-3.104	0.765	-4.059	4.93 ⁻⁰⁵
	f(size class, df = 3)3	-0.236	0.796	-0.296	0.767

Among the selected predictive variables, only the size class significantly affected the catch rates of all species, whereas the moon light affected significantly per size class only the *P. longirostris* ones.

The CC_l and CR_l values for *P. longirostris* were lower than the no-level effect up to 14 mm CL (CC_l = 0.48, CR_l = 0.92). Thereafter, the trend increased constantly up to 32 mm CL (CC_l = 0.76, CR_l = 3.21) and slightly decreased up to 34 mm CL (CC_l = 0.75, CR_l = 3.11), showing that the test had a higher catch probability than the control (Fig. 5A and B).

The mean CR_l across all size classes highlighted as the catch by test net was approximately 86% more than that of the control (Fig. 6).

The CC_l and CR_l values for *M. merluccius* showed a higher efficiency of the test net in catching specimens from 100 to 200 mm TL (CC_l = 0.61; CR_l = 1.56; CC_l = 0.56; CR_l = 1.26). In contrast, for specimens between 220 mm and 380 mm TL (CC_l = 0.49, CR_l = 0.97; CC_l = 0.48, CR_l = 0.94), a slight decrease in the efficiency of the test was estimated. For the largest specimens, the CC_l and CR_l remained slightly above or equal to the level of no effect. For example, at 600 mm TL, CC_l = 0.52 and CR_l = 1.10 (Fig. 5 C, D). The mean CR_l across all size classes highlighted as the test catch was more or less equal to the control (8% more) (Fig. 6). The CC_l and CR_l of *T. trachurus* indicated a greater efficiency of the test up to 175 mm TL (CC_l = 0.52; CR_l = 1.07), except for 75 mm TL (CC_l = 0.36; CR_l = 0.57). Conversely, for larger specimens, from 185 (CC_l = 0.45; CR_l = 0.82) to 235 mm TL (CC_l = 0.41 and CR_l = 0.70), the test was less efficient (Fig. 5 E, F). The mean CR_l across all size classes was more for the test catch than the control (50%) (Fig. 6).

The mean probability to catch undersized specimens ($P_u \pm$ sd) was higher for all species in the test than the control net, despite the similarity of P_u for *P. longirostris* between both configurations (i.e.: *P. longirostris*: 0.56 \pm 0.20; *M. merluccius*: 0.62 \pm 0.20; *T. trachurus*: 0.74 \pm 0.15).

4. Discussion

The results of the present study indicate that bottom trawl nets equipped with 20 (10 green and 10 white) LED lights increase the overall catch rates during the night, even if they only significantly affected *P. longirostris*. In particular, catches of this species increased across almost all size classes. Importantly, the efficiency of the artificial illumination increased for *P. longirostris* specimens ranging from 20 to 32 mm CL, which is above the MCRS according to Reg. EC 1967/2006. This finding could be reflected in a higher profit for fishers owing to the larger size of the *P. longirostris* specimens caught using light. Conversely, for *M. merluccius* and *T. trachurus*, the test net caught more undersized species than the control, which might undermine the goal of the CFP to minimise unwanted catch (Reg. EC 1380/2013).

Although light is increasingly used in many Mediterranean fisheries, their impact on catch is still poorly understood, and the results of the few studies carried out are controversial (see Table 4).

Previously, in the Strait of Sicily, an unplanned and preliminary trial suggested a general attractive effect of artificial lights. In fact, a significant increase was recorded for the catch rates in weight during night in

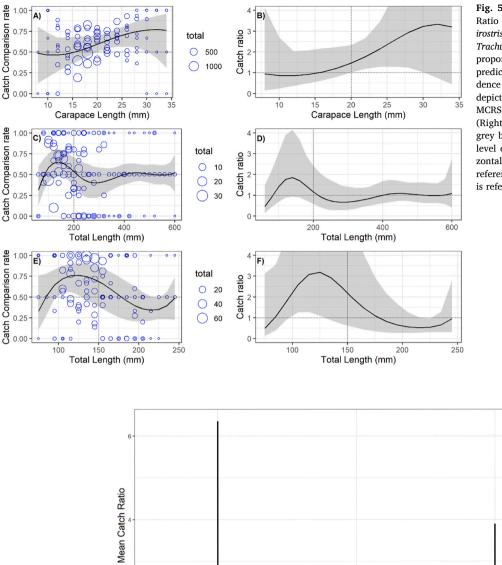


Fig. 5. Catch comparison curves (left) and Catch Ratio curves (right) for (A, B) *Parapenaeus long-irostris*, (C, D) *Merluccius merluccius*, and (E, F) *Trachurus trachurus*. (Left) blue circles are observed proportions, black dashed lines represent the model prediction, the grey band indicates the 95% confidence limit. The level of no effect (CCl = 0.5) is depicted by horizontal black dashed lines while the MCRS is indicated by black vertical dashed lines. (Right) solid black lines represent mean CR_l the grey band indicates the 95% confidence limit. The level of no effect (CR_l = 1.0) is depicted by horizontal black dashed lines. (For interpretation of the references to colour in this figure legend, the reader is referred to the Web version of this article.)

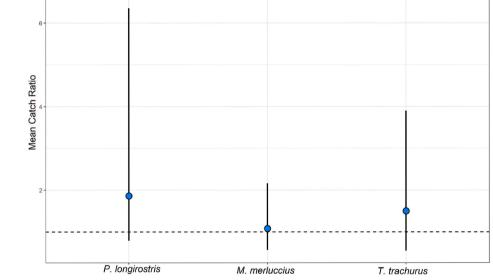


Fig. 6. Mean Catch Ratio for *Parapenaeus longirostris, Merluccius merluccius*, and *Trachurus trachurus* between test and control nets is depicted by blue dots; bars indicate the 95% confidence limit. The level of no effect (mean CRI = 1.0) is depicted by the horizontal black dashed lines. (For interpretation of the references to colour in this figure legend, the reader is referred to the Web version of this article.)

hauls with light for *P. longirostris, M. merluccius*, and gross catch (Geraci et al., in press). Conversely, in the northern Tyrrhenian Sea, the use of light did not affect the catch rates in weight of *P. longirostris*, but caused a decrease in *M. merluccius* specimens below the MCRS (Sbrana et al., 2018). On the other hand, Sardo et al. (2020) recently found that *T. trachurus* juveniles were repelled by white light in a laboratory study. In oceanic water, artificial lights have been evaluated as a potential tool to reduce the unwanted bycatch of fish in several fisheries, such as bottom trawls targeting shrimp and *Nephrops norvegicus* (Hannah et al., 2015; Larsen et al., 2017, 2018; Melli et al., 2018; Lomeli et al., 2018a, b, 2020; Karlsen et al., 2021); midwater trawl for Pacific hake (*Merluccius productus*) (Lomeli & Wakefield, 2012, 2014, 2019, 2020); mixed

bottom trawl fishery (Cuende et al., 2019; 2020; Lomeli et al., 2021); and trawl fishery for Queen scallops (*Aequipecten opercularis*) (Southworth et al., 2020). These studies have revealed that the effects of artificial light on catch are highly variable, as they are dependent on many factors. Larsen et al. (2018), who worked with a rigid Nordmøre grid mounted on a shrimp trawl net targeting *Pandalus jordani*, noted that the addition of green LEDs around the escape exit was ineffective at reducing juvenile fish bycatch. Previously, in Pacific waters, Hannah et al. (2015) demonstrated that the CPUE of *P. jordani* did not change using blue-green lights in different portions of the trawl net; however, the bycatch amount was variable and dependent on the proper placement/location of lights within the fishing gear. Specifically, adding

	Trawl type	Species	Target/ by-catch	Light type	Colour/wavelength	Power/Flux/ intensity	Number of lights	Placement	Effect on size	Catch rates	Author
Bay of Biscay/ Madeira	Midwater	Cephalopods Fish	ы	Electric (filament)	NA	70 W	1/2	Top bar	NA NA NA	+ + .	Clarke and Pascoe, 1985
Plymouth	Bottom	Trachurus trachurus Trachurus trachurus Merlangius merlangus Trisopterus minutus Eutrigla gurnardus Mirromesitins	ы	Electric (filament)	AN	70 W	7	3 m from each other from the headline centre	AN AN AN AN AN AN AN	. +	Clarke et al., 1986
		potassou Merluccius merluccius Limanda							N N N		
Bay of Biscay	Midwater	Other 13 fish Deep-Sea fish (12 species) Gonostoma elongatum Deep-Sea fish (20	ы	Electric (filament)	AN	70 W	1/2	Top bar	AN N X		Swinney et al., 1986
Bering Sea	Bottom	spectes) Theragra chalcogramma Atheresthes stomics Pleuronectes asper Lepidopsetta bilineatra Gadus macrocephalus Hipoglossoides elassodon	ш	Electric (quartz halogen)	ΨN	50 W	-	Footrope 3 m starboard of centre	z zzz z z		Weinberg and Munro, 1999
Rockal Trough	Bottom	Alocephalus bairdii Centroscymrus ceelolepis Centroscymrus crepidater crepidater Coelorinchus labiatus Coryphaenoides rupestris Halorgyreus johnsonni Notacanthus bonapartei Xenodernichthys copei	ш	Electric (filament)	₹ _N	20 M	۵	3 m from each other from the headline centre	× × × × × × × × × ×	++++,+++	Gordon et al., 2002
Gulf of Mexico**	Bottom	Shrimp Shrimp Lutjanus campechanus Other fish	F B E	Light sticks	NA	NA	œ	35 cm downstream of a BRD	a x x z		Parsons et al., 2012
U.S. Pacific coast**	* Midwater	Merluccius Merluccius productus Oncorhynchus tshawytscha	ati m	LED	White	2600 lm + 850 lm (from camera)	N	Top panel of an escape window (BRD)	NA		Lomeli & Wakefield (2012)

Area	Trawl type	Species	Target/ by-catch	Light type	Colour/wavelength	Power/Flux/ intensity	Number of lights	Placement	Effect on size	Catch rates	Author
U.S. Pacific coast**	Midwater	Sebastes entomelas Merluccius productus Oncorhynchus rehavvrscha	в Н в	LED	White	2600 lm + 850 lm (from camera)	7	Top panel of an escape window (BRD)	NA		Lomeli & Wakefield (2014)
Newport, Oregon**	Bottom	Pandalus jordani Thaleichthys	в Н в	LED	Green (540 nm); Blue (460 nm)	≥0.5-2.0 lx	1 [#] ,3 [#] , 4 [#] , 10 ^{##}	Near a sorting grids [#] , centre of the footrope (1.2 m each other) ^{##}	NA [#] N	+//- +//-* * * * *	Hannah et al. (2015)
Barents Sea**	Bottom	pacificus Lyopsetta exilis Sebastes spp Pandalus borealis Sebastes spp. Melanogrammus oreelefinus	百日日下日日	LED	Green (540 nm)	≥0.5-2.0 lx	വ	Around the escape exit of a sorting grids	NA * NA * NA * V V Y	**** *** ***	Larsen et al. (2017)
Finnmark, Barents 6.04***	Bottom	Gadus morhua Hippoglossoides platessoides Melanogrammus	H BB	LED	Green (540 nm)	≥0.5-2.0 lx	œ	In the centre of a square mesh	К И	+ + +	Grimaldo et al.
barents Sea**	Bottom	uesteryouus Gadus morhua Pandalus borealis Hippoglossoides platessoides Gadus morhua	нна а	LED	Green (540 nm)	≥0.5-2.0 lx	4	paret by means notes	×zz z		Larsen et al. (2018)
Newport, Oregon***	Bottom	Melanogrammus aeglefinus Sebastes spp Hippolossus stenolepis Parophrys vetulus Gyptiocephalus zachirus Atheresthes stomias	8 86 66 6	TED	Green (540 nm)	≥0.5-2.0 lx	8	Headrope (clusters of three \sim 1.3 m apart starting from the headrope centre)	z zz zz z	· · · · · · · ·	Lomeli et al. (2018a)
U.S. Pacific coast**	Bottom	Microstomus pacificus Eopastes jordani Sebastes crameri Sebastes pinniger Other rockfishes Anoplopoma fimbria Ophiodon elongatus Pandalus jordani Pandalus jordani Pandeichttys Pacificus Allosmerus	下 不肖肖肖肖肖书 1 月	TED	Green (519 nm)	≥0.5-2.0 lx	5 [#] , 10 [#] , 20 ^{###}	Footrope $(5^{\#}, 10^{\#} \text{ lights 1.2 m})$ apart from the centre; $20^{\#\#\#}$ lights 0.6 m apart from the centre)	Y N N N N N Y $\chi^{\#}_{\#^{\#}_{\#}},$ Y $\chi^{\#}_{\#^{\#}_{\#}},$ Y $\chi^{\#}_{\#^{\#}_{\#}},$	$\begin{array}{c} + + + + + + \\ + + + + + + + \\ + + + + $	Lomeli et al. (2018b)
		elongatus	а						¥##	_## _### (cont	(continued on next page)

Ocean and Coastal Management 215 (2021) 105970

Area	Trawl type	Species	Target/ by-catch	Light type	Colour/wavelength	Power/Flux/ intensity	Number of lights	Placement	Effect on size	Catch rates	Author
		Merluccius productus							$Y^{\#}_{Y^{\#\#}}, Y^{\#\#}_{Y^{\#\#\#}}$, *, *, *, *, *, *, *, *, *, *, *, *, *,	
		Rockfish	В						$Y^{\#}, Y^{\#\#}, Y^{\#\#},$		
		Citharichthys sordidus	В						${}^{\mu}_{Y^{\#\#}}, {}^{\mu}_{Y^{\#\#}},$	-+ + + + + + + + + + + + + + + + + + +	
		Glyptocephalus zachirus	В						$Y^{\#}_{Y^{\#\#}}, Y^{\#\#}_{Y^{\#\#\#}},$	*** ***	
		Lyopsetta exilis	В						$Y^{\#}_{Y^{\#\#}}, Y^{\#\#}_{Y^{\#\#\#}},$	* * * * * *	
Skagerrak, Denmark**	Bottom (horizontally separated)	Nephrops norvegicus Gadus morhua Melanogrammus	ВВЧ	LED	Green (540 nm)	≥0.5-2.0 lx	10	Before lower netting panel [#] , before upper netting panel ^{##}	Υ [#] , Υ ^{##} Υ [#] , N ^{##} N [#] , Υ ^{##}	*+ NA NA	Melli et al. (2018)
		aeglefinus Merlangius merlangus Pleuronectes	вв						N [#] , Y ^{# #} Y [#] , N ^{# #}	NA NA	
Tyrrhenian Sea, Italy****	Bottom	platessa Microstomus kitt Parapenaeus longirostris Merluccius	at t	LED	NA	NA	NA	Headrope	N [#] , Y ^{##} NA Y	NA +/- NA	Sbrana et al. (2018)
Bay of Biscay***	Bottom	Mertuccius Mertuccius Trachurus trachurus Micromesistius	F BF	LED	Blue	NA	10	Close to a square mesh panel just before the codend	X N X		Cuende et al., 2019
Oregon, N Pacific**	Midwater	poutassou Oncorhynchus tshawytscha Other rockfishes	B B	LED	Blue (464 nm)+ white light from video camera	≥0.5-2.0 lx + 700 lm	28 (in cluster of two) [#] 24 (in cluster of	About 61 cm apart over the distance of two escape windows	NA#, N## NA##	**- **- -/+	Lomeli & Wakefield (2019)
Orkney Islands, Scotland****	Bottom (horizontally separated)	Limanda limanda Melanogrammus aeglefinus Merlangus Pleuronectes platessa Eutrigla gurnardus Chelidonichthys cuculus Microstomus kitt		LED (fibre optic cable)	Green (530 nm)	ΥN Ν	two)"" 1 (30 m long but doubled up on itself)	Footrope#, leading edge of the separator panel##	Y# and N N N N N N N N N V X V X	+ , , , , , , , , , , , , , , , , , , ,	0'Neill & Summerbell (2019)
Bay of Biscay**	Bottom	Mertuccius mertuccius Micromesistius poutassou		LED	White	NA	10	Upper part of the extension piece, over a square mesh panel# Lower part of the extension piece, in front a square mesh panel##	## N#, N [#] # N#, N [#] #	++/-+	Cuende et al., 2020

M.L. Geraci et al.

Area	Trawl type	Species	Target/ by-catch	Light type	Colour/wavelength	Power/Flux/ intensity	Number of lights	Placement	Effect on size	Catch rates	Author
Oregon, N Pacific**	Midwater	Merluccius productus	Т	LED	Blue (464 nm)	\geq 0.5–2.0 lx	16 [#] , 32 [#]	Along the escape area of a BRD 1.25 m apart each other	Ν	-	Lomeli et al. (2020)
		Oncorhynchus tshawytscha	В						Ν	-	()
Oregon, N Pacific**	Bottom	Pandalus jordani	Т	LED	Green (519 nm)	≥0.5–2.0 lx	5	Headrope centre, about 1 m apart	N	+/-	Lomeli et al.
oregon, iv i actite	Dottom	Thaleichthys	В		Green (319 mil)	≥0.5-2.0 IX	5	each other	Y	-	(2020)
		pacificus	D						Y		
		Sebastes flavidus	B							-	
		Sebastes saxicola	В						Y	+	
		Other rockfishes	В						Y	+	
		Atheresthes stomias	В						Ν	+	
		Lyopsetta exilis	В						Y	+	
		Other flatfishes	В						Y	+	
rish Sea**	Bottom	Aequipecten opercularis	Т	LED	White	33 cd	6	Over a square mesh panel inserted 1.8 m aft of the centre of	NA	+/-	Southworth et al. (2020)
		Merlangius merlangus	В					the headrope	Ν	-	
		Melanogrammus aeglefinus	В						Ν	-	
		Gadus morhua	В						NA	+/-	
		flatfish	B						N		
Skagerrak,	Bottom	Nephrops norvegicus	Б	Luminous net	Green (520 nm)	NA	A v-shape	Just before the codend	N	- NA	Karlsen et al.
Denmark******	(horizontally	Gadus morhua	B	Lummous net	Green (320 min)	INA		Just before the codelid	Y	NA	(2021)
Denmark	(norizontally separated)	Melanogrammus	В				ascending stripe of net		Y Y	NA NA	(2021)
		aeglefinus Merlangius									
		merlangus									
		flatfishes	В						Y	NA	
			В						Ν	NA	
Oregon, N Pacific**	Bottom	Hippoglossus	В	LED	Green (519 nm)	18 (attached in	≥0.5–2.0 lx	Upper bridles and wing tips	Y	-	Lomeli et al.
		stenolepis Microstomus	Т			clusters of three)			Y		(2021)
		pacificus	1			unee)			I	-	
		Eopsetta jordani	Т						Y		
Strait of Sicily			T						Y	-	
Strait of Sicily,		Anoplopoma fimbria								-	
	D	Ophiodon elongatus	Т	100	G (500)	00 (10	0 5 1	W 1 FO 1 1	N	-	
Italy****	Bottom	Parapenaeus longirostris	Т	LED	Green (520 nm), white (460 nm)	20 (10 green + ten white)	3.5 cd	Headrope, 50 cm apart each other	Y	+	Geraci et al., in press
		Merluccius merluccius	В						Ν	+	
		All groundfishes combined	В						NA	+	
Strait of Sicily,	Bottom	Parapenaeus	Т	LED	Green (520 nm),	20 (10 green +	3.5 cd	Headrope, 50 cm apart each other	Y	+	Present study
Italy****		longirostris	D		white (460 nm)	ten white)			37	. /	
		Merluccius	В						Y	+/-	
		merluccius									
		m 1 . 1	D								
		Trachurus trachurus All groundfishes	B B						Y NA	+/- +/-	

E: explorative; **T**: target; **B**: bycatch; **NA**: not available; +: increase, -: decrease, +/-: unaffected; **Y**: Yes, **N**: No; **Lampanyctus crocodilus, Sagamichthys schnakenbecki*; **the aim of the study was to reduce the catch of the bycatch species (intended as undersized individuals); ***the aim of the study was to reduce the catch of undersized target and bycatch species; ****the aim of the study was to assess the effect of lights (increase/decrease of catch rates) on both target and bycatch species (intended as accessory commercial catch) and discard (i.e. undersized individuals); ****** the aim of the study was to alter the height at which fish enter a trawl gear and reduce bycatch species (intended as undersized individuals); ****** the aim of the study was to increase the fish capture in the upper compartment; #: configuration of light.

artificial light around a sorting grid caused an increase in bycatch, which was reduced when lights were mounted on the fishing line (Hannah et al., 2015). Lomeli et al. (2018b) compared the CPUE obtained with a trawl net equipped with different configurations of 5, 10, and 20 LED lamps with those of an unilluminated trawl net; however, these researchers did not find any differences in P. jordani catch rates. On the contrary, they found a significant reduction in the bycatch for most of the species, except for *M. productus* using a ten LED-configuration. In Basque mixed bottom trawl fisheries, Cuende et al. (2019) tested a square mesh panel (SMP) together with different types of stimulators (i. e., ropes, floats, blue LED lights), and reported that blue LED light did not enhance the escape probability of M. merluccius and T. trachurus. More recently, no significant improvement in the release efficiency for either M. merluccius or Micromesisitius poutassou was confirmed in the same area by testing white LED lights with an SMP (Cuende et al., 2020). The bulk of global discards from fisheries is derived from trawling (Perez-Roda et al., 2019) and the recent implementation of the EC Reg. 1241/2019 aims to minimise the impact of fishing on marine ecosystems. The application of artificial light in trawl fisheries to reduce unwanted by-catch could be very fruitful, but needs to be further assessed. For this purpose, a shared protocol or "paper guidelines", summarising all information from scientific surveys, personal experience, and other disciplines (e.g., physics, physiology, ethology), could be very useful for both fishery biologists and fishers.

Our results confirmed the general positive effects of artificial lights on P. longirostris catch rates during the night reported by local fishers, who are increasingly using green and white (simultaneously) artificial lights on the headrope of trawl nets. Moreover, the use of 20 LED lights mounted symmetrically to the centre of the head rope in the crustacean trawl net might have an important effect on the size selectivity of the trawl, particularly for legal-sized P. longirostris and undersized individuals of M. merluccius and T. trachurus. As the estimated annual costs of approximately 500 € are associated with the use/maintenance of light (Pinello et al., 2018) as well as the work for managing these lights on board, it is reasonable to suppose that the cost-benefit ratio should be positive. Traditionally, crustacean trawl fisheries are mainly carried out during the day owing to the higher catchability of the gear than the night. Indeed, during the daytime, P. longirostris stays on or relatively close to the bottom to avoid predators (Aguzzi et al., 2009); however, at night, they migrate from the seafloor to prey on water columns (Rodríguez-Climent et al., 2016). In the last few years, the use of artificial lights has enabled shrimp fishing activity during the night, abandoning the traditional alternation between deep-water trawling during the day, targeted to shrimp, and shallow water trawling during the night, targeted to fish and cephalopods. Owing to such recent widespread use of artificial light in deep-water crustacean fisheries, a further evaluation of its impact on the catch is needed to avoid the fact that an increase in CPUE can lead to a depletion of the exploited stocks. Fishing fleets using artificial lights should be carefully considered because of their expected effect in improving the catchability of target and non-target species. In the well-known situation of high overexploitation of stocks in the Mediterranean (e.g., Colloca et al., 2017), including P. longirostris and M. merluccius in the Strait of Sicily (G.F.C.M, 2019), lights and other technological tools may be increasingly used by fishing vessels to "buffer" the reduction in catch rate of traditional fishing gear. An expected consequence of the use of light in trawling could be an increase in fishing mortality that eliminates the reduction of the fishing effort implemented by the European CFP and contributing to a deterioration of the stocks status. Although more quantitative data should be gathered to generalise the results obtained, this study shows clear trade-offs between gains due to higher CPUE of commercial P. longirostris specimens and risks linked to higher unwanted by-catch of juveniles below the MCRS of *M. merluccius* and *T. trachurus*.

5. Conclusions

The present study indicates that the use of underwater lights in Mediterranean trawl fisheries should be carefully regulated through ad hoc measures that are currently lacking. The meta-synthesis of the effect of artificial lights during trawling highlights that, similar to the next years, scientists will face a new challenge in enhancing knowledge on the impact of artificial lighting on marine ecosystems during fishing activities, which are only now beginning to be examined in detail, at least in the Mediterranean. In the absence of sound scientific understanding, precautionary management measures should be taken to minimise the potential impacts of artificial light on some already overexploited stocks, where possible. Thus, more studies are needed to explore trade-offs in mixed trawl fisheries using different experimental artificial light settings (number location, intensity, and wavelengths) on different fishing grounds and species assemblages. Lastly, the different behaviour of species when approaching the gear should be considered. The aim would be to establish rules for the use of underwater lights in trawl fisheries, and to identify more suitable settings to improve fishery selectivity, thereby avoiding unwanted increases in both fishing mortality and unwanted by-catch. The construction of a solid baseline of knowledge on the impacts of artificial lighting in fishing practices will enable the potential design of realistic and effective management strategies that can benefit both marine ecology and society.

Funding

The survey was conducted in the framework of the National Research Programmes funded by the Italian Ministry of University and Research Flagship Project RITMARE project (SP2_WP5_AZ1_UO02).

Data availability statement

The dataset analysed during the current study is available from the corresponding author upon reasonable request.

Declaration of competing interest

The authors declare that they have no known competing financial interests or personal relationships that could have appeared to influence the work reported in this paper.

National Research Council reports financial support was provided by Italian Ministry of University and Research flagship project RITMARE project (SP2_WP5_AZ1_UO02).

Acknowledgements

The authors thank Martina Castelli and Editage (www.editage.com) for English editing and anonymous reviewers that helped to significantly improve the quality of the manuscript. In addition, we would like to thanks Giuseppe Scannella for drawing the graphical abstract. The research leading to these results has been conceived under the International PhD Program "Innovative Technologies and Sustainable Use of Mediterranean Sea Fishery and Biological Resources (www.FishMe d-PhD.org)." This study represents partial fulfilment of the requirements for the Ph.D. thesis of Michele Luca Geraci.

Appendix A. Supplementary data

Supplementary data to this article can be found online at https://doi.org/10.1016/j.ocecoaman.2021.105970.

M.L. Geraci et al.

References

- Aguzzi, J., Costa, C., Antonucci, F., Company, J.B., Menesatti, P., Sarda, F., 2009. Influence of diel behaviour in the morphology of decapod natantia. Biol. J. Linn. Soc. 96 (3), 517–532. https://doi.org/10.1111/j.1095-8312.2008.01162.x.
- Arakawa, H., Choi, S., Arimoto, T., Nakamura, Y., 1998. Relationship between underwater irradiance and distribution of Japanese Common squid under fishing lights of a squid jigging boat. Fish. Sci. 64 (4), 553–557. https://doi.org/10.2331/ fishsci.64.553.
- Arimoto, T., Glass, C.W., Zhang, X., 2010. Fish vision and its role in fish capture. In: Pingguo, H. (Ed.), Behavior of Marine Fishes: Capture Processes and Conservation Challenges. Blackwell Publishing, Ames, Iowa, USA, pp. 25–44.
- Battaglia, P., Romeo, T., Consoli, P., Scotti, G., Andaloro, F., 2010. Characterization of the artisanal fishery and its socio-economic aspects in the central Mediterranean Sea (Aeolian Islands, Italy). Fish. Res. 102, 87–97. https://doi.org/10.1016/j. fishres.2009.10.013.
- Bielli, A., Shigueto, J.A., Doherty, P.D., Godley, B.J., Ortiz, C., Pasara, A., Wang, J.H., Mangel, J.C., 2020. An illuminating idea to reduce bycatch in the Peruvian smallscale gillnet fishery. Biol. Conserv. 241, 108277 https://doi.org/10.1016/j. biocon.2019.108277.
- Brooks, M.E., 2019. Selfisher: Selectivity of Fisheries Gear, Modeled Using Template Model Builder. R Package Version 1.0.0. https://github.com/mebrooks/selfisher.
- Brooks, M.E., Melli, V., Savina, E., Santos, J., Millar, R., O'Neill, F.G., Veiga-Malta, T., Krag, L.A., Feekings, J.P., 2020. Introducing Selfisher: Open Source Software for Statistical Analyses of Fishing Gear Selectivity. bioRxiv.
- Colloca, F., Scarcella, G., Libralato, S., 2017. Recent trends and impacts of fisheries exploitation on Mediterranean stocks and ecosystems. Front. Mar. Sci. 4, 244. https://doi.org/10.3389/fmars.2017.00244.
- Cuende, E., Arregi, L., Herrmann, B., Sistiaga, M., Onandia, I., 2020a. Stimulating release of undersized fish through a square mesh panel in the Basque otter trawl fishery. Fish. Res. 224, 105431 https://doi.org/10.1016/j.fishres.2019.105431.
- Cuende, E., Arregi, L., Herrmann, B., Sistiaga, M., Basterretxea, M., 2020b. Release efficiency and selectivity of four different square mesh panel configurations in the Basque mixed bottom trawl fishery. Sci. Mar. 84 (1), 39. https://doi.org/10.3989/ scimar.04975.17a.
- Di Lorenzo, M., Sinerchia, M., Colloca, F., 2018. the north sector of the Strait of Sicily: a priority area for conservation in the Mediterranean Sea. Hydrobiologia 821, 235–253. https://doi.org/10.1007/s10750-017-3389-7.
- Efron, B., 1982. The Jackknife, the Bootstrap and Other Resampling Plans. In: Society for Industrial and Applied Mathematics, CBMSNSF Regional Conference Series in Applied Mathematics Monograph, vol. 38, p. 85. Philadelphia.
- Field, R., Crawford, R., Enever, R., Linkowski, T., Martin, G., Morkūnas, J., Morkūnė, R., Rouxel, Y., Oppel, S., 2019. High contrast panels and lights do not reduce bird bycatch in Baltic Sea gillnet fisheries. Glob. Ecol. Conserv. 18, e00602 https://doi. org/10.1016/j.gecco.2019.e00602.
- Fiorentino, F., Patti, B., Colloca, F., Bonanno, A., Basilone, G., Gancitano, V., Garofalo, G., Goncharov, S., Gristina, M., Sinacori, G., Mazzola, S., 2013. A comparison between acoustic and bottom trawl estimates to reconstruct the biomass trends of sardine and anchovy in the Strait of Sicily (Central Mediterranean). Fish. Res. 147, 290–295. https://doi.org/10.1016/j. fishres.2013.06.001.
- Fryer, R.J., Zuur, A.F., Graham, N., 2003. Using mixed models to combine smooth size selection and catch-comparison curves over hauls. Can. J. Fish. Aquat. Sci. 60, 448–459. https://doi.org/10.1139/f03-029.
- Geraci, M.L., Scannella, D., Falsone, F., Sardo, G., Gancitano, V., Colloca, F., Fiorentino, F., Vitale, S., April 2021. An unplanned trial with artificial light revealed a yield increase in crustacean trawl fisheries. In: Symposium on the Light Session and the Topic Group Lights: ICES-FAO Working Group on Fishing Technology and Fish Behaviour, Bergen (Norway), pp. 19–23 (in press).
- G.F.C.M, 2019. Working Group on Stock Assessment of Demersal Species (WGSAD). FAO headquarters, Rome, Italy, 9–14 December 2019.
- Grimaldo, E., Sistiaga, M., Herrmann, B., Larsen, R.B., Brinkhof, J., Tatone, I., 2018. Improving release efficiency of cod (*Gadus morhua*) and haddock (*Melanogrammus aeglefinus*) in the Barents Sea demersal trawl fishery by stimulating escape behaviour. Can. J. Fish. Aquat. Sci. 75 (3), 402–416. https://doi.org/10.1139/cjfas-2017-0002.
- Hannah, R.W., Lomeli, M.J.M., Jones, S.A., 2015. Tests of artificial light for bycatch reduction in an ocean shrimp (*Pandalus jordani*) trawl: strong but opposite effects at the footrope and near the bycatch reduction device. Fish. Res. 170, 60–67. https:// doi.org/10.1016/j.fishres.2015.05.010.
- Holst, R., Revill, A.S., 2009. A simple statistical method for catch comparison studies. Fish. Res. 95, 254–259. https://doi.org/10.1016/j.fishres.2008.09.027.
- ICES, 2012. Topic group on the use of artificial light in fishing. In: The Report of the ICES-FAO Working Group on Fishing Technology and Fish Behaviour (WGFTFB), 23-27 April 2012, Lorient, France. ICES CM 2012/SSGESST, p. 206, 07.
- ICES, 2013. Topic group on the use of artificial light in fishing. In: The Report of the ICES-FAO Working Group on Fish Technology and Fish Behaviour (WGFTFB), 6-10 May 2013, Bangkok, Thailand, vol. 11. ICES CM 2013/SSGESST, p. 116.
- ICES, 2020. ICES workshop on innovative fishing gear (WKING). ICES Sci. Rep. 2, 96. https://doi.org/10.17895/ices.pub.7528.
- Karlsen, J.D., Melli, V., Krag, L.A., 2021. Exploring new netting material for fishing: the low light level of a luminous netting negatively influences species separation in trawls. ICES (Int. Counc. Explor. Sea) J. Mar. Sci. 1–12. https://doi.org/10.1093/ icesjms/fsab160, 0.

- Kim, Y.H., Wardle, C.S., 2003. Optomotor response and erratic response: quantitative analysis of fish reaction to towed fishing gears. Fish. Res. 60 (2–3), 455–470. https:// doi.org/10.1016/s0165-7836(02)00114-5.
- Kraljević, V., Čikeš Keč, V., Zorica, B., 2014. Analysis of purse-seine catches in the Adriatic sea. Croatian J. Fish. 72, 142–149. https://doi.org/10.14798/72.4.764.
- Larsen, R.B., Herrmann, B., Sistiaga, M., Brinkhof, J., Tatone, I., Langård, L., 2017. Performance of the Nordmøre grid in shrimp trawling and potential effects of guiding funnel length and light stimulation. Mar. Coast. Fish. 9 (1), 479–492. https://doi.org/10.1080/19425120.2017.1360421.
- Larsen, R.B., Herrmann, B., Sistiaga, M., Brčić, J., Brinkhof, J., Tatone, I., 2018. Could green artificial light reduce bycatch during Barents Sea deep-water shrimp trawling? Fish. Res. 204, 441–447. https://doi.org/10.1016/j.fishres.2018.03.023.
- Levi, D., Andreoli, M.G., Giusto, G.B., 1995. First assessment of the rose shrimp, *Parapenaeus longirostris* (Lucas, 1846) in the central Mediterranean. Fish. Res. 21 (3–4), 375–393. https://doi.org/10.1016/0165-7836(94)00298-b.
- Lomeli, M.J.M., Wakefield, W.W., 2012. Efforts to reduce Chinook salmon (Oncorhyncus tshawytscha) and rockfish (Sebastes spp.) bycatch in the U.S. west coast Pacific hake (Merluccius productus) fishery. Fish. Res. 119–120, 128–132. https://doi.org/ 10.1016/j.fishres.2011.11.003.
- Lomeli, M.J.M., Wakefield, W.W., 2014. Examining the Potential Use of Artificial Illumination to Enhance Chinook Salmon Escapement Out a Bycatch Reduction Device in a Pacific Hake Midwater Trawl. National Marine Fisheries Service, Northwest Fisheries Science Center Report, Seattle, WA, p. 15.
- Lomeli, M.J.M., Wakefield, W.W., Herrmann, B., 2018a. Illuminating the headrope of a selective Flatfish trawl: effect on catches of groundfishes, including Pacific halibut. Mar. Coast. Fish. 10 (2), 118–131. https://doi.org/10.1002/mcf2.10003.
- Lomeli, M.J.M., Groth, S.D., Blume, M.T.O., Herrmann, B., Wakefield, W.W., 2018b. Effects on the bycatch of eulachon and juvenile groundfish by altering the level of artificial illumination along an ocean shrimp trawl fishing line. ICES (Int. Counc. Explor. Sea) J. Mar. Sci. 75 (6), 2224–2234. https://doi.org/10.1093/icesjms/ fsy105.
- Lomeli, M.J.M., Wakefield, W.W., 2019. The effect of artificial illumination on Chinook salmon behavior and their escapement out of a midwater trawl bycatch reduction device. Fish. Res. 218, 112–119. https://doi.org/10.1016/j.fishres.2019.04.013.
- Lomeli, M.J.M., Groth, S.D., Blume, M.T.O., Herrmann, B., Wakefield, W.W., 2020. The efficacy of illumination to reduce bycatch of eulachon and groundfishes before trawl capture in the eastern North Pacific ocean shrimp fishery. Can. J. Fish. Aquat. Sci. 77 (1), 44–54. https://doi.org/10.1139/cjfas-2018-0497.
- Lomeli, M.J.M., Wakefield, W.W., 2020. Altering the level of illumination on a bycatch reduction device and its effect on the catch rates of Pacific hake and Chinook salmon. Pacific States Mar. Fish. Commiss. Rep. 27.
- Lomeli, M.J.M., Wakefield, W.W., Herrmann, B., Dykstra, C.L., Simeon, A., Rudy, D.M., Planas, J.V., 2021. Use of artificial illumination to reduce Pacific halibut bycatch in a US West Coast groundfish Bottom trawl. Fish. Res. 233, 105737 https://doi.org/ 10.1016/j.fishres.2020.105737.
- Matsushita, Y., Azuno, T., Yamashita, Y., 2012. Fuel reduction in coastal squid jigging boats equipped with various combinations of conventional metal halide lamps and low-energy LED panels. Fish. Res. 125, 14–19. https://doi:10.1016/j.fishres.2012.0 2.004.
- Melli, V., Krag, L.A., Herrmann, B., Karlsen, J.D., 2018. Investigating fish behavioural responses to LED lights in trawls and potential applications for bycatch reduction in the Nephrops-directed fishery. ICES (Int. Counc. Explor. Sea) J. Mar. Sci. 75 (5), 1682–1692. https://doi.org/10.1093/icesjms/fsy048.
- Melli, V., Krag, L.A., Herrmann, B., Karlsen, J.D., Feekings, J.P., 2020. Does the efficiency of a counter-herding device depend on seabed contact? Fish. Res. 230, 105686 https://doi.org/10.1016/j.fishres.2020.105686.
- Milisenda, G., Vitale, S., Massi, D., Enea, M., Gancitano, V., Giusto, G.B., Badalucco, C., Gristina, M., Garofalo, G., Fiorentino, F., 2017. Discard composition associated with the deep water rose shrimp fisheries (*Parapenaeus longirostris*, Lucas 1846) in the south-central Mediterranean Sea. Mediterr. Mar. Sci. 18 (1), 53. https://doi.org/ 10.12681/mms.1787.
- Millar, R.B., 1993. Incorporation of between-haul variation using bootstrapping and nonparametric estimation of selection curves. Fish. Bull. 91, 564–572.
- Nguyen, K.Q., Winger, P.D., 2019. Artificial light in commercial industrialized fishing applications: a review. Rev. Fish. Sci. Aquacult. 27 (1), 106–126. https://doi.org/ 10.1080/23308249.2018.1496065.
- Okpala, C.O.R., Sardo, G., Vitale, S., 2017. Lighting methods employed in harvest of fishery products: a narrative review. Nat. Resourc. Conserv. 5 (4), 57–74. https:// doi.org/10.13189/nrc.2017.050401.
- O'Neill, F.G., Summerbell, K., 2019. The influence of continuous lines of light on the height at which fish enter demersal trawls. Fish. Res. 215, 131–142. https://doi.org/ 10.1016/j.fishres.2019.03.010.
- Parrish, J.K., 1999. Using behavior and ecology to exploit schooling fishes. Environ. Biol. Fish. 55 (1–2), 157–181. https://doi.org/10.1023/a:1007472602017.

Pérez Roda, M.A., Gilman, E., Huntington, T., Kennelly, S.J., Suuronen, P., Chaloupka, M., Medley, P., 2019. A Third Assessment of Global Marine Fisheries Discards. FAO Fisheries and Aquaculture Technical Paper No. 633. FAO, Rome.

- Diseards THO Fisheries and Aquacture recimical rapid to: 505. The, tonic. Pinello, D., Gee, J., Accadia, P., Sabatella, E.C., Vitale, S., Polymeros, K., Fiorentino, F., 2018. Efficiency of shallow- and deep-water trawling in the Mediterranean and its implications for discard reduction. Sci. Mar. 82 (S1), 97–106. https://doi.org/ 10.3989/scimar.04749.22a.
- R Core Team, 2020. R: A Language and Environment for Statistical Computing. R Foundation for Statistical Computing, Vienna, Austria. URL. https://www.R-project. org/.
- Rodríguez-Climent, S., Sonderblohm, C.P., Fonseca, P., Erzini, K., Campos, A., 2016. Diel variation in the deep-water rose shrimp *Parapenaeus longirostris* (Lucas, 1846)

catches off the Portuguese south coast. In: Front. Mar. Sci. Conference Abstract: XIX Iberian Symposium on Marine Biology Studies, vol. 73. https://doi.org/10.3389/ conf. FMARS.

- Sardo, G., Okpala, C.O.R., Geraci, M.L., Vitale, S., 2020. The effects of different artificial light wavelengths on some behavioural features of juvenile pelagic Atlantic horse mackerel, *Trachurus trachurus* (Actinopterygii: Perciformes: Carangidae). Acta Ichthyol. Piscatoria 50 (1), 85–92. https://doi.org/10.3750/AIEP/02709.
- Sbrana, M., De Carlo, F., Viva, C., Massaro, A., 2018. Use of artificial lights in the bottom trawl fishery in the northern Tyrrhenian sea. 49° Congresso della Società Italiana di Biologia Marina, 4–8 June 2018, Cesenatico (FC), Italy.
- Sistiaga, M., Herrmann, B., Grimaldo, E., Larsen, R.B., 2015. Effect of lifting the sweeps on bottom trawling catch efficiency: a study based on the Northeast arctic cod (*Gadus morhua*) trawl fishery. Fish. Res. 167, 164–173. https://doi.org/10.1016/j. fishres.2015.01.015.
- Sola, I., Maynou, F., 2018. Assessment of the relative catch performance of hake, red mullet and striped red mullet in a modified trawl extension with T90 netting. Sci. Mar. 82S1, 19–26. https://doi.org/10.3989/scimar.04711.04A.
- Southworth, L.K., Ratcliffe, F.C., Bloor, I.S.M., Emmerson, J., Watson, D., Beard, D., Kaiser, M.J., 2020. Artificial light improves escapement of fish from a trawl net. J. Mar. Biol. Assoc. U. K. 100 (2), 267–275. https://doi.org/10.1017/ s0025315420000028.
- Tsagarakis, K., Vassilopoulou, V., Kallianiotis, A., Machias, A., 2012. Discards of the purse seine fishery targeting small pelagic fish in the eastern Mediterranean Sea. Sci. Mar. 76 (3), 561–572. https://doi.org/10.3989/scimar.03452.02b.

- Vidoris, P., Argyrokastritis, A., Kallianiotis, A., 2001. Purse seine catches composition in Kavala fishing port. In: Proceedings of the Working Group on Small Pelagic Species, Sub-committee for Stock Assessment, Scientific Advisory Committee, General Fisheries Commission for the Mediterranean, Kavala. March, pp. 27–30.
- Vitale, S., Ragonese, S., Cannizzaro, L., Fiorentino, F., Mazzola, S., 2014. Evidence of trawling impact on *Hoplostethus mediterraneus* in the central–eastern Mediterranean Sea. J. Mar. Biol. Assoc. U. K. 94 (3), 631–640. https://doi:10.1017/S002531541 3001884.
- Vitale, S., Milisenda, G., Gristina, M., Baiata, P., Bonanomi, S., Colloca, F., Gancitano, V., Scannella, D., Fiorentino, F., Sala, A., 2018a. Towards more selective Mediterranean trawl fisheries: are juveniles and trash excluder devices effective tools for reducing undersized catches? Sci. Mar. 82 (S1), 215–223. https://doi.org/10.3989/ scimar.04751.28a.
- Vitale, S., Enea, M., Milisenda, G., Gancitano, V., Geraci, M.L., Falsone, F., Bono, G., Fiorentino, F., Colloca, F., 2018b. Modelling the effects of more selective trawl nets on the productivity of European hake (*Merluccius merluccius*) and deep-water rose shrimp (*Parapenaeus longirostris*) stocks in the Strait of Sicily. Sci. Mar. 82 (S1), 199–208. https://doi.org/10.3989/scimar.04752.03a.
- Zuur, A.F., Ieno, E.N., Walker, N., Saveliev, A.A., Smith, G.M., 2009. Mixed Effects Models and Extensions in Ecology with R. Statistics for Biology and Health, vol. XXII. Springer-Verlag, New York, NY, USA. http://link.springer.com/10.1007/978-0-38 7-87458-6. <u >.