



pubs.acs.org/Biomac Article

# Lignin-Based Epoxy Resins: Unravelling the Relationship between Structure and Material Properties

Claudio Gioia,\*',<sup>‡</sup> Martino Colonna, Ayumu Tagami, Lilian Medina, Olena Sevastyanova, Lars A. Berglund, and Martin Lawoko\*',<sup>‡</sup>

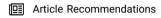


Cite This: Biomacromolecules 2020, 21, 1920–1928



ACCESS

Metrics & More



Supporting Information

ABSTRACT: Here we investigate the relationship between thermomechanical properties and chemical structure of well-characterized lignin-based epoxy resins. For this purpose, technical lignins from eucalyptus and spruce, obtained from the Kraft process, were used. The choice of lignins was based on the expected differences in molecular structure. The lignins were then refined by solvent fractionation, and three fractions with comparable molecular weights were selected to reduce effects of molar mass on the properties of the final thermoset resins. Consequently, any differences in thermomechanical properties are expected to correlate with molecular structure differences between the lignins. Oxirane moieties were selectively introduced to the refined fractions, and the resulting lignin epoxides were



subsequently cross-linked with two commercially available polyether diamines (Mn = 2000 and 400) to obtain lignin-based epoxy resins. Molecular-scale characterization of the refined lignins and their derivatives were performed by <sup>31</sup>P NMR, 2D-NMR, and DSC methods to obtain the detailed chemical structure of original and derivatized lignins. The thermosets were studied by DSC, DMA, and tensile tests and demonstrated diverse thermomechanical properties attributed to structural components in lignin and selected amine cross-linker. An epoxy resin with a lignin content of 66% showed a Tg of 79 °C from DMA, Young's modulus of 1.7 GPa, tensile strength of 66 MPa, and strain to failure of 8%. The effect of molecular lignin structure on thermomechanical properties was analyzed, finding significant differences between the rigid guaiacyl units in spruce lignin compared with sinapyl units in eucalyptus lignin. The methodology points toward rational design of molecularly tailored lignin-based thermosets.

### ■ INTRODUCTION

Lignin is one of the three main constituents of wood along with cellulose and hemicellulose. It is the second most abundant biopolymer and most abundant natural aromatic compound.<sup>1,2</sup> Its biological purpose includes provision of protection and mechanical stability to the plant cell wall and forms a biocomposite with cellulose fibrils and hemicellulose.3 Lignin polymerization occurs by way of radical coupling initiated by mild oxidation of the phenolic hydroxyl groups present in the lignin monomers, also called the monolignols. Three main monolignols, namely, p-coumaryl, coniferyl, and sinapyl alcohol, constitute the building blocks of lignin and differ in the methoxyl substitution in the ortho position (Figure 1). Depending on the plant species, the monolignol composition of lignin will be different and consequently will the structure of lignin. Softwood lignins are solely formed from coniferyl alcohol, whereas hardwood lignins from both coniferyl and syringyl alcohols, with the former more abundant. Remarkably, the plant cell is able to control the composition of the monomer feed to tune the mechanical properties of the resulting wood tissue.4

From an industrial perspective, lignin represents a cheap byproduct of pulp and paper production and currently, it is incinerated to recover the pulping chemicals and energy for the cooking process. Framed in a sustainable development perspective, however, lignin is gaining more and more attention as a valuable feedstock for the substitution of petrol-based derivatives. Strategic fields regarding energy production, 5,6 building block synthesis, 7,8 and materials science efforts to exploit unique lignin structures for new materials. In addition to scientific progress, lignin has been used for nanoparticles 10-12 and multifunctional materials. While a first approach toward lignin exploitation aims for its controlled degradation into defined substances suitable to obtain fuels 14,15 and chemicals, 16-18 lignin can be used to

Special Issue: Anselme Payen Award Special Issue

Received: January 14, 2020 Revised: March 11, 2020 Published: March 11, 2020





Figure 1. Structures of the main monomeric units composing lignin.

synthesize novel macromolecular architectures, with favorable effects from the rigid aromatic structures. Although lignin is currently studied for the production of a variety of materials, including hydrogels, <sup>19,20</sup> composites, <sup>21,22</sup> and thermoplastics, <sup>23</sup> one of its most promising applications is related to the fabrication of thermosetting materials such as phenol/formaldehyde resins, <sup>24,25</sup> polyurethanes, <sup>26,27</sup> epoxies, <sup>28,29</sup> and thiol—ene resins. <sup>30</sup> The presence of functional groups such as carboxylic acids, phenols, and aliphatic alcohols enables the introduction of functionalities suitable for subsequent material syntheses. This aspect, along with its rigid polyaromatic structure, is of interest for novel thermoset polymers. Nevertheless, despite the huge potential of lignin as natural feedstock for polymer and materials systems, a major drawback is the heterogeneity created during both biosynthesis and the extraction processes of lignin.

As previously mentioned, the structure of native lignin is significantly affected by the nature of the monolignols involved in the polymerization. Furthermore, the extraction process applied to retrieve lignin from wood is responsible for major structural modifications favoring the degradation of labile bonds and introducing new chemical bonds. This has both positive and negative implications for material synthesis. The positive is the enhancement in hydroxyl functionality, which meets the prerequisite for the multifunctionality required for the stepwise synthesis of cross-linked networks. The negative is the lack of control in the synthesis of macromolecular structures, which is reflected in poorly reproducible thermomechanical properties with the consequent reduction of the potential of lignin-related materials. Another drawback in most related studies is the lack of thorough structural characterization. Any large-scale material production from lignin will rely on optimized and controlled synthesis, where the control can be quantified. Hence, molecular structure monitoring of all synthesis steps is a prerequisite.

In order to overcome these limitations, efforts have been directed to use more reliable lignin feedstocks in the synthesis of lignin-based thermosetting resins. The organosolv process is a mild extraction method that produces lignin from wood biomass by means of organic solvents extraction. Since the operating conditions usually allow to obtain lignin of relatively low polydispersity, this method has been successfully employed to prepare lignin-based epoxy resins,<sup>31</sup> although molecular structure details were lacking. Other approaches involve partial depolymerization,<sup>32</sup> hydrogenolysis,<sup>33</sup> and hydrolysis<sup>34</sup> of lignin in order to develop materials based on a more homogeneous feedstock. However, no such lignin is currently available at an industrial scale, and it is produced in a negligible amount compared to industrial processes such as Kraft technology.

In this context, we recently demonstrated the possibility to refine and fully characterize technical lignins by different techniques such as ultrafiltration<sup>35</sup> and solvent fractionation.<sup>36,37</sup> Kraft lignin, reportedly the most heterogeneous of technical lignins, yet the most available, was refined to obtain fully characterized fractions with low polydispersity and a molecular weight ranging between 1 to 17.7 kDa. The mechanical behavior of the epoxy resins based on such fractions demonstrated a correlation with the molecular weight of the lignin employed.<sup>38</sup>

With this previous effort, the possibility to tailor the properties of lignin-based materials was introduced. Such development represents only the first step for controlled lignin-based materials and has prompted the necessity for deeper investigations into molecular-scale phenomena contributing to material properties. A detailed understanding of the effect of structure and chemical composition of defined technical lignins from different plant species as well as lignin interaction with different cross-linking agents is still missing. Achieving such information will be critical to the understanding of the performance of lignin-based thermosets on the molecular and macromolecular scale. Such efforts have commenced, in that heterogeneous technical lignin from different biological sources was refined according to a well-established sequential solvent extraction technique. <sup>36</sup>

Such a procedure allows the specific selection of homogeneous lignin fractions of comparable molecular weight and defined by low polydispersity. When such lignins are subjected to chemical modification, the functionalized lignins can be cross-linked to obtain thermosetting resins. Specifically, epoxy resins cured by polyamines represent a desirable target due to their wide range of applications, their easily tunable thermomechanical properties and well-established curing mechanism.<sup>39</sup>

Building on our previous efforts where thermoset properties were correlated with molar mass of the refined lignins,<sup>38</sup> the objective of this work is to develop a deeper understanding of how parameters such as lignin chemical composition, skeletal structure and functional group distribution, along with the size of the cross-linking agent, influence the material properties. Such knowledge is essential for the development of novel strategies to tailor lignin-based materials toward high-value applications. In addition, we aim to identify lignin-based epoxy compositions of sufficiently high Tg combined with toughness, for consideration in engineering applications such as structural composite materials.

## **■ EXPERIMENTAL SECTION**

**Materials.** All chemicals were of analytic grade and used as received unless stated otherwise. Spruce KL and Eucalyptus KL were obtained from the Lignoboost process and washed, before use, with acidic water (pH 2) to remove impurities and dried in a vacuum oven (24 h at 40  $^{\circ}$ C). Ethyl acetate (EtOAc), ethanol absolute (EtOH), acetone, sodium hydroxide (NaOH,  $\geq$  98%), epichlorohydrin, HCl, Jeffamine D2000.

**Methods.** *Nuclear Magnetic Resonance.* Nuclear magnetic resonance (NMR) (<sup>1</sup>H-, <sup>31</sup>P-, and 2D heteronuclear single quantum coherence (HSQC)) was recorded at room temperature on a Bruker Avance III HD 400 MHz instrument with a BBFO probe equipped with a Z-gradient coil for structural analysis. Data were processed with MestreNova (Mestrelab Research) using 90° shifted square sine-bell apodization window; baseline and phase correction were applied in both directions. <sup>31</sup>P NMR samples were prepared and analyzed according to the procedure reported by Argyropolous in 1994.

Fourier Transform Infrared Spectroscopy. Transform infrared spectroscopy (FT-IR) was performed using a PerkinElmer Spectrum 2000 FT-IR equipped with a MKII Golden Gate single reflection ATR system of Specec Ltd. All spectra were recorded in the range of 600 to 4000 cm<sup>-1</sup> with 32 scans averaged at 4.0 cm<sup>-1</sup> resolution at room temperature. All data were analyzed using PerkinElmer Spectrum software V10.5.1.

Differential Scanning Calorimetry. Differential scanning calorimetry (DSC) was conducted using a Mettler-Toledo DSC equipped with a sample robot and a cryo-cooler and evaluated with Mettler Toledo STARe software V15.00a. Unless otherwise stated, the measurements had a heating and cooling rate of 10 K/min and were performed under  $N_2$  atmosphere.

Size Exclusion Chromatography. Size exclusion chromatography (SEC), using a SEC 1260 infinity (Polymer standard service, Germany) equipped with a PSS precolumn, PSS column 100 Å, and PSS GRAM 10 000 Å analytical columns thermostated at 60 °C, was performed to determine the molecular weight and dispersity of the different lignin samples. The detection system included a UV detector in series with a refractive index detector. DMSO + 0.5% LiBr was used as eluent with a constant flow rate of 0.5 mL/min. A calibration plot was constructed with pullulan standards.

Tensile Tests and Dynamical Mechanical Thermal Analysis. Tensile tests and dynamical mechanical thermal analysis (DMTA) were performed on cured samples (35.0 × 5.0 × 0.5 mm³) conditioned for 100 h at 23 °C and 50% relative humidity (RH) using a Single Column Universal Testing Machine Instron 5944 equipped with a load cell of 500 N and a Q800 DMA apparatus from

TA Instruments in three-point bending mode, respectively. The tensile tests were performed according to the ASTM D3013-13 and D638-14. The DMTA measurements were carried out according to the Standard Test Method for Plastics: Dynamic Mechanical Properties: In Flexure (Three-Point Bending) ASTM D5023-07 at a constant frequency (1 Hz), amplitude of 20 mm, a temperature ranges from -100 to  $150\,^{\circ}$ C, and with a heating rate of  $3\,^{\circ}$ C/min. Three replicates were performed for each formulation. The glass transition temperatures (Tg) were determined as the peak of the loss modulus E" according to the standard ASTM D4092-07 (reapproved 2013).

**Procedures.** Extraction Procedure. Lignoboost Kraft lignin from Spruce or Eucalyptus were extracted by organic solvents to obtain soluble lignin fractions. <sup>36</sup> Eucalyptus Kraft lignin (10 g) and EtOAc (100 mL) were introduced into a round-bottom flask equipped with magnetic stirring. The suspension was stirred at room temperature. After 2 h, the insoluble particles were removed from the mixture by filtration and the remaining solution was dried under reduced pressure producing EF<sub>1</sub>. The filtrated insoluble lignin was furthermore extracted with EtOH producing EF<sub>2</sub>. The residual material was finally separated by filtration. All the obtained extracted fractions were retrieved by a freeze-drying procedure to obtain brown powders. Spruce Kraft lignin was extracted with EtOAc following the same protocol to obtain fraction SF.

Lignin Modification. In a round-bottom flask equipped with magnetic stirrer were introduced the respective lignin fraction (500 mg), a mixture of water and acetone (50%v/v, 75 mL), NaOH (3 eq. the number of active OH of the lignin fraction), and epichlorohydrin (20 eq. the number of active OH of the lignin fraction). The mixture was stirred at 50 °C for 5 h. Afterward, the reaction was quenched by introducing 50 mL of water and lowering the pH to 3.5 with HCl 0.1 M. The resulting precipitated product was recovered by filtration on a glass filter (pore size 4). Such filtrate was washed with 2 portions of deionized water to remove traces of acid. Finally, the product was dissolved in acetone and precipitated with deionized water to obtain a homogeneous water dispersion. The mixture was finally freeze-dried to obtain a brown powder.

Synthesis of the Thermosetting Resins. In a vial were introduced 30 mg of epoxidated lignin fraction and an acetonitrile solution of the corresponding amount of Jeffamine D2000 to obtain a homogeneous solution. The mixture was then cast in a Teflon mold and treated at 50  $^{\circ}\text{C}$  for 1 h to remove the solvent. Afterward, the mixture was cured successively 2 h at 100  $^{\circ}\text{C}$  and 2 h at 150  $^{\circ}\text{C}$ .

# ■ RESULTS AND DISCUSSION

Fractionation and Characterization of Technical Lignins. Kraft lignin derived from two different sources, eucalyptus and spruce, were used. The rationale for this choice was that these two species are expected to produce structurally different Kraft lignins based on their monolignol compositions.

Fractionations by molar mass were carried out by means of sequential solvent extraction with benign and safe solvents so that reproducible, low polydispersity fractions were obtained of fairly low molar mass. <sup>36</sup> Following the fractionation, we sought to identify fractions from the refined spruce and eucalyptus Kraft lignins that had comparable molecular weights. Three fractions met this criterion (Table 1); EF<sub>1</sub> and EF<sub>2</sub> refer to eucalyptus Kraft lignin fractions obtained by extraction, respectively, with ethyl acetate (35% of yield) and ethanol (33% of yield), while SF is a spruce Kraft lignin ethyl acetate fraction (25% of yield). These two wood species show significant differences in the native lignin structure. Such differences will carry over to the technical lignins.

SEC analysis evinced that  $EF_1$  and SF show the same molecular weight (700 g/mol), while  $EF_2$  reported a slightly higher Mn (900 g/mol). In all the selected samples, a good homogeneity with respect to molar mass was achieved, as confirmed by the low PDI values demonstrated (Table 1).  $^{31}P$ 

Table 1. Molecular Weight and Functional Groups of the Lignin Fractions

	$EF_1$	$EF_2$	SF
Mn (g/mol) <sup>a</sup>	700	900	700
Mw (g/mol) <sup>a</sup>	1050	1440	1120
PDI <sup>a</sup>	1.5	1.6	1.6
aliphatic OH (mmol/g) <sup>b</sup>	0.7	1.6	0.9
carboxylic acid (mmol/g) <sup>b</sup>	0.3	0.4	0.7
noncondensed phenols (mmol/g) <sup>b</sup>	1.2	1.1	3.1
C5-substituted phenols <sup>c</sup> (mmol/g) <sup>b</sup>	3.9	3.4	1.8
total phenols (mmol/g) <sup>b</sup>	5.1	4.5	4.9

<sup>a</sup>Estimated by SEC analysis. <sup>b</sup>Calculated by <sup>31</sup>P NMR. <sup>c</sup>For EF1 and EF<sub>2</sub> the substitution at C5 mainly constitutes a methoxy group yielding sinapyl phenols (see Figure 1). For SF, the substitution constitutes a lignin moiety giving rise to so-called C5 condensed structures (e.g., phenolic 5–5′, 4-O-5′)

NMR was applied for qualitative and quantitative analysis of reactive hydroxyl functionalities in the lignins (Figures S2-S4). EF<sub>1</sub> and SF present the highest amount of total phenolic hydroxyl contents, respectively, 5.1 and 4.9 mmol/g (Table 1). Importantly, EF<sub>1</sub> and EF<sub>2</sub> have a higher content of sinapylbased phenolics while SF phenolics are almost entirely guaiacyl-based (see Figure 1). These differences originate from the monolignol composition in native lignins; hardwood species are dominated by sinapyl units while softwood lignin consists entirely of guaiacyl units. Sinapyl-based lignin does not form lignin interunit coupling at C5 because this position is occupied by a methoxy group. Therefore, the extent of C5 condensed phenolics in eucalyptus is significantly lower than in spruce. Aliphatic alcohols are mainly preserved in EF2 while SF shows the highest amount of carboxylic acids, proving to be more subjected to oxidative processes during Kraft pulping.

Further details on lignin skeletal structure were obtained by two-dimensional NMR, specifically  $^{13}\text{C}-^{1}\text{H}$  HSQC, which, unlike 1D-NMR techniques for lignin analysis, resolves overlapping signals in both proton and carbon dimensions, consequently unveiling detailed molecular structure. Typical HSQC spectra of the Kraft lignin fractions are shown in Supporting Information (Figure S6–S8), and the data obtained from them are in Figure 2. The aryle ether ( $\beta$ O4),

phenylcoumaran ( $\beta$ -5), and resinol structures ( $\beta\beta_1$  and  $\beta\beta_2$ ) are native lignin structural elements, but the amount of these structures is severely reduced in technical lignins due to chemical reactions of lignin during Kraft pulping. For instance, through elimination reactions, the  $\beta$ O4 structure yields enol ether structures (Figure 2), while ether bond cleavage generates new phenolic ends as observed by the <sup>31</sup>P NMR analyses (Table 1). The  $\beta\beta$  and  $\beta$ -5 linkages are stable but react with the elimination of formaldehyde to form stilbene structures. In fact, part of the resinol structure remains intact and simply epimerizes at the reaction conditions.

In addition, <sup>13</sup>C-APT NMR analysis was applied particularly to EF<sub>1</sub> with the specific aim of analyzing the C5 condensed structures, whose detection by <sup>31</sup>P NMR was compromised by overlap with sinapyl phenolics. These signals appear as quaternary carbons at 132.5 ppm in the spectra (Figure S9).

Based on such detailed analyses by 2D-NMR and <sup>31</sup>P NMR (Table 1, Figure 2, Table 2), a qualitative molecular level

Table 2. Semiquantification of the Detected Connecting Units for the Lignin Fractions

connecting units (%) <sup>a</sup>	$EF_1$	$EF_2$	SF
$\beta$ O4	2	8.3	0.8
$\beta\beta_1 + \beta\beta_2$	8	6	2.7
$etaeta_3$			2.5
$\beta$ 5	0.4	0.9	0.8
$SB_5$	2.9	3.1	5.7
$SB_1$	3.2	1.2	2.8
C5 condensed	10	9	30
S/G ratio <sup>b</sup>	3.3	2.5	no S-units
$\operatorname{Tg}(^{\circ}C)^{c}$	82	147	75

"Estimated by HSQC analysis.  $^b$ Syringyl to guaiacyl ratio. "Calculated by DSC analysis.

description of the fractions can be obtained. The major differences between the SF and EF samples are the dominance of C5-condensed structures (see Figure S2–S4 for <sup>31</sup>P NMR spectra) which was about 3-fold higher than the amount in the former. Furthermore, the SF fraction has about twice as many stilbene structures than the EF<sub>1</sub>. Interestingly, both condensed C5 and stilbene structures provide high aromatic density and

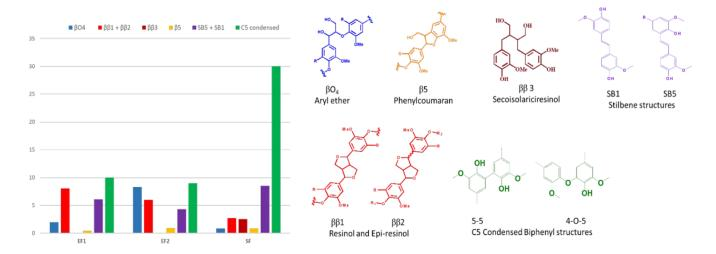


Figure 2. Semiquantification of lignin interunits presented for the pristine eucalyptus Kraft lignin, the refined fractions obtained from it, and the low molar mass spruce Kraft lignin fraction.

Table 3. Formulation of the Synthesized Thermosets

resin	epoxidated fraction	epoxy groups (mmol/g) <sup>a</sup>	$\overline{n}^{b}$	cross-linker	lignin content (w/w%)	Tg (°C) <sup>€</sup>	$\Delta Cp (J/g^{\circ}C)^{c}$	$T\alpha^d$
$ET_{1-2000}$	$EE_1$	5.1	3.6	JD2000	30	-49	0.42	-47
$ET_{2-2000}$	$EE_2$	5.1	4.6	cc .	31	-51	0.28	-53
$ST_{2000}$	SE	4.8	3.3	"	33	-50	0.37	-52
$ET_{1-400}$	$EE_1$	5.1	3.6	JD400	64	73	0.37	35
$ET_{2-400}$	$EE_2$	5.1	4.6	"	66	n.d.	n.d.	89
$ST_{400}$	SE	4.8	3.3	"	66	60	0.58	79
Araldite GY 6010 <sup>e</sup>	DGEBA	5.3	2.0	"	0 (66 w/w% of DGEBA)	53	n.r.	n.r.

<sup>&</sup>lt;sup>a</sup>Determined by <sup>1</sup>H NMR; <sup>b</sup>Average number of epoxy groups available for each macromolecule; <sup>c</sup>Determined by DSC; <sup>d</sup>Determined by DMA; <sup>e</sup>All the data are obtained from the technical data sheet. <sup>43</sup>

Figure 3. Chemical modification of lignin fractions and curing to obtain thermosetting resins.

low molecular mobility. Stiffness results from the lack of free rotation between constitutional monomers and the aromatic density results from direct couplings of aromatic rings through C–C bonding at position C5. The monolignol composition of lignin may significantly affect its properties. A hint of the relative methoxyl content in the fractions can be obtained from the syringyl to guaiacyl ratio (S/G ratio, Table 2), and is consistent with the preservation and dominance of S-units in eucalyptus Kraft lignin fractions, while guaiacyl units are the main constituents of spruce Kraft lignins.

Chemical Modification and Curing Reaction. Epoxy functionalities were selectively introduced on the fractions by reacting with epichlorohydrin in acetone and water mixture under mild conditions. Specifically, EF<sub>1</sub> and EF<sub>2</sub> were modified into the corresponding eucalyptus epoxies EE1 and EE2, while SF was transformed into spruce epoxy-lignin SE. The <sup>31</sup>P NMR analysis confirmed that, at the optimized condition of reaction, only phenols and carboxylic acid sites undergo chemical modification, leaving aliphatic alcohols unreacted (see SI, Figure S15 for <sup>31</sup>P NMR spectrum). HSQC analysis of EE<sub>1,2</sub> and SE identified peaks assigned to the added functional oxirane group, respectively, at 70/4.4, 70/3.8, 50/3.3, and 45/ 2.4 ppm. Furthermore, no major structural modification other than epoxidation was observed, underlining the mild condition of reaction, and the maintenance of the structural integrity of the lignin skeleton. The extent of modification was assessed by <sup>1</sup>H NMR in the presence of 4-nitrobenzaldehyde as internal standard in order to determine a stoichiometric amount of cross-linker for the curing step (Figures S16-18). As reported in Table 3, all the modified lignin fractions present a comparable epoxy content, comprised between 4.8 and 5.1 mmol of epoxy functionalities per gram of lignin. These values are comparable to industrially available bisphenol A based epoxy prepolymers (DGEBA) with epoxy content in the range of 5.3 mmol/g,<sup>43</sup> and such modified lignins represent a potential renewable alternative.

Additionally, the average number of epoxy groups available for each macromolecule  $(\overline{n})$  can be estimated according to the following equation:

$$\overline{n} = (\text{epoxy groups})*\text{Mn}$$

In this case, the modified fractions from eucalyptus, EE<sub>1</sub> and EE<sub>2</sub>, demonstrate a higher number of reacting sites in comparison with the modified spruce lignin while DGEBA can only present 2 epoxy groups per molecule.

As reported in Table 3, a pool of six different thermosets was prepared from the epoxidated lignin fractions (Figure 3) and designed to investigate how different structural features contribute to thermomechanical properties of the materials.

Two poly(propylene oxide) diamines, namely Jeffamine D2000 and Jeffamine D400, were selected as cross-linking agents for the epoxidated lignin fractions. Such compounds are industrially available and potentially deriving from biobased propylene oxide. <sup>44</sup> The amount of cross-linking agent was selected at the stoichiometric ratio with the number of epoxy functionalities on the lignin prepolymers. All the thermosets were obtained by solvent casting and cured by thermal treatment.

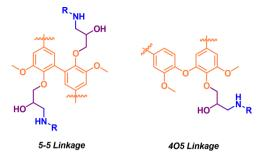
The effect of the structure of the lignin segment was initially estimated by comparing the properties of  $ET_{1-2000}$ ,  $ET_{2-2000}$ , and  $ST_{2000}$ , obtained respectably from  $EE_1$ ,  $EE_2$ , and SE, cured with Jeffamine D2000. An aliphatic amine of such high Mn was specifically chosen to confer ductility to the material by balancing the inherent rigid aromatic structure of lignin. A shorter cross-linking agent, instead, is expected to reduce ductility and possibly to increase the Tg of the thermoset by enhancing the contribution of the aromatic structure of lignin. Jeffamine D400 was selected to cure  $EE_1$ ,  $EE_2$ , and SE to obtain  $ET_{1-400}$ ,  $ET_{2-400}$ , and  $ST_{400}$ , respectively. Since the cross-linkers present a different ratio of amine groups/molecular weight, the relative content of the lignin prepolymer and amine curing agent was strongly influenced. Accordingly,

the content of lignin does not exceed 33% for the JD2000 related materials, while it is twice as high (66%) for the thermosets cured with JD400 (Table 3). Such lignin-based materials can be compared with a family of commercially available, fully petrol-based thermosets such as Araldite GY 6010 (Table 3), 43 presenting a similar amount of lignin-based epoxy prepolymer (66%) and cured with Jeffamine D400.

Thermoset Structure-Property Relationships. The thermal behavior of the thermosets was studied by DSC analysis. All the samples cross-linked with Jeffamine D2000  $(ET_{(1,2)-2000})$  and  $ST_{2000}$  present only one distinctive Tg, in the range between -49 °C and -52 °C (Figure S20). In this case, the Tg is mainly governed by the long polyether chain of the aliphatic amine cross-linker. As a consequence, the nature of lignin does not impart any significant thermal effect as demonstrated by comparing  $ST_{2000}$  with  $ET_{1-2000}$ . Most likely, these thermosets are two-phase materials with lignin- and polyether-rich domains. By decreasing the length of the diamine, the contribution of lignin is predominant and the Tg increases.  $ET_{1-400}$  and  $ST_{400}$  show Tg of 73 and 60 °C, respectively (Figure S21). Such range of thermal properties, in fact, demonstrate that these materials overtake the thermal behavior of the previously mentioned commercially available Araldite GY6010, with a Tg of 53 °C, 43,45 opening for attractive renewable alternatives based on lignin. One may note that the tensile strengths of  $ET_{1-400}$ ,  $ET_{2-400}$ , and  $ST_{400}$  are higher than for DGEBA cured with the same curing agent. 40 Strain to failure is lower for the present lignin-based epoxies, which is expected due to the more heterogeneous structure of the lignin epoxide and the final thermoset network.

The Tg transition of ET<sub>2-400</sub> is broad and difficult to evaluate by DSC, although the storage modulus versus temperature curve in Figure 5 indicates that Tg is slightly higher than for ET<sub>1-400</sub>. The broad transition means that the thermoset network is heterogeneous in nature. Further thermomechanical properties were evaluated by DMA analysis.  $T\alpha$  values (Table 3), obtained as the peak of the loss modulus, were reported for samples  $ET_{(1,2)-2000}$  and  $ST_{2000}$ . These results are in line with the values of Tg obtained by DSC, with values comprised between -47 and -53 °C. Such tendency confirms that long polyether cross-links dominate the thermomechanical properties. Materials such as  $ET_{1-400}$ ,  $ET_{2-400}$ , and  $ST_{400}$ , instead, present broad  $\alpha$  transitions with values of 35, 89, and 79 °C, respectively. It means the miscibility of lignin and the amine component is such that we possibly have a molecularly mixed one-phase system. In this case, lignin dominates thermomechanical properties. Interestingly, despite a similar molar mass as  $ET_{1-400}$ , the  $ST_{400}$  thermoset presents a much higher  $T\alpha$  value than  $ET_{1-400}$  and comparable with  $ET_{2-400}$ . This effect is most likely due to the unique structural features of ST lignin, with a rigid structure of high aromatic content with hindered, condensed C5 linkages able to prevent free rotation of the macromolecular structure (Figure 4). Such C5 condensed structures (5-5' interunits) are present in native softwood lignins and stable during pulping. However, new types (1-5' interunits), recently identified by Lawoko and coworkers<sup>47</sup> are also formed through radical condensation reactions during Kraft pulping. In contrast, hardwood lignins are dominated by S-units, and the presence of methoxy group at C5 position confers flexibility rather than rigidity.

Cross-link density represents a key parameter to describe and justify the thermomechanical behavior of cross-linked materials. Despite the presence in literature of several



**Figure 4.** Examples of condensed connecting units typical for spruce Kraft lignin.

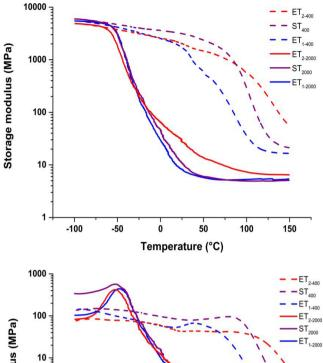
methodologies,  $^{48-50}$  none of them was suitable for an estimate of the cross-link due to the inherent variability of resin components and the deviation of mechanical properties from an ideal rubber behavior. The common assumption of such theories, in fact, is to consider the chemical structure of the thermosets homogeneous and comparable. However, the epoxidized lignin fractions vary in chemical composition and functionality. For this reason, the parameter  $\overline{n}$  (Table 3) was introduced to estimate the effect of epoxy functionalization on the material properties.

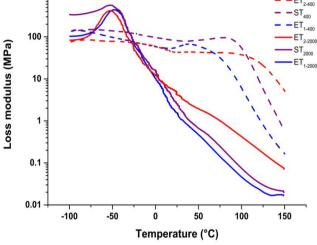
An overview of the thermomechanical behavior of the resins can be obtained by analyzing DMA data (Figure 5) and tensile tests (Table 4). Figure 5 shows high thermomechanical stability for  $\mathrm{ET}_{2-400}$ , which is characterized by a high value for  $\overline{n}$ . This should correspond to higher cross-link density.

The results in Table 4 show good correlation between the modulus measured by tensile tests (Young's modulus) and measured by DMA (storage modulus) at 20 °C for resins based on lignin from the same type of wood species (eucalyptus hardwood or spruce softwood).

The lower the molecular weight of the corresponding lignin fraction, the higher the modulus in the glassy state of the cured network, in agreement with the results reported in our previous paper.<sup>38</sup> This may be related to lower free volume in thermosets from lower molar mass lignin.

By comparing resins cross-linked with Jeffamine 2000 and 400, a significantly higher Young's modulus is noted at room temperature for resins from Jeffamine 400, with shorter crosslinker and higher epoxidized lignin content. This is because of the higher Tg of the Jeffamine 400 resins with higher lignin content (twice as high as for resins made with Jeffamine 2000). The comparison of resins based on lignin from different types of wood shows that spruce-based lignins result in somewhat higher modulus compared to eucalyptus-based resins. Sprucebased lignin has more condensed structures, with reduced molecular mobility compared with eucalyptus analogues. Additionally, ET<sub>1-400</sub>, ET<sub>2-400</sub>, and ST<sub>400</sub> thermosets can be compared with Araldite GY6010, with a similar epoxide prepolymer content. The petroleum-based Araldite GY6010 has a Young's modulus of  $2.9 \times 10^3$  MPa,  $\sigma_{\rm UTS}$  of 58 MPa and  $\varepsilon_{\rm break}$  of 3.8%. The lignin-based resins show a lower Young's modulus but comparable strength  $\sigma_{\rm UTS}$  and a higher  $\varepsilon_{\rm break}$  with more pronounced ductile behavior (Figure S23). For resins cured with Jeffamine 2000, increased molar mass of the epoxidized lignin increases the ultimate strength  $\sigma_{\text{UTS}}$  at room temperature because of the Young's modulus increase at 23 °C. No significant differences are observed for strain to failure for resins cured with Jeffamine 2000 (Figure S22), and Tg is similar for all three resins, see Table 3.





**Figure 5.** DMA analysis of the thermosets. Storage modulus (top), loss modulus (bottom) as a function of temperature at a frequency of 1 Hz. Note that epoxy resin designations are clarified in Table 3.

# CONCLUSIONS

Despite their inherent chemical and macromolecular complexity, technical lignin from eucalyptus and spruce were refined into well-characterized fractions and used for the preparation of lignin-based epoxy resins. Mild epoxidation of lignin was carried out followed by curing with flexible, commercially available polyetheramines. By relating information from structural analysis of lignin to thermomechanical properties of the corresponding thermosets, the relationships between the

molecular lignin structure and thermoset properties were evaluated.

The lignin structure is of major importance for resins with 66% lignin, which are of great interest as ecofriendly high-performance epoxies based on renewable resources. By comparing fractions with similar molecular weight and reactive centers (epoxy equivalent weight), the contribution of the lignin connecting units to the thermomechanical properties on the molecular level is deduced. Softwood spruce Kraft lignin provides somewhat better thermomechanical properties compared with eucalyptus-based resins. The presence of unique guaiacyl units leads to the formation of more C5-condensed aromatic units, which reduces molecular mobility of this unit. In contrast, hardwood Kraft lignin is dominated by sinapyl units with lower content of condensed units but higher content of flexible methoxy units.

The thermomechanical behavior was shown to reach the property range of commercially available petroleum-based epoxy resins. With a short diamine, such as JD400, the thermomechanical properties were largely lignin-controlled, since the aromatic nature of the lignin increased Tg to a commercially feasible range. In addition, the tensile strength reached 66 MPa and was slightly higher for the spruce-based lignin epoxy resin. Since brittleness is a problem with heterogeneous high Tg thermoset networks from lignin, it is interesting that this thermoset showed unusually high toughness with a strain to failure of 8%; which is about twice as much as for the commercial reference material.

The results show correlations between the molecular structure of technically available lignins and the properties of lignin-based epoxy resins. Such knowledge is essential for the rational exploitation of lignin as a component in new thermosets based on renewable resources. The lignin-based epoxy-amine system is attractive not only in terms of excellent property potential but also in that the curing chemistry shows few side-reactions so that the thermoset formation mechanisms can be analyzed.

# ■ ASSOCIATED CONTENT

# Supporting Information

The Supporting Information is available free of charge at https://pubs.acs.org/doi/10.1021/acs.biomac.0c00057.

SEC analysis of the obtained fractions, <sup>31</sup>P NMR analysis of the obtained fractions, HSQC analysis of the obtained fractions, representative <sup>13</sup>C-APT NMR analysis, DSC analysis of the obtained fractions, HSQC of the epoxidated fractions, <sup>31</sup>P NMR analysis of the epoxidated fractions, <sup>1</sup>H NMR analysis of the epoxidated

Table 4. Mechanical and Thermal Analysis of the Thermosetting Materials

	DMA analysis			tensile test		
resin	E' (-100 °C) [MPa]	E' (20 °C) [MPa]	E' (100 °C) [MPa]	E <sub>young</sub> [MPa]	$\sigma_{ m UTS}$ [MPa]	$arepsilon_{ ext{break}}$ [%]
$ET_{1-2000}$	5400	9	5	$3.4 \pm 0.2$	$1.0 \pm 0.1$	$42 \pm 4$
$ET_{2-2000}$	4900	34	7	$5.7 \pm 0.2$	$1.4 \pm 0.1$	$39 \pm 2$
$ST_{2000}$	5900	13	5	$6.0 \pm 0.1$	$1.2 \pm 0.1$	$47 \pm 2$
$ET_{1-400}$	5400	1900	35	$1.4 \times 10^3 \pm 0.1$	$59 \pm 2$	$9.8 \pm 0.4$
$ET_{2-400}$	4900	2200	570	$1.6 \times 10^3 \pm 0.1$	$56 \pm 1$	$10.5 \pm 3.0$
ST <sub>400</sub>	5900	3200	282	$1.7 \times 10^3 \pm 0.1$	$66 \pm 2$	$7.9 \pm 0.2$
Araldite GY 6010 <sup>43</sup>	n.r.	n.r.	n.r.	$2.9 \times 10^{3}$	58	3.8

<sup>&</sup>lt;sup>a</sup>All the data are obtained from the technical data sheet. <sup>43</sup>

fractions, representative FTIR analysis, DSC analysis of the thermosets, tensile tests (PDF)

#### AUTHOR INFORMATION

#### **Corresponding Authors**

Claudio Gioia — University of Bologna, Department of Civil, Chemical, Environmental, and Materials Engineering, Bologna 40131, Italy; ⊚ orcid.org/0000-0001-8483-7622; Email: claudio.gioia2@unibo.it

Martin Lawoko – Wallenberg Wood Science Center, WWSC, Department of Fiber and Polymer Technology, KTH Royal Institute of Technology, 100 44 Stockholm, Sweden;

orcid.org/0000-0002-8614-6291; Email: lawoko@kth.se

#### Authors

Martino Colonna — University of Bologna, Department of Civil, Chemical, Environmental, and Materials Engineering, Bologna 40131, Italy

Ayumu Tagami — KTH Royal Institute of Technology, Department of Fibre and Polymer Technology, Stockholm 100 44, Sweden; Nippon Paper Industries Co., Ltd., Research Laboratory, Tokyo 114-0002, Japan

Lilian Medina — Wallenberg Wood Science Center, WWSC, Department of Fiber and Polymer Technology, KTH Royal Institute of Technology, 100 44 Stockholm, Sweden; orcid.org/0000-0001-8547-9046

Olena Sevastyanova — KTH Royal Institute of Technology, Department of Fibre and Polymer Technology and Wallenberg Wood Science Center, WWSC, Department of Fiber and Polymer Technology, Stockholm 100 44, Sweden

Lars A. Berglund — Wallenberg Wood Science Center, WWSC, Department of Fiber and Polymer Technology, KTH Royal Institute of Technology, 100 44 Stockholm, Sweden;
ocid.org/0000-0001-5818-2378

Complete contact information is available at: https://pubs.acs.org/10.1021/acs.biomac.0c00057

# **Author Contributions**

<sup>‡</sup>(C.G., M.L.) These authors contributed equally. The manuscript was written through contributions of all authors. All authors have given approval to the final version of the manuscript.

# Notes

The authors declare no competing financial interest.

# ■ ACKNOWLEDGMENTS

The authors are grateful to the Knut and Alice Wallenberg Foundation for financial support through the Wallenberg Wood Science Center at KTH Royal Institute of Technology. L.B. additionally acknowledges his Wallenberg Scholar grant.

# REFERENCES

- (1) Holladay, J. E.; White, J. F.; Bozell, J. J.; Johnson, D. Top Value Added Chemicals from Biomass: Volume II Results of Screening for Potential Candidates from Biorefinery Lignin 2007, II (October), 87.
- (2) Pye, E. K. Industrial Lignin Production and Applications. In Biorefineries-Industrial Processes and Products: Status Quo and Future Directions; Kamm, B., Gruber, P. R., Kamm, M., Eds.; Wiley-VCH Verlag GmbH & Co., 2008; Vol. 2, pp 165–200. DOI: 10.1002/9783527619849.ch22.
- (3) Liu, Q.; Luo, L.; Zheng, L. Lignins: Biosynthesis and Biological Functions in Plants. *Int. J. Mol. Sci.* **2018**, *19* (2), 335–351.

- (4) Abreu, H. S.; Latorraca, J. V. F.; Pereira, R. P. W.; Monteiro, M. B. O.; Abreu, F. A.; Amparado, K. F. A Supramolecular Proposal of Lignin Structure and Its Relation with the Wood Properties. *An. Acad. Bras. Cienc.* **2009**, *81* (1), 137–142.
- (5) Edberg, J.; Inganäs, O.; Engquist, I.; Berggren, M. Boosting the Capacity of All-Organic Paper Supercapacitors Using Wood Derivatives. *J. Mater. Chem. A* **2018**, *6* (1), 145–152.
- (6) Leguizamon, S.; Díaz-Orellana, K. P.; Velez, J.; Thies, M. C.; Roberts, M. E. High Charge-Capacity Polymer Electrodes Comprising Alkali Lignin from the Kraft Process. *J. Mater. Chem. A* **2015**, *3* (21), 11330–11339.
- (7) Sun, Z.; Fridrich, B.; De Santi, A.; Elangovan, S.; Barta, K. Bright Side of Lignin Depolymerization: Toward New Platform Chemicals. *Chem. Rev.* **2018**, *118* (2), 614–678.
- (8) Schutyser, W.; Renders, T.; Van Den Bosch, S.; Koelewijn, S. F.; Beckham, G. T.; Sels, B. F. Chemicals from Lignin: An Interplay of Lignocellulose Fractionation, Depolymerisation, and Upgrading. *Chem. Soc. Rev.* **2018**, *47* (3), 852–908.
- (9) Kai, D.; Tan, M. J.; Chee, P. L.; Chua, Y. K.; Yap, Y. L.; Loh, X. J. Towards Lignin-Based Functional Materials in a Sustainable World. *Green Chem.* **2016**, *18* (5), 1175–1200.
- (10) Tian, D.; Hu, J.; Chandra, R. P.; Saddler, J. N.; Lu, C. Valorizing Recalcitrant Cellulolytic Enzyme Lignin via Lignin Nanoparticles Fabrication in an Integrated Biorefinery. ACS Sustain. ACS Sustainable Chem. Eng. 2017, 5 (3), 2702–2710.
- (11) Lou, R.; Ma, R.; Lin, K. T.; Ahamed, A.; Zhang, X. Facile Extraction of Wheat Straw by Deep Eutectic Solvent (DES) to Produce Lignin Nanoparticles. ACS Sustainable Chem. Eng. 2019, 7 (12), 10248–10256.
- (12) Shikinaka, K.; Sotome, H.; Kubota, Y.; Tominaga, Y.; Nakamura, M.; Navarro, R. R.; Otsuka, Y. A Small Amount of Nanoparticulated Plant Biomass, Lignin, Enhances the Heat Tolerance of Poly(Ethylene Carbonate). *J. Mater. Chem. A* **2018**, *6* (3), 837–839.
- (13) Cho, M.; Karaaslan, M.; Wang, H.; Renneckar, S. Greener Transformation of Lignin into Ultralight Multifunctional Materials. *J. Mater. Chem. A* **2018**, *6* (42), 20973–20981.
- (14) Kruse, A.; Funke, A.; Titirici, M. M. Hydrothermal Conversion of Biomass to Fuels and Energetic Materials. *Curr. Opin. Chem. Biol.* **2013**, *17* (3), 515–521.
- (15) Hicks, J. C. Advances in C-O Bond Transformations in Lignin-Derived Compounds for Biofuels Production. *J. Phys. Chem. Lett.* **2011**, 2 (18), 2280–2287.
- (16) Chatel, G.; Rogers, R. D. Review: Oxidation of Lignin Using Ionic Liquids-an Innovative Strategy to Produce Renewable Chemicals. ACS Sustainable Chem. Eng. 2014, 2 (3), 322–339.
- (17) Zhang, Z.; Song, J.; Han, B. Catalytic Transformation of Lignocellulose into Chemicals and Fuel Products in Ionic Liquids. *Chem. Rev.* **2017**, *117* (10), 6834–6880.
- (18) Ma, Z.; Custodis, V.; Hemberger, P.; Bährle, C.; Vogel, F.; Jeschk, G.; van Bokhoven, J. A. Chemicals from Lignin by Catalytic Fast Pyrolysis, from Product Control to Reaction Mechanism. *Chimia* **2015**, *69* (10), 597–602.
- (19) Thakur, V. K.; Thakur, M. K. Recent Advances in Green Hydrogels from Lignin: A Review. *Int. J. Biol. Macromol.* **2015**, *72*, 834–847.
- (20) Rajan, K.; Mann, J. K.; English, E.; Harper, D. P.; Carrier, D. J.; Rials, T. G.; Labbé, N.; Chmely, S. C. Sustainable Hydrogels Based on Lignin-Methacrylate Copolymers with Enhanced Water Retention and Tunable Material Properties. *Biomacromolecules* **2018**, *19* (7), 2665–2672.
- (21) Norgren, M.; Edlund, H. Lignin: Recent Advances and Emerging Applications. *Curr. Opin. Colloid Interface Sci.* **2014**, *19* (5), 409–416.
- (22) Cho, M.; Ko, F. K.; Renneckar, S. Molecular Orientation and Organization of Technical Lignin-Based Composite Nanofibers and Films. *Biomacromolecules* **2019**, *20*, 4485–4493.
- (23) Wang, C.; Kelley, S. S.; Venditti, R. A. Lignin-Based Thermoplastic Materials. *ChemSusChem* **2016**, 9 (8), 770–783.

- (24) Pang, B.; Yang, S.; Fang, W.; Yuan, T.; Argyropoulos, D. S.; Sun, R.-C. Industrial Crops & Products Structure-Property Relationships for Technical Lignins for the Production of Lignin-Phenol-Formaldehyde Resins. *Ind. Crops Prod.* **2017**, *108* (March), 316–326.
- (25) Yang, S.; Zhang, Y.; Yuan, T. Q.; Sun, R. C. Lignin-Phenol-Formaldehyde Resin Adhesives Prepared with Biorefinery Technical Lignins. *J. Appl. Polym. Sci.* **2015**, *132* (36), 1–8.
- (26) Scarica, C.; Suriano, R.; Levi, M.; Turri, S.; Griffini, G. Lignin Functionalized with Succinic Anhydride as Building Block for Biobased Thermosetting Polyester Coatings. ACS Sustainable Chem. Eng. 2018, 6 (3), 3392–3401.
- (27) Mahmood, N.; Yuan, Z.; Schmidt, J.; Xu, C. Depolymerization of Lignins and Their Applications for the Preparation of Polyols and Rigid Polyurethane Foams: A Review. *Renewable Sustainable Energy Rev.* **2016**, *60*, 317–329.
- (28) Ferdosian, F.; Zhang, Y.; Yuan, Z.; Anderson, M.; Xu, C. Curing Kinetics and Mechanical Properties of Bio-Based Epoxy Composites Comprising Lignin-Based Epoxy Resins. *Eur. Polym. J.* **2016**, 82, 153–165.
- (29) Zhao, S.; Abu-Omar, M. M. Synthesis of Renewable Thermoset Polymers through Successive Lignin Modification Using Lignin-Derived Phenols. ACS Sustainable Chem. Eng. 2017, 5 (6), 5059—5066.
- (30) Jawerth, M.; Johansson, M.; Lundmark, S.; Gioia, C.; Lawoko, M. Renewable Thiol-Ene Thermosets Based on Refined and Selectively Allylated Industrial Lignin. *ACS Sustainable Chem. Eng.* **2017**, *5* (11), 10918–10925.
- (31) Over, L. C.; Grau, E.; Grelier, S.; Meier, M. A. R.; Cramail, H. Synthesis and Characterization of Epoxy Thermosetting Polymers from Glycidylated Organosolv Lignin and Bisphenol A. *Macromol. Chem. Phys.* **2017**, *218* (4), 1600411.
- (32) Ferdosian, F.; Yuan, Z.; Anderson, M.; Xu, C. Synthesis and Characterization of Hydrolysis Lignin-Based Epoxy Resins. *Ind. Crops Prod.* **2016**, *91*, 295–301.
- (33) Van De Pas, D. J.; Torr, K. M. Biobased Epoxy Resins from Deconstructed Native Softwood Lignin. *Biomacromolecules* **2017**, *18* (8), 2640–2648.
- (34) Xin, J.; Li, M.; Li, R.; Wolcott, M. P.; Zhang, J. Green Epoxy Resin System Based on Lignin and Tung Oil and Its Application in Epoxy Asphalt. ACS Sustainable Chem. Eng. 2016, 4 (5), 2754–2761.
- (35) Sevastyanova, O.; Helander, M.; Chowdhury, S.; Lange, H.; Wedin, H.; Zhang, L.; Ek, M.; Kadla, J. F.; Crestini, C.; Lindstrom, M. E. Tailoring the molecular and thermo-mechanical properties of kraft lignin by ultrafiltration. *J. Appl. Polym. Sci.* **2014**, *131* (April), 1–11.
- (36) Duval, A.; Vilaplana, F.; Crestini, C.; Lawoko, M. Solvent Screening for the Fractionation of Industrial Kraft Lignin. *Holzforschung* **2016**, 70 (1), 11–20.
- (37) Tagami, A.; Gioia, C.; Lauberts, M.; Budnyak, T.; Moriana, R.; Lindstrom, M. E.; Sevastyanova, O. Industrial Crops & Products Solvent Fractionation of Softwood and Hardwood Kraft Lignins for More e Ffi Cient Uses: Compositional, Structural, Thermal, Antioxidant and Adsorption Properties. *Ind. Crops Prod.* **2019**, *129* (November 2018), 123–134.
- (38) Gioia, C.; Lo Re, G.; Lawoko, M.; Berglund, L. Tunable Thermosetting Epoxies Based on Fractionated and Well-Characterized Lignins. *J. Am. Chem. Soc.* **2018**, *140* (11), 4054–4061.
- (39) Jin, F.; Li, X.; Park, S. Journal of Industrial and Engineering Chemistry Synthesis and Application of Epoxy Resins: A Review. *J. Ind. Eng. Chem.* **2015**, 29, 1–11.
- (40) Crestini, C.; Lange, H.; Sette, M.; Argyropoulos, D. S. On the Structure of Softwood Kraft Lignin. *Green Chem.* **2017**, *19* (17), 4104–4121.
- (41) Gellerstedt, G. G.; Gierer, J.; Reinhammar, B.; Nielsen, P. H. The Reactions of Lignin During Neutral Sulphite Cooking. Part II. *Acta Chem. Scand.* **1968**, 22 (6), 2029–2031.
- (42) Lancefield, C. S.; Wienk, H. J.; Boelens, R.; Weckhuysen, B. M.; Bruijnincx, P. C. A. Identification of a Diagnostic Structural Motif Reveals a New Reaction Intermediate and Condensation Pathway in Kraft Lignin Formation. *Chem. Sci.* **2018**, *9* (30), 6348–6360.

- (43) Burton, B.; Alexander, D.; Klein, H.; Garibay-Vasquez, A.; Pekank, A.; Henkee, C. Epoxy Formulations Using Jeffamine® Polyetheramines. *Huntsman Corp.* **2005**, *1*, 1–103.
- (44) Yu, Z.; Xu, L.; Wei, Y.; Wang, Y.; He, Y.; Xia, Q.; Zhang, X.; Liu, Z. A New Route for the Synthesis of Propylene Oxide from Bio-Glycerol Derivated Propylene Glycol. *Chem. Commun.* **2009**, No. No. 26, 3934–3936.
- (45) Wan, J.; Li, C.; Bu, Z.; Xu, C.; Li, B.; Fan, H. A Comparative Study of Epoxy Resin Cured with a Linear Diamine and a Branched Polyamine. *Chem. Eng. J.* **2012**, *188*, 160–172.
- (46) Ansari, F.; Sjöstedt, A.; Larsson, P. T.; Berglund, L. A.; Wågberg, L. Hierarchical Wood Cellulose Fiber/Epoxy Biocomposites Materials Design of Fiber Porosity and Nanostructure. *Composites, Part A* **2015**, 74, 60–68.
- (47) Giummarella, N.; Lindén, P. A.; Areskogh, D.; Lawoko, M. Fractional Profiling of Kraft Lignin Structure: Unravelling Insights on Lignin Reaction Mechanisms. *ACS Sustainable Chem. Eng.* **2020**, 8 (2), 1112–1120.
- (48) Deng, J.; Liu, X.; Li, C.; Jiang, Y.; Zhu, J. Synthesis and Properties of a Bio-Based Epoxy Resin from 2,5-Furandicarboxylic Acid (FDCA). RSC Adv. 2015, 5 (21), 15930–15939.
- (49) Fox, T. G.; Flory, P. J. Second-Order Transition Temperatures and Related Properties of Polystyrene. I. Influence of Molecular Weight. *J. Appl. Phys.* **1950**, *21*, 581.
- (50) Kelley, S. S.; Ward, T. C.; Rials, T. G.; Glasser, W. G. Engineering Plastics from Lignin. XVII. Effect of Molecular Weight on Polyurethane Film Properties. *J. Appl. Polym. Sci.* **1989**, 37, 2961–2971.