

Figure S1. Raman spectra for the ink various versions of QI.3, applied on filter paper, λ = 750nm

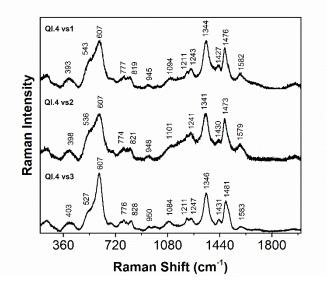


Figure S2. Raman spectra for the ink various versions of QI.4, applied on filter paper, λ = 750nm

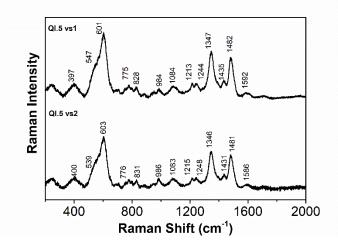


Figure S3. Raman spectra for the ink various versions of QI.5, applied on filter paper, λ = 750nm

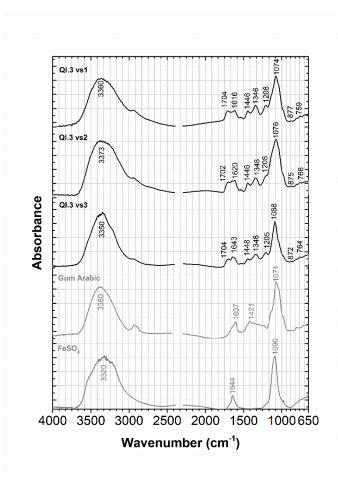


Figure S4. IR spectra for the ink various versions of QI.3.

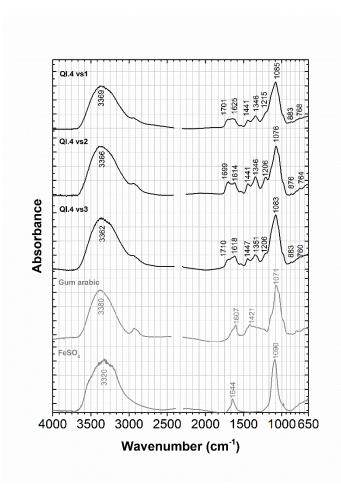


Figure S5. IR spectra for the ink various versions of QI.4.

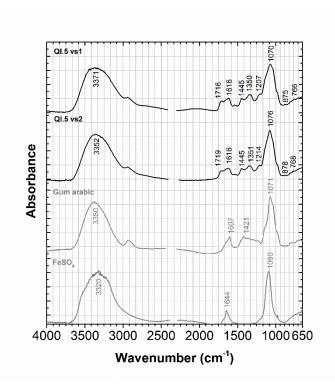


Figure S6. IR spectra for the ink various versions of QI.5.