

Alma Mater Studiorum Università di Bologna
Archivio istituzionale della ricerca

Linear disturbance growth induced by viscous dissipation in Darcy-Bénard convection with throughflow

This is the final peer-reviewed author's accepted manuscript (postprint) of the following publication:

Published Version:

Vayssiere Brandão P., Alves L.S.D.B., Rodriguez D., Barletta A. (2023). Linear disturbance growth induced by viscous dissipation in Darcy-Bénard convection with throughflow. JOURNAL OF FLUID MECHANICS, 974, 1-26 [10.1017/jfm.2023.788].

Availability:

This version is available at: <https://hdl.handle.net/11585/952016> since: 2024-05-23

Published:

DOI: <http://doi.org/10.1017/jfm.2023.788>

Terms of use:

Some rights reserved. The terms and conditions for the reuse of this version of the manuscript are specified in the publishing policy. For all terms of use and more information see the publisher's website.

This item was downloaded from IRIS Università di Bologna (<https://cris.unibo.it/>).
When citing, please refer to the published version.

(Article begins on next page)

Linear disturbance growth induced by viscous dissipation in Darcy-Bénard convection with throughflow

P. V. Bandão², L. S. de B. Alves^{1†}, D. Rodríguez³ and A. Barletta²

¹Department of Mechanical Engineering, Universidade Federal Fluminense, Niterói-RJ, Brazil

²Department of Industrial Engineering, Alma Mater Studiorum Università di Bologna, Bologna, Italy

³Universidad Politécnica de Madrid, ETSIAE-UPM, Plaza del Cardenal Cisneros 3, 28040 Madrid, Spain.

(Received xx; revised xx; accepted xx)

Modal and non-modal linear stability analyses are employed to investigate the effect of internal and external heating on disturbance temporal growth for the Darcy-Bénard convection with throughflow. A matrix forming approach is employed for both purposes, where the generalized eigenvalue problem is built using the Generalized Integral Transform Technique. Although the disturbances equations are not self-adjoint, the non-modal analysis indicates that there is no transient growth. Hence, any disturbance growth in time must be induced by modal mechanisms. An absolute instability analysis reveals that viscous dissipation has a destabilizing effect and introduces new modes that are eventually destabilized by increasing the Péclet number. Beyond critical values of the Péclet number, where codimension-two absolutely unstable points exist, these modes become more unstable than the classical mode found in the absence of viscous dissipation, which is stabilized by an increasing Péclet number. This internal heating mechanism generated by viscous dissipation is so strong at high enough Péclet numbers that instability becomes possible through heating from above.

Key words: mixed convection; thermal instability; non-modal stability; transient decay; modal instability; asymptotic growth

1. Introduction

Transition from stability to instability in fluid flows is a subject widely explored in the literature. Bénard (1901) was among the first to study it experimentally when he observed the appearance of convection cells in a thin layer of fluid after heating it from below beyond a certain critical temperature difference. The first explanation for this phenomenon was proposed by Rayleigh (1916), who used a linear stability analysis to introduce buoyancy as the driving mechanism, which is the reason why this became known as the Rayleigh-Bénard problem. Many decades later, however, Pearson (1958) also used linear stability analysis to propose a second explanation. He pointed out that the small film thickness employed by Lord Rayleigh essentially renders buoyancy effects negligible and, in turn, promotes surface tension gradients as the driving mechanism.

† Email address for correspondence: lsbalves@id.uff.br

The natural convection described by the Rayleigh-Bénard problem also occurs in a fluid saturated porous medium, in which case it is known as the Darcy-Bénard problem. Horton & Rogers Jr (1945) as well as Lapwood (1948) were the first to investigate its linear instability. Prats (1966) was the first to extend it to include a horizontal throughflow and, hence, to consider mixed convection.

The above mentioned studies focus on the asymptotic behavior of individual normal modes in either time or space. This eigenvalue, or modal, based description is the traditional way linear stability analyses have been performed (Chandrasekhar 1961; Drazin & Reid 1981). Some key developments, however, have appeared since then. When the disturbance is local, i.e. it does not vary in the direction of the longitudinal flow, at least in an approximate sense, convective and absolute instability concepts took over the previous temporal/spatial understanding (Huerre & Monkewitz 1990). When the disturbance is no longer local, parabolized stability (Herbert 1997) and global stability (Theofilis 2011) concepts can be employed. Adjoint equations (Luchini & Bottaro 2014) also deserve special mention, since they have been connected to absolute instability in both discrete (Lesshafft & Marquet 2010) and continuous (Alves *et al.* 2019) senses. Many of these techniques have been applied to both natural and mixed convection in porous media. Most cases focus on convective instabilities (Nield & Bejan 2006), but there have been some recent attempts to investigate absolute instabilities as well (Barletta 2019; Barletta *et al.* 2020; Schuabb *et al.* 2020).

On the other hand, the short time/space behavior of superposed normal modes can also be relevant. This non-modal description is key in explaining transition in modally stable flows under subcritical conditions (Schmid 2007). In general, Rayleigh-Bénard type problems are self-adjoint and non-modal growth is not possible. This can change, however, in the presence of throughflow. Biau & Bottaro (2004) studied the effect of stable thermal stratification in shear flows whereas Sameen & Govindarajan (2007) studied the effect of wall heating in channel flows from the perspective of both modal and non-modal linear growth. Finally, Jerome *et al.* (2012) studied non-modal growth in both Rayleigh-Bénard-Poiseuille and Rayleigh-Bénard-Couette problems. In the context of porous media flows, only a few studies have dealt with the non-modal linear growth of disturbances, but they focused on density-driven instability (Rapaka *et al.* 2008, 2009).

One of the main goals of the present paper is to fill this gap, investigating modal as well as non-modal mechanisms for linear disturbance temporal growth that might exist for flows in porous media. Another goal is to do so while also considering the influence of viscous dissipation effects, often neglected due to their small magnitude. Gebhart (1962) has identified, however, the parametric conditions under which viscous dissipation can be relevant for natural convection in pure fluids. Furthermore, mixed convection renders viscous dissipation effects even more important due to the added forced component. In the context of porous media, the former was shown to be true by Nakayama & Pop (1989), where Murthy (1998) extended this study to show that this is also true for the latter. According to Gebhart (1962), viscous dissipation effects can be dominant in many scenarios. He mentioned processes under a strong gravitational field (e.g. on larger planets), devices operating at high rotative speeds (e.g. internal cooling of turbine blades) as well as processes with large characteristic lengths (e.g. geophysical flows). Nield (2000) included particle bed nuclear reactors among possible interesting applications. Furthermore, Magyari *et al.* (2005) pointed out that many natural convection processes could be qualitatively altered by viscous dissipation effects even when they appear negligible. The characteristic dimensionless parameter quantifying the strength of the viscous dissipation effect for buoyant flows is today known as Gebhart number, Ge , which can be interpreted as the ratio between the kinetic energy of the flow and the heat

transferred to the fluid (Gebhart 1962). Gebhart (1962) and, after him, Turcotte *et al.* (1974) were the first to propose it, although they did so using a different name, i.e., the dissipation number. Nevertheless, they showed that such a parameter is usually small, but can achieve order unity under the aforementioned scenarios.

The effect of viscous dissipation on the onset of instability for several mixed convection problems in porous media was investigated in a series of studies. Barletta *et al.* (2009a) and Storesletten & Barletta (2009) were the first to study the particular case where the internal heating generated by viscous dissipation is the sole cause of destabilization. In their studies, no additional thermal forcing was imposed either internally or externally, namely through the walls or otherwise. The combined effect of internal heating through viscous dissipation and external heating through different thermal boundary conditions was studied by Barletta & Storesletten (2010) as well as Barletta *et al.* (2010) and Nield *et al.* (2011). Nield & Barletta (2010) also explored two different models for the viscous dissipation effect. Viscous dissipation effects on non-Darcy models for flows in porous media were explored by Barletta *et al.* (2009b) and Barletta *et al.* (2011b) whereas on thermal non-equilibrium, heterogeneity and visco-elastic fluid models were explored by Barletta & Celli (2011), Barletta *et al.* (2011a) and Alves *et al.* (2014), respectively. Roy & Murthy (2015) investigated the Soret effect on the double diffusive convection, where the convection is occurring just by means of viscous dissipation effects. Roy & Murthy (2017) studied the influence of viscous heating on the transition to instability induced by an inclined temperature gradient. More recent, Barletta & Mulone (2021) have showed that the classical problem studied by Horton & Rogers Jr (1945) and Lapwood (1948), in the presence of viscous dissipation, is conditionally stable from a nonlinear point of view.

These studies show that the presence of viscous dissipation has a significant impact on the onset of instability for flows in porous media when compared to the classical scenario where this effect is absent (Prats 1966). For instance, throughflow destabilizes the onset of instability in the presence of viscous dissipation but it has no effect on this onset in the absence of viscous dissipation. This destabilizing role of the viscous dissipation effects on the transition to convective instability appears also in the case of buoyant flows in clear fluids, as it was demonstrated by Requilé *et al.* (2020) in their study. The transition from convective to absolute instability, on the other hand, is stabilized by throughflow in the absence of viscous dissipation (Hirata & Ouarzazi 2010). This is due to the fact that disturbances require more thermal energy from the base flow to be able to propagate upstream as the throughflow becomes stronger. The same is not true in the presence of viscous dissipation, although this is not yet entirely clear in this case (Brandão *et al.* 2014).

This literature review shows that linear disturbance temporal growth for convective porous media flows is not yet fully understood from an asymptotic (modal) perspective in the presence of viscous dissipation. Furthermore, this is not understood at all from a transient (non-modal) perspective, with or without viscous dissipation. Hence, the present paper explores both issues in detail in an attempt to fill these gaps. This is done here by investigating the possibility of transient disturbance growth, first by looking at eigenvector orthogonality, and then by performing a non-modal stability analysis based on optimal initial conditions. Then, an absolute instability analysis is performed in order to understand the time asymptotic disturbance behavior. Section 2 shows the mathematical formulation of the physical problem, as well as the derivation of the linear disturbance equations. Section 3 shows the methodologies considered here to solve the eigenvalue problem, and also the particular issues of the non-modal and modal analyses. Section 4 discusses the results while in Section 5 addresses the most relevant conclusions. Finally,

the reader can find a convergence analysis in Appendix A and more details about the eigenvector matrix analysis in Appendix B.

2. Mathematical formulation

Fluid flow through a horizontal porous channel with a vertical temperature gradient induced by external heating from below and an internal heating induced by viscous dissipation is considered. The channel walls, located at $z = 0, 1$, are assumed impermeable with prescribed temperatures, where the lower boundary is hotter than the upper one. Momentum transfer is modeled by Darcy's law, where thermal equilibrium is assumed between solid and fluid phases for the local energy balance equation. Furthermore, viscous dissipation is taken into account and the Oberbeck-Boussinesq approximation is assumed valid. Therefore, the governing equations of the present problem can be written as

$$\nabla \cdot \mathbf{u} = 0 \quad , \quad (2.1)$$

$$\mathbf{u} = RaT \hat{\mathbf{k}} - \nabla P \quad \text{and} \quad (2.2)$$

$$\frac{\partial T}{\partial t} + \mathbf{u} \cdot \nabla T = \nabla^2 T + \frac{Ge}{Ra} \mathbf{u} \cdot \mathbf{u} \quad , \quad (2.3)$$

which is subject to the boundary conditions

$$w = 0 \quad \text{and} \quad T = 1 \quad \text{at} \quad z = 0 \quad \text{and} \quad (2.4)$$

$$w = 0 \quad \text{and} \quad T = 0 \quad \text{at} \quad z = 1 \quad , \quad (2.5)$$

where the following dimensionless quantities are employed

$$\mathbf{u} = \frac{\mathbf{u}^*}{\chi^*/h^*} \quad , \quad \mathbf{x} = \frac{\mathbf{x}^*}{h^*} \quad , \quad t = \frac{t^*}{\sigma h^{*2}/\chi^*} \quad , \quad (2.6)$$

$$P = \frac{P^*}{\mu^* \chi^*/\kappa^*} \quad \text{and} \quad T = \frac{T^* - T_0^*}{T_h^* - T_0^*} \quad , \quad (2.7)$$

leading to the following definitions for the Rayleigh, Gebhart and Péclet numbers,

$$Ra = \frac{\rho^* g^* \beta^* (T_0^* - T_h^*) \kappa^* h^*}{\mu^* \chi^*} \quad , \quad Ge = \frac{g^* \beta^* h^*}{c^*} \quad \text{and} \quad Pe = \frac{u_0^* h^*}{\chi^*} \quad , \quad (2.8)$$

where the superscript asterisk denotes a dimensional quantity. In particular, h^* is the distance between channel walls, $\mathbf{u}^* = \{u^*, v^*, w^*\}$ is the velocity vector, $\mathbf{x}^* = \{x^*, y^*, z^*\}$ is the coordinate vector, μ^* is the dynamic viscosity, κ^* is the permeability, t^* is the time coordinate, T^* is the temperature, ρ^* is the fluid density at the reference temperature T_0^* , c^* is the specific heat of the fluid, χ^* is the effective thermal diffusivity, P^* is the gauge pressure with respect to the hydrostatic pressure, g^* is the gravity acceleration and β^* is the fluid thermal expansion coefficient. Furthermore, σ is the dimensionless ratio between the volumetric heat capacity of the saturated porous medium and $\rho_h^* c^*$. Finally, the lower wall temperature is T_h^* , the upper wall temperature is T_0^* and the uniform streamwise velocity is u_0^* .

2.1. Asymptotic expansion

The first step employed here to study the aforementioned problem is to assume an asymptotic expansion can be used to decompose its dependent variables as

$$\mathbf{u}(x, y, z, t) = \mathbf{u}_b(z) + \epsilon \mathbf{u}_d(x, y, z, t) + O(\epsilon^2) \quad , \quad (2.9)$$

$$T(x, y, z, t) = T_b(z) + \epsilon T_d(x, y, z, t) + O(\epsilon^2) \quad \text{and} \quad (2.10)$$

$$P(x, y, z, t) = P_b(z) + \epsilon P_d(x, y, z, t) + O(\epsilon^2) \quad , \quad (2.11)$$

where the subscripts b and d stand for base flow and disturbances, respectively, while ϵ represents a dimensionless disturbance amplitude parameter. Two key assumptions are implicit to this expansion. First, z is the only inhomogeneous coordinate. This implies that the base flow can be written as a steady-state that depends on z alone. Second, disturbance amplitudes are small, i.e. $\epsilon \ll 1$. This implies that all nonlinear terms, represented by the $O(\epsilon^2)$ terms, are negligible.

2.2. Base flow

Equations (2.1)–(2.5) have such a steady-state and it is given by

$$\mathbf{u}_b(Z) = \{Pe, 0, 0\} \quad , \quad (2.12)$$

$$T_b(z) = 1 - z + \frac{GePe^2}{2Ra}(1 - z)z \quad \text{and} \quad (2.13)$$

$$P_b(x, z) = P_0 - Pe x + \frac{Ra}{2}(2 - z)z + \frac{GePe^2}{12}(3 - 2z)z^2 \quad , \quad (2.14)$$

where P_0 is a reference pressure. Two things are worth noting about the effect of viscous dissipation on this steady-state. First, it can only act in the presence of throughflow ($Pe \neq 0$), because the steady-state is a rest state otherwise. Second, it can create a stable temperature stratification near the hot wall, but only when the throughflow is strong enough ($Pe \gg 1$). Finally, the steady pressure field is nonlocal, i.e. it has a linear dependence on the x coordinate. However, only the pressure gradient appears in the governing equations. Hence, this steady pressure gradient depends on z alone, where its component in the x direction is constant and responsible for the generation of a steady streamwise throughflow.

2.3. Linear disturbances

Substituting Eqs. (2.9)–(2.11) into Eqs. (2.1)–(2.5), cancelling out the $O(\epsilon^0)$ steady terms and neglecting the $O(\epsilon^2)$ nonlinear terms, leaves the $O(\epsilon)$ linear terms that form the linear and homogeneous disturbance equations

$$\nabla \cdot \mathbf{u}_d = 0 \quad , \quad (2.15)$$

$$\mathbf{u}_d = RaT_d \hat{\mathbf{k}} - \nabla P_d \quad \text{and} \quad (2.16)$$

$$\frac{\partial T_d}{\partial t} + \mathbf{u}_b \cdot \nabla T_d + \mathbf{u}_d \cdot \nabla T_b = \nabla^2 T_d + 2 \frac{Ge}{Ra} \mathbf{u}_b \cdot \mathbf{u}_d \quad , \quad (2.17)$$

which is subject to the linear and homogeneous boundary conditions

$$w_d = T_d = 0 \quad \text{at} \quad z = 0 \quad \text{and} \quad (2.18)$$

$$w_d = T_d = 0 \quad \text{at} \quad z = 1 \quad , \quad (2.19)$$

where viscous dissipation has a direct effect on the linear disturbances through the last term in Eq. (2.17) when $Ge > 0$, besides the indirect one through the base flow.

Disturbances are further assumed to behave as normal modes in the homogeneous directions, namely x , y and with respect to time t . In other words,

$$\{\mathbf{u}_d, T_d, P_d\} = \{\hat{\mathbf{u}}(z), \hat{T}(z), \hat{P}(z)\} \exp[i(\alpha x + \beta y - \omega t)] + \text{c.c.} \quad , \quad (2.20)$$

where c.c. stands for complex conjugate. Furthermore, α and β are the streamwise and spanwise complex wave numbers, respectively. Their real parts can be used to calculate the real wave lengths whereas their imaginary parts are the spatial damping rates. Finally, ω is the complex angular frequency. Its real part is the real angular frequency whereas its imaginary part is the temporal growth rate.

Substituting Eq. (2.20) for the normal modes into Eqs. (2.15)–(2.19) for the linear disturbances leads to the differential eigenvalue problem

$$i \alpha \hat{u}(z) + i \beta \hat{v}(z) + \hat{w}'(z) = 0 \quad , \quad (2.21)$$

$$i \alpha \hat{P}(z) + \hat{u}(z) = 0 \quad , \quad i \beta \hat{P}(z) + \hat{v}(z) = 0 \quad , \quad \hat{P}'(z) + \hat{w}(z) = Ra \hat{T}(z) \quad , \quad (2.22)$$

$$i (Pe \alpha - \omega) \hat{T}(z) + T_b'(z) \hat{w}(z) = \hat{T}''(z) - (\alpha^2 + \beta^2) \hat{T}(z) + 2 \frac{Ge Pe}{Ra} \hat{u}(z) \quad , \quad (2.23)$$

which is subject to the following normal mode boundary conditions

$$\hat{w} = \hat{T} = 0 \quad \text{at} \quad z = 0 \quad , \quad (2.24)$$

$$\hat{w} = \hat{T} = 0 \quad \text{at} \quad z = 1 \quad . \quad (2.25)$$

It is convenient to rearrange this system into a single ordinary differential equation, which can be written in terms of the normal disturbance velocity as follows

$$\hat{w}''''(z) - i (Pe \alpha - 2 i (\alpha^2 + \beta^2) - \omega) \hat{w}''(z) - 2 i \alpha Ge Pe \hat{w}'(z) + (\alpha^2 + \beta^2)(i Pe \alpha + (\alpha^2 + \beta^2) - i \omega + Ra T_b'(z) - Ge Ra T_b(z) + Ge P_b'(z)) \hat{w}(z) = 0, \quad (2.26)$$

which is a fourth-order ordinary differential equation. Hence, it requires two additional boundary conditions. They can be obtained from the relation between temperature and normal velocity disturbances, derived from Eqs. (2.21) and (2.22) and given by

$$\hat{T}(z) = \frac{(\alpha^2 + \beta^2) \hat{w}(z) - \hat{w}''(z)}{Ra(\alpha^2 + \beta^2)} \quad , \quad (2.27)$$

and, hence, Eq. (2.26) is subject to the following boundary conditions

$$\hat{w} = 0 \quad \text{and} \quad \hat{w}'' = 0 \quad \text{at} \quad z = 0 \quad , \quad (2.28)$$

$$\hat{w} = 0 \quad \text{and} \quad \hat{w}'' = 0 \quad \text{at} \quad z = 1 \quad . \quad (2.29)$$

3. Analysis methodology

Equation (2.26) and its boundary conditions (2.28) and (2.29) is solved here using a matrix forming approach. It transforms the ordinary differential equation into a system of algebraic equations that is recast as a generalized eigenvalue problem. The main difference between modal and non-modal analyses lies on which information they extract from this eigensystem to model linear disturbance growth. On one hand, a modal analysis evaluates the eigenvalues of the generalized eigenvalue problem. On the other hand, a non-modal analysis evaluates their respective eigenvectors. When doing so, the former models the behavior of a single disturbance, in the case of convective instability, and of a disturbance

wavepacket, in the case of absolute instability. On the same token, the latter models the behavior of superposed disturbances.

One consequence of this process is that a modal analysis provides the time asymptotic behavior of linear disturbances. In the case of a convectively unstable flow, an excitation source is capable of promoting the spatial growth of the targeted disturbance downstream of its location. In the case of an absolutely unstable flow, a disturbance present in the initial condition grows spatially both downstream and upstream of its original location. In other words, the former displays the extrinsic dynamics typical of a noise amplifier whereas the latter displays the intrinsic dynamics typical of an oscillator. Another consequence of this process is that a non-modal analysis provides initial transient behavior induced by weighted disturbance superposition. Commonly known as transient growth, it can predict a temporary disturbance superposition energy growth even when each individual disturbance being superposed is time asymptotically stable. All the steps employed by each approach to the eigenvalue problem are described next.

3.1. Integral transform pair

A truncated series solution for the vertical velocity disturbance is first proposed in the form of the inverse function

$$\hat{w}(z) = \sum_{m=1}^{N_t} \tilde{w}_m \tilde{\psi}_m(z) \quad , \quad (3.1)$$

where the number of terms N_t in this summation series must be chosen high enough to guarantee a user prescribed tolerance.

The orthogonal basis function is obtained from

$$\psi_m''''(z) = \lambda_m^4 \psi_m(z) \quad , \quad (3.2)$$

which is a Sturm-Liouville type problem subject to boundary conditions

$$\psi_m = \psi_m'' = 0 \quad \text{at} \quad z = 0 \quad \text{and} \quad (3.3)$$

$$\psi_m = \psi_m'' = 0 \quad \text{at} \quad z = 1 \quad . \quad (3.4)$$

One can then define the orthonormal basis function

$$\tilde{\psi}_m(z) = \frac{\psi_m(z)}{\sqrt{N_m}} = -\frac{\sinh(\lambda_m) \sin(\lambda_m z)}{\sqrt{N_m}} \quad , \quad (3.5)$$

which satisfies the normalized versions of Eqs. (3.2) and (3.3), as well as eigenvalues

$$\lambda_m = m\pi \quad , \quad (3.6)$$

which allows Eq. (3.5) to also satisfy the normalized version of Eq. (3.4), where the normalization function is defined as

$$N_m = \frac{\cos(2\lambda_m) + \cosh(2\lambda_m)}{4} - \frac{1}{2} \quad , \quad (3.7)$$

in order to guarantee Eq. (3.5) is orthonormal, i.e.

$$\int_0^1 \tilde{\psi}_m(z) \tilde{\psi}_n(z) dz = \delta_{m,n} \quad , \quad (3.8)$$

where $\delta_{m,n}$ is the Kronecker delta.

Finally, multiplying Eq. (3.1) by the orthonormal eigenfunction in Eq. (3.5), integrating

the result over the domain length and using Eq. (3.8) leads to

$$\tilde{w}_m = \int_0^1 \tilde{\psi}_m(z) \hat{w}(z) dz \quad , \quad (3.9)$$

which defines the integral transformed vertical velocity disturbance.

3.2. Matrix forming

The procedure that transformed Eq. (3.1) into Eq. (3.9) can be applied to Eq. (2.26) as well. In other words, multiplying it by the orthonormal eigenfunction, integrating the result over the domain length and using the orthonormality condition leads to

$$\begin{aligned} & \int_0^1 \tilde{\psi}_m(z) \hat{w}''''(z) dz - i (Pe \alpha - 2i(\alpha^2 + \beta^2) - \omega) \int_0^1 \tilde{\psi}_m(z) \hat{w}''(z) dz - \\ & 2i \alpha Ge Pe \int_0^1 \tilde{\psi}_m(z) \hat{w}'(z) dz - (\alpha^2 + \beta^2) Ge Pe^2 \int_0^1 z \tilde{\psi}_m(z) \hat{w}(z) dz + \\ & \frac{1}{2}(\alpha^2 + \beta^2) \left(Ge Pe^2 + 2i (Pe \alpha - \omega - i(\alpha^2 + \beta^2 - Ra)) \right) \int_0^1 \tilde{\psi}_m(z) \hat{w}(z) dz = 0 \quad , \end{aligned} \quad (3.10)$$

where the first term can be further simplified to yield

$$\int_0^1 \tilde{\psi}_m(z) \hat{w}''''(z) dz = \int_0^1 \tilde{\psi}_m''''(z) \hat{w}(z) dz = \lambda_m^4 \int_0^1 \tilde{\psi}_m(z) \hat{w}(z) dz = \lambda_m^4 \tilde{w}_m \quad , \quad (3.11)$$

after using the boundary conditions in Eqs. (2.28), (2.29), (3.3) and (3.4) when integrating by parts, Eq. (3.2) to eliminate the eigenfunction derivative and Eq. (3.9). Equation (3.10) now can be simplified using Eq. (3.11) above, as well as the inverse / transform pair given by Eqs. (3.1) and (3.9), respectively, to yield

$$\sum_{n=1}^{N_t} A_{m,n} \hat{w}_n = 0 \quad \text{or} \quad \mathcal{A} \cdot \hat{\mathbf{w}} = 0 \quad , \quad (3.12)$$

where the coefficients $A_{m,n}$ of the matrix \mathcal{A} formed are defined as

$$\begin{aligned} A_{m,n} = & \left(\lambda_m^4 + \frac{1}{2}(\alpha^2 + \beta^2) \left(Ge Pe^2 + 2i (Pe \alpha - \omega - i(\alpha^2 + \beta^2 - Ra)) \right) \right) \delta_{m,n} \\ & - (\alpha^2 + \beta^2) Ge Pe^2 A_{m,n}^{(1)} - 2i \alpha Ge Pe A_{m,n}^{(2)} - i (Pe \alpha - 2i(\alpha^2 + \beta^2) - \omega) A_{m,n}^{(3)} \quad , \end{aligned} \quad (3.13)$$

which depends on the integral transformed coefficient matrices

$$A_{m,n}^{(1)} = \int_0^1 z \hat{\psi}_m(z) \tilde{\psi}_n(z) dz \quad , \quad (3.14)$$

$$A_{m,n}^{(2)} = \int_0^1 \hat{\psi}_m(z) \tilde{\psi}_n'(z) dz \quad \text{and} \quad (3.15)$$

$$A_{m,n}^{(3)} = \int_0^1 \hat{\psi}_m(z) \tilde{\psi}_n''(z) dz \quad , \quad (3.16)$$

whose integrals can be obtained analytically.

3.3. Non-modal analysis

Extending the inner product between two functions $u(z)$ and $v(z)$ used earlier to define the real orthogonal eigenfunctions in Eq. (3.8) towards complex functions, i.e.

$$\langle u, v \rangle = \int_0^1 u v^* dz \quad , \quad (3.17)$$

where $*$ denotes complex conjugate, enables one to write

$$\langle Lw, \xi \rangle = \langle w, \mathcal{L}\xi \rangle \quad , \quad (3.18)$$

which defines ξ , the adjoint of w . In the above integral relation, L is the linear operator associated with Eq. (2.26) and, hence, \mathcal{L} is the respective adjoint linear operator. It is obtained using integration by parts to derive the r.h.s. of Eq. (3.18) from its l.h.s. while imposing appropriate boundary conditions to maintain homogeneity. Doing so, yields

$$\begin{aligned} & \hat{\xi}''''(z) - i \{Pe \alpha - 2i(\alpha^2 + \beta^2) - \omega\} \hat{\xi}''(z) + 2i \alpha Ge Pe \hat{\xi}'(z) \\ & + (\alpha^2 + \beta^2) \{i Pe \alpha + (\alpha^2 + \beta^2) - i \omega + Ra T_b'(z)\} \hat{\xi}(z) = 0 \quad , \end{aligned} \quad (3.19)$$

which means operators L and \mathcal{L} are identical, except for their third term having opposite signs. In other words, Eq. (2.26) is no longer self-adjoint when both viscous dissipation ($Ge > 0$) and throughflow ($Pe > 0$) are present. This implies that transient growth is indeed possible.

In order to quantify transient growth, an energy metric must be defined. The most common choice for incompressible isothermal flows is the kinetic energy. Otherwise, when temperature gradients become relevant, one can use instead

$$E(t) = \int_0^1 \left(\sigma(|\hat{u}|^2 + |\hat{v}|^2 + |\hat{w}|^2) + \gamma|\hat{T}|^2 \right) dz \quad , \quad (3.20)$$

where σ and γ are arbitrary positive scalars. Nevertheless, it is always possible to prescribe one of the constants, e.g. $\sigma = 1$, since only relative growth measures are important. Furthermore, even though γ has a quantitative impact on the energy metric, such an impact is usually not significant (Hanifi *et al.* 1996; Biau & Bottaro 2004; Sameen & Govindarajan 2007). The same lack of sensitivity with respect to γ was noticed in the present problem, so the results shown here use $\gamma = 1$ as well. Finally, the inner product defined in Eq. (3.17) can be associated with an energy norm as follows

$$E(t) = \langle \mathbf{q}, \mathbf{q} \rangle = \|\mathbf{q}(z, t)\|_E^2 \quad , \quad (3.21)$$

where $\mathbf{q}(z, t) = \{\hat{u}, \hat{v}, \hat{w}, \hat{T}\}^{tr}$ and superscript tr represents the transpose.

It is now possible to define the gain as

$$G(t) = \max_{\mathbf{q}_0 \neq 0} \left(\frac{E(t)}{E(0)} \right) = \max_{\mathbf{q}_0 \neq 0} \frac{\|\mathbf{q}(z, t)\|_E^2}{\|\mathbf{q}(z, 0)\|_E^2} \quad , \quad (3.22)$$

which represents the maximum possible growth at a given time t over all possible initial conditions $\mathbf{q}_0 = \mathbf{q}(0)$. The state vector \mathbf{q} defined as a linear combination of infinite eigenvectors. However, this infinite summation has to be truncated for numerical reasons. Hence, the state vector \mathbf{q} must be approximated by

$$\mathbf{q}(z, t) \simeq \tilde{\mathbf{q}}_i(z) k_i(t) \quad , \quad (3.23)$$

using Einstein summation notation for a repeated index, where $i = 1, 2, 3, \dots, N$, with N characterizing the truncation of the infinite summation. Furthermore, $k_i(t) = k_i(0)e^{-i\omega_i t}$ represents the weight of each eigenvector $\tilde{\mathbf{q}}_i$ on the final composition of the state vector

\mathbf{q} , as well as the time evolution of each eigenvector $\tilde{\mathbf{q}}_i$ given by its associated eigenvalue ω_i . Substituting Eq. (3.23) into Eq. (3.21) yields

$$\begin{aligned} \|\mathbf{q}(z, t)\|_E^2 &= \int \mathbf{q}^*(z, t) \mathbf{q}(z, t) dz = \int (\tilde{\mathbf{q}}_j^*(z) k_j^*(t)) (\tilde{\mathbf{q}}_k(z) k_k(t)) dz \\ &= k_j^*(t) M_{j,k} k_k(t) = \mathbf{k}^*(t) \mathbf{M} \mathbf{k}(t) \quad , \end{aligned} \quad (3.24)$$

where the matrix \mathbf{M} coefficients are given by

$$M_{j,k} = \int \tilde{\mathbf{q}}_j^*(z) \tilde{\mathbf{q}}_k(z) dz \quad , \quad (3.25)$$

and $\mathbf{k} = \{k_1, k_2, \dots, k_N\}$. Since \mathbf{M} is a positive definite Hermitian matrix, it can be decomposed as $\mathbf{M} = \mathbf{F}^\dagger \mathbf{F}$, where \mathbf{F}^\dagger is the adjoint (conjugate transpose) of \mathbf{F} . It is possible to transform the energy norm in Eq. (3.21) into

$$\|\mathbf{q}(z, t)\|_E^2 = \mathbf{k}^*(t) \mathbf{M} \mathbf{k}(t) = \mathbf{k}^*(t) \mathbf{F}^\dagger \mathbf{F} \mathbf{k}(t) = \|\mathbf{F} \mathbf{k}(t)\|_2^2 \quad , \quad (3.26)$$

namely an Euclidean norm, leads to the new expression for the gain

$$G(t) = \max_{\mathbf{k}_0 \neq 0} \frac{\|\mathbf{F} \mathbf{k}(t)\|_2^2}{\|\mathbf{F} \mathbf{k}(0)\|_2^2} = \max_{\mathbf{k}_0 \neq 0} \frac{\|\mathbf{F} \Lambda \mathbf{k}(0)\|_2^2}{\|\mathbf{F} \mathbf{k}(0)\|_2^2} = \max_{\mathbf{k}_0 \neq 0} \frac{\|\mathbf{F} \Lambda \mathbf{F}^{-1} \mathbf{F} \mathbf{k}(0)\|_2^2}{\|\mathbf{F} \mathbf{k}(0)\|_2^2}, \quad (3.27)$$

where $\mathbf{k}_0 = \mathbf{k}(0)$ and $\Lambda = \text{diag}(e^{-i\omega_1 t}, e^{-i\omega_2 t}, \dots, e^{-i\omega_N t})$. Hence, the gain can be optimized over all initial conditions at each time t by solving the matrix norm

$$G(t) = \|\mathbf{F} \Lambda \mathbf{F}^{-1}\|_2^2 \quad , \quad (3.28)$$

where the superscript -1 means inverse. In other words, Eq. (3.28) provides the maximum energy growth at a given time t for any given pair α and β . An important feature of the formula given by (3.28), is that it can be easily determined by means of a singular value decomposition (SVD), as it is always true for the Euclidean norm of a matrix. If this gain is large enough for a given initial disturbance amplitude, it will likely trigger a subcritical transition towards a more complex flow pattern.

Since the eigenvectors become orthogonal in the absence of viscous dissipation and throughflow, it is interesting to note that Eq. (3.28) reduces to

$$G(t) = \|\Lambda\|_2^2 = e^{2\text{Im}[\omega]_{\max} t} \quad , \quad (3.29)$$

because \mathbf{M} and \mathbf{F} become diagonal matrices, where $\text{Im}[\omega]_{\max}$ is the imaginary part of the least stable (or most unstable) eigenvalue.

3.4. Absolute instability analysis

In order to identify the transition to absolute instability, one must investigate the behaviour of a disturbance wavepacket in the limit of very large times ($t \rightarrow \infty$). If the analysis is restricted to a two-dimensional wavepacket, one must evaluate an integral on α over a path γ , which coincides with the infinite real domain $\alpha \in (-\infty, \infty)$. Its temporal behaviour for $t \rightarrow \infty$ can be given by the largest growth rate on the saddle point of ω on α_0 ($\partial\omega/\partial\alpha = 0$ at $\alpha = \alpha_0$). This conclusion comes from the steepest-descent approximation, which requires the wavepacket to be holomorphic and the paths γ , coincident to the real axis of α , and γ^* , crossing the saddle point α_0 , to be homotopic. In other words, it must be possible to continuously deform γ into γ^* in order to apply this approximation. As already pointed out by Barletta (2019), if there are multiple saddle points α_0 , the steepest-descent approximation just keeps those with largest $\text{Im}[\omega]$. In the case such saddle points share the same value of $\text{Im}[\omega]$, their contributions have to be

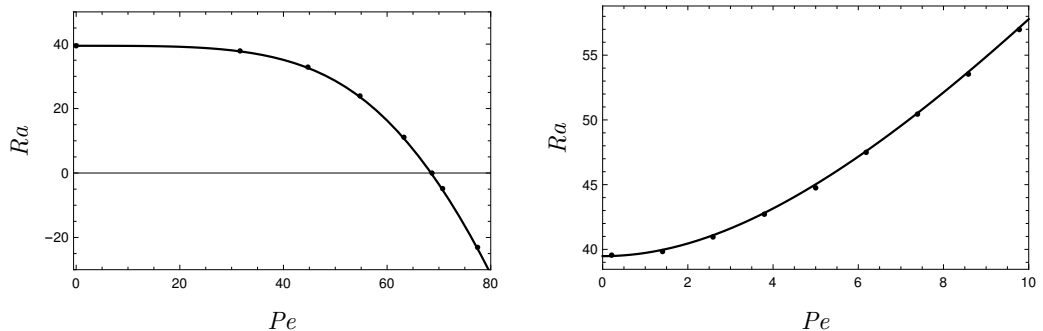


FIGURE 1. Critical Rayleigh number for the onset of convective (left) and absolute (right) instability as a function of the Péclet number when $Ge = 0.1$ and 0.0 , respectively. Lines represent current results whereas points represent results from the literature for the former (Nield *et al.* 2011) and latter (Hirata & Ouarzazi 2010) cases, respectively.

summed up in order to apply the steepest-descent approximation. The aforementioned considerations are based on a two-dimensional wavepacket. However, as pointed out by Brevdo (1991), the same should be true for three-dimensional wavepackets, namely the asymptotic behaviour of the wavepacket can be given by looking at $\text{Im}[\omega]$ on the saddle points of ω on α_0 ($\partial\omega/\partial\alpha = 0$ at $\alpha = \alpha_0$) and β_0 ($\partial\omega/\partial\beta = 0$ at $\beta = \beta_0$).

Identifying the transition to absolute instability can be computationally quite intensive when employing classical techniques, e.g. finding the steepest descent curve or verifying the collision criterion, unless saddle points can be cheaply calculated *a priori* (Alves *et al.* 2019). In the present case, this can be done by applying the zero group velocity conditions to the dispersion relation, coupling it with auxiliary dispersion relations that can identify saddle points. They are, however, a necessary but not sufficient condition for absolute instability. Once these points have been found, one must either obtain a steepest descent curve or verify the collision criterion in order to make sure they are in fact pinching points (Barletta 2019).

In order to find the aforementioned saddle points, one must first note that Eq. (3.12) only has nontrivial solutions when

$$\det(\mathcal{A}) = 0 \quad , \quad (3.30)$$

for a fixed value of N_t . This equation is in fact the dispersion relation for this problem. It must then be coupled with the additional equations

$$\frac{\partial \det(\mathcal{A})}{\partial \alpha} = 0 \quad \text{and} \quad \frac{\partial \det(\mathcal{A})}{\partial \beta} = 0 \quad , \quad (3.31)$$

respectively restricted by the zero group velocity conditions

$$\frac{\partial \omega}{\partial \alpha} = 0 \quad \text{and} \quad \frac{\partial \omega}{\partial \beta} = 0 \quad , \quad (3.32)$$

to provide the auxiliary dispersion relations for this problem. Together, they form a set of three complex equations that yields the saddle points in the complex α and β planes and their complex frequency ω for a set of prescribed control parameter values. The reader is referred to recent in depth reviews for more information about absolute instability calculations (Alves *et al.* 2019; Barletta 2019).

4. Results and discussion

4.1. Code verification

Before modal and non-modal linear stability analyses are employed to investigate the effects of viscous dissipation on the asymptotic and transient disturbance growth in time, respectively, the codes developed for these analyses are verified under four different scenarios. The first two involve the modal onset of (convective) instability. In the absence of viscous dissipation, which is the first scenario, the present model reduces to the classical problem originally solved by Prats (1966). Furthermore, the classical critical Rayleigh number for the onset of instability when $Pe = 0$, i.e. $Ra = 4\pi^2$, is recovered even when truncating Eq. (3.12) with $N_t = 1$. This simplified dispersion relation is given by $4\beta(2i\pi^2 - iRa - \alpha Pe + 2i(\alpha^2 + \beta^2) + \omega) = 0$ when $Pe \neq 0$, which suggests that (convective) instability first appears with $\beta = 0$ unless $\omega = \alpha Pe$, since $\alpha_i = \beta_i = \omega_i = 0$. Numerical evaluations of the converged ($N_t \gg 1$) dispersion relation indicate that this is indeed the case. It turns out this is also true in the presence of viscous dissipation, which is the second scenario. Figure 1 (left) shows the critical Rayleigh number for the onset of (convective) instability as a function of the Péclet number obtained from the present code (line) when $Ge = 0.1$ and from Nield *et al.* (2011) (points). There is a very good agreement between both sets of results. The third scenario considered for verification purposes is the modal onset of absolute instability in the absence of viscous dissipation. Figure 1 (right) shows the critical Rayleigh number for the onset of absolute instability as a function of the Péclet number obtained from the present code (line) when $Ge = 0.0$ and from Hirata & Quarzazi (2010) (points). Once again, a very good agreement is observed between both sets of results. Furthermore, this onset also occurs for $\beta = 0$. The fourth and final verification scenario considers non-modal growth. Since direct and adjoint linear disturbance governing Eqs. (2.26) and (3.19) are identical in the absence of viscous dissipation, i.e. when $Ge = 0$, transient growth cannot occur. Figure 2 compares the gain temporal behavior calculated from both modal (red dashed) and non-modal (black dotted) analyses for $Pe = 100$, $Ra = 39$, $\alpha = \pi$ and $\beta = 0$ when $Ge = 0$. It shows that both are essentially identical as well as monotonic, indicating that transient growth indeed does not occur. Finally, summation series convergence studies are presented in the appendix.

4.2. Transient disturbance growth

Non-modal growth in the presence of viscous dissipation is considered next. Since direct and adjoint linear disturbance governing Eqs. (2.26) and (3.19) are not identical when $Ge > 0$ and $Pe > 0$, transient growth is possible. Gain calculations under several different parametric conditions, however, do not reveal any significant transient growth. Figure 3 provides evidence in favor of this claim by showing the modal (red dashed) and non-modal (black dotted) gains for the particular cases where $Pe = 200$, $Ra = -800$ and $Ge = 0.1$ with $\alpha = 1, 2, 3$ and 4 . It is worth to note that $\alpha = 1, 2, 3$ represent modally stable cases, while $\alpha = 4$ represents a modally unstable one. Differences between modal and non-modal results are barely noticeable. The condition number of the eigenvector matrix can quantify this trend, since this number is equal to one (infinity) when the eigenvectors are orthogonal (parallel). Present calculations show that its value is indeed one when $Ge = 0$ and remains at $\mathcal{O}(1)$ when $Ge > 0$. Table 1 provides similar evidence through the condition number of the eigenvector matrix for different Rayleigh, Péclet and streamwise wave numbers when $Ge = 0.1$. Even though the aforementioned results were obtained for $\beta = 0$, the same trends were observed for nonzero β as well. Hence, one can conclude that transient growth is not relevant in this problem.

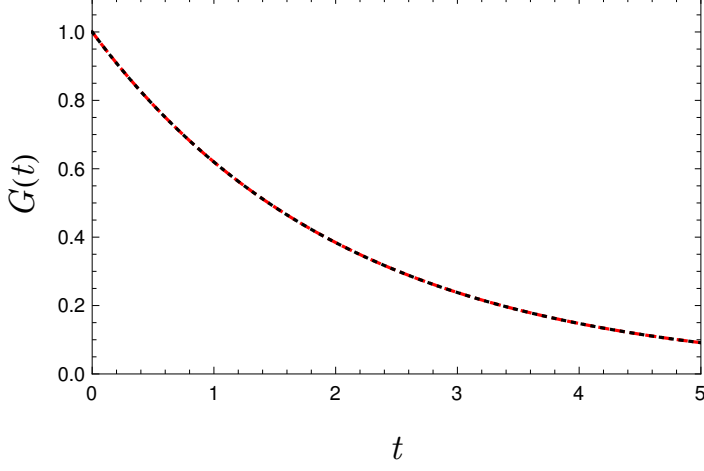


FIGURE 2. Gain as a function of time for $Pe = 100$, $Ra = 39$, $\alpha = \pi$, $\beta = 0$ and $Ge = 0$, obtained from both modal (red dashed) and non-modal (black dotted) analyses.

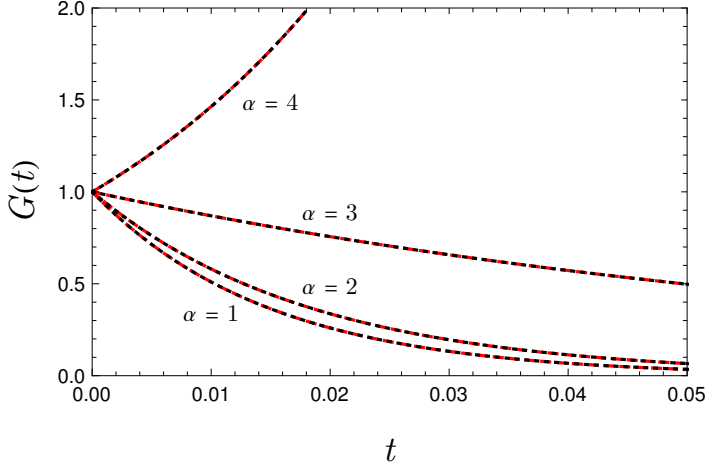


FIGURE 3. Gain vs time for $Pe = 200$, $Ra = -800$ and $Ge = 0.1$ for different α with $\beta = 0$, obtained from both modal (red dashed) and non-modal (black dotted) analyses.

$Pe = 10$					$Pe = 200$			
Ra	$\alpha = 1$	$\alpha = 2$	$\alpha = 3$	$\alpha = 4$	$\alpha = 1$	$\alpha = 2$	$\alpha = 3$	$\alpha = 4$
-800	1.04904	1.02566	1.01611	1.01520	2.69633	2.19485	2.42773	2.55025
-200	1.02394	1.06748	1.03055	1.02861	2.24688	2.80835	2.48812	2.45103
0	1.01321	1.02227	1.02632	1.02685	2.08672	3.02338	2.96000	2.77367
10	1.01293	1.02095	1.02410	1.02438	2.07947	3.00730	3.01136	2.85965
30	1.01240	1.01875	1.02070	1.02068	2.06514	2.97036	3.11125	3.05687
500	1.00651	1.00616	1.00588	1.00570	1.78297	2.28230	2.53791	2.68726

TABLE 1. Condition number of the eigenvector matrix for $\beta = 0$ and $Ge = 0.1$

4.3. Asymptotic disturbance growth

4.3.1. Without internal heating

Since transient growth cannot induce a disturbance amplitude increase in time that is strong enough to cause a transition from stability to instability, the only other known linear mechanism that can do so is asymptotic growth. Hence, this section presents results regarding the influence of viscous dissipation on the transition from convective to absolute instability. The onset of the former has been investigated for mixed convection within a porous medium in the presence of viscous dissipation (Nield *et al.* 2011) but the onset of the latter has only been investigated for this problem in the absence of viscous dissipation (Hirata & Ouarzazi 2010). Nevertheless, before doing so, it is important to review some key aspects of this asymptotic growth when $Ge = 0$. Figure 4 (left) shows the critical Rayleigh numbers for the onset of convective (dashed line) and absolute (solid line) instability as a function of the Péclet number obtained using the present code. The former is Péclet independent, as expected. The latter, on the other hand, shows that an increasing Péclet number has a stabilizing effect. This is a typical result (Barletta 2019). More energy must be provided to the wave packet for it to overcome a convectively stronger base flow and propagate upstream, which is obtained from the external heat source by increasing the Rayleigh number. Figure 4 (right) shows the collision criterion for the particular case with $Pe = 50$, showing that the saddle point found using Eqs. (3.30) to (3.32) is indeed a pinching point. Although not shown here, the same trends were observed at several other Péclet numbers. Hence, there is enough evidence supporting the claim that all saddle points shown in Fig. 4 (left) are indeed pinching points. Two final remarks deserve special mention for their relevance to subsequent results. First, extensive numerical simulations found no additional saddle points competing for the role of a pinching point. Second, all pinching points found have $\beta = 0$.

4.3.2. With internal heating: small Péclet numbers

The influence of viscous dissipation on the asymptotic disturbance behavior is now discussed, focussing first on small Péclet numbers, namely $Pe \leq 50$. Table 2 presents critical Rayleigh number, real frequency and complex wave number for a few given Péclet and Gebhart numbers at the onset of absolute instability. On one hand, throughflow still has a stabilizing effect on the transition to absolute instability in the presence of viscous dissipation. On the other hand, viscous dissipation has a destabilizing effect on this transition in the presence of throughflow. This is due to the fact that it acts as an internal heating mechanism and, hence, less external heating is required. Further insight can be gained using Eq. (3.13). According to this equation, throughflow effects are approximately $O(Pe)$ whereas viscous dissipation effects are approximately $O(Ge Pe^2)$, which explains why viscous dissipation effects only become relevant at large Ge for these moderate Pe . Such a dimensional analysis also indicates that throughflow will eventually have a destabilizing effect when it is large enough.

Before proceeding any further, it is important to remind the reader about the Gebhart number magnitude. In most engineering applications, $Ge \ll 1$. However, it is possible to reach $Ge \sim O(1)$ in some geophysical flows. This is the reason why such a range was used in Tab. 2. Nevertheless, for the purposes of the present study, $Ge = 0.1$ is assumed to be a reasonable upper bound in the following discussion.

4.3.3. With internal heating: large Péclet numbers

Focus is now switched to a larger Péclet number range, i.e. $50 \leq Pe \leq 450$. It is important to remind the reader that the Péclet number is the product of the Prandtl and

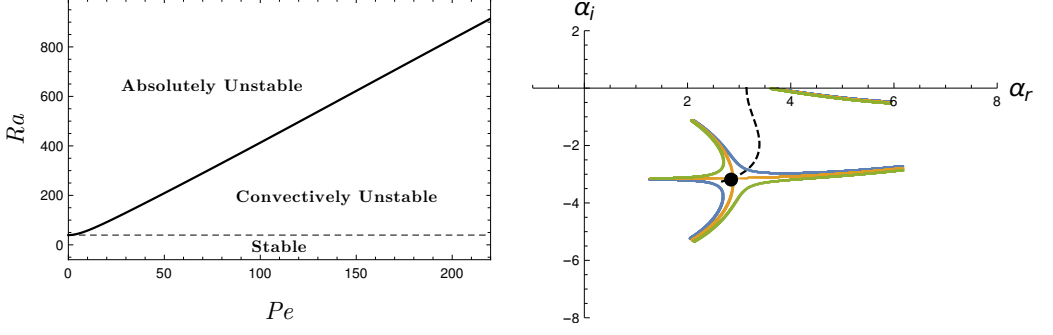


FIGURE 4. (left) Critical Rayleigh numbers for the onset of convective (dashed line) and absolute (solid line) instability as a function of the Péclet number for $\beta = 0$ and $Ge = 0$. (right) Collision criterion (color curves) just before (blue), at (orange) and just after (green) the pinching point (large dot) for $\beta = 0$, $Ge = 0$, $Pe = 50$ and $\omega_i = 0$, where $(\alpha_r, \alpha_i) = (2.88674, -3.12176)$, where dashed line represents steepest ascent path followed by the pinching point since the onset of convective instability.

	Ge	Ra	ω_r	α_r	α_i
$Pe = 10$	0	57.80357033	36.29466889	3.392971033	-1.892998861
	0.00001	57.80357033	36.29466889	3.392971033	-1.892998861
	0.001	57.80356821	36.29466952	3.392971068	-1.892998943
	0.1	57.78233868	36.30100884	3.393320799	-1.893823540
	1	55.67720847	36.92610796	3.429577153	-1.975442770
$Pe = 20$	0	91.95276822	80.58388204	3.244755359	-2.683080910
	0.00001	91.95276822	80.58388204	3.244755359	-2.683080910
	0.001	91.95276001	80.58389979	3.244755329	-2.683081935
	0.1	91.87048609	80.76161896	3.244443972	-2.693351530
	1	81.76338060	101.9319733	2.475389669	-4.286565488
$Pe = 30$	0	129.9473274	126.7509511	3.066056433	-2.955662038
	0.00001	129.9473274	126.7509511	3.066056433	-2.955662038
	0.001	129.9473189	126.7510369	3.066055558	-2.955664635
	0.1	129.8603359	127.6096349	3.057207133	-2.981686401
	1	122.5620252	221.1465073	1.462549752	-4.088359361
$Pe = 40$	0	169.0025765	173.2616599	2.955699944	-3.066023330
	0.00001	169.0025765	173.2616599	2.955699944	-3.066023330
	0.001	169.0025829	173.2618972	2.955697625	-3.066027740
	0.1	169.0531819	175.6356171	2.932236053	-3.110094807
	1	164.5281883	384.3249026	1.093322115	-4.080419332
$Pe = 50$	0	208.4410434	219.8576838	2.886746703	-3.121762192
	0.00001	208.4410434	219.8576838	2.886746703	-3.121762192
	0.001	208.4410878	219.8581883	2.886742459	-3.121768676
	0.1	208.8296192	224.8917744	2.843900004	-3.186302224
	1	206.1932311	591.8241623	0.8791537033	-4.084421801

TABLE 2. Throughflow (Pe) and viscous dissipation (Ge) influence on the transition to absolute instability ($\omega_i = 0$).

Reynolds numbers. Since the former can have quite high values even for moderate values of the latter, such a large Péclet number range is indeed not uncommon. Furthermore, the influence of viscous dissipation on the time asymptotic disturbance behavior will be discussed in detail from this point for $Ge = 0.1$, which has already been established as a reasonable upper bound for this parameter. Nevertheless, the disturbance behavior at smaller Ge values will be summarized at the end of this subsection.

Figure 5 shows the onsets of convective (small dashed line) and absolute (solid line) instabilities over the aforementioned (Ge, Pe) parametric region, where three different saddle points (long dashed lines) compete of the role of pinching point. Their respective collision criterions (solid lines) are provided in Fig. 6 for the six (Pe, Ra) critical points (red dots) shown in Fig. 5. The paths taken by all three saddle points in the complex streamwise wave number plane as the Péclet number varies between $0 \leq Pe \leq 450$ are also shown (non-solid lines) in Fig. 6. As already illustrated in Fig. 1, it is important to note that the onset of convective instability is always destabilized by throughflow, so much so that the flow becomes convectively unstable even when heated from above for $Pe \geq 68.6575$ (Nield *et al.* 2011). The effect of throughflow on the onset of absolute instability, on the other hand, is significantly less straightforward. A single downstream propagating branch α^+ is involved in the collision that forms the pinching point for all Péclet numbers within $0 \leq Pe \leq 450$. This collision, however, occurs against one of three different upstream propagating branches, namely α_1^- , α_2^- and α_3^- , within the same Péclet number range. Consider first scenario (a) from Figs. 5 and 6. This particular pinching point is formed by a collision between branches α^+ and α_1^- and called here mode 1. The other two saddle points are formed by collisions between upstream propagating branches and, hence, do not have any physical meaning. Mode 1 is the same transition mechanism observed in the absence of viscous dissipation, as shown in Fig. 4, where the latter two saddle points do not exist. A similar transition mechanism is observed in scenario (b) from Figs. 5 and 6. A further increase in the throughflow magnitude to $Pe = 206.2$, however, leads to the emergence of a new transition mechanism. Scenario (c) from Figs. 5 and 6 show a co-dimension two point where the traditional (convection dominated) and novel (viscous dissipation dominated) saddle points are equally unstable. In other words, branch α^+ collides simultaneously with branches α_1^- and α_2^- . The latter collision, however, is called here mode 2 and is the one that leads to the pinching point at higher throughflow, as shown in scenario (d) from Figs. 5 and 6. Increasing the throughflow even further to $Pe \simeq 373.2$, on the other hand, leads to a new co-dimension two point, but now between both novel viscous dissipation dominated saddle points, as shown in scenario (e) from Figs. 5 and 6. In other words, branch α^+ collides simultaneously with branches α_2^- and α_3^- . This second viscous dissipation related collision is called here mode 3 and leads to the pinching point at higher throughflow, as shown in scenario (f) from Figs. 5 and 6. There are more viscous dissipation related saddle points, but they only become relevant at higher Gebhart numbers, which are non-physical. Hence, they are not discussed. Finally, it is important to note that a linear stability analysis cannot provide additional information about either co-dimension two points. Under either parametric condition, a nonlinear analysis is required to clarify the dynamical system behavior.

Figures 7 and 8 show the disturbance streamlines and isotherms at the co-dimension two points $Pe \simeq 206.2$ and $\simeq 373.2$, respectively. Dashed (solid) lines stand for negative (positive) values in the streamline plots. Modes 1, 2 and 3 are clearly distinct from one another. Similarly to the typical cell pattern behavior observed in convectively unstable conditions, higher order modes have a larger number of cells. They are concentrated in the downstream end of both figures because all three modes grow in space at the onset of absolute instability. Finally, it is also interesting to note that the cell pattern is closer

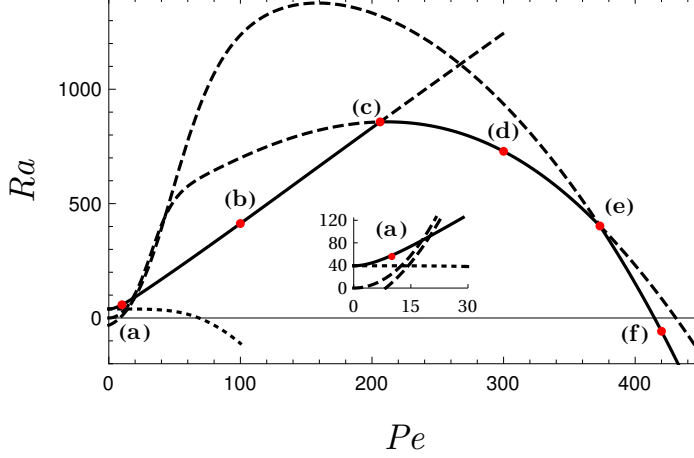


FIGURE 5. Onsets of convective (small dashed line) and absolute instabilities for $Ge = 0.1$ and $Pe \leq 450$, showing saddle points (long dashed lines) competing for the role of pinching point (solid line). Red dots labelled (a) to (f) are evaluated at the critical points $(Pe, Ra) = (10, 57.7822)$, $(100, 413.001)$, $(206.2, 857.197)$, $(300, 728.532)$, $(373.2, 402.244)$ and $(420, -58.0117)$, respectively.

Ge	Pe	ω_r	α_r	α_i
10^{-6}	4.34466×10^7	4.81994×10^8	1.65043	-7.12735
10^{-5}	4.34466×10^6	4.81993×10^7	1.65043	-7.12735
10^{-4}	4.34463×10^5	4.81982×10^6	1.65042	-7.12738
10^{-3}	4.34431×10^4	4.81873×10^5	1.65026	-7.12759
10^{-2}	4.34116×10^3	4.80784×10^4	1.64871	-7.12967
10^{-1}	4.30897×10^2	4.69781×10^3	1.63212	-7.14877

TABLE 3. Saddle point data at the onset of absolute instability when $Ra = 0$ as a function of the Gebhart number for mode 2.

Ge	Pe	ω_r	α_r	α_i
10^{-6}	4.20583×10^7	4.6462×10^8	2.60535	-8.96112
10^{-5}	4.20583×10^6	4.64618×10^7	2.60536	-8.96112
10^{-4}	4.20577×10^5	4.64600×10^6	2.60548	-8.96109
10^{-3}	4.20524×10^4	4.64422×10^5	2.60674	-8.96078
10^{-2}	4.19987×10^3	4.62646×10^4	2.61944	-8.95770
10^{-1}	4.14651×10^2	4.44953×10^3	2.75945	-8.92633

TABLE 4. Same as Tab. 3 but for mode 3

to horizontal for mode 1 but closer to vertical for mode 3. This is related to the fact that the spatial growth rates are different for each mode, as it can be seen in Fig. 6. While for mode 1, in Fig. 7, it is $\alpha_i = -3.81869$, for mode 2 it is $\alpha_i = -6.65050$. In Fig. 8, it is $\alpha_i = -7.06621$ for mode 2 and $\alpha_i = -8.93637$ for mode 3.

When $Ge = 0.1$, as shown in Fig. 5, the transition from convective to absolute instability for $Pe_C \simeq 414.651$ occurs when $Ra = 0$. This means that transition is

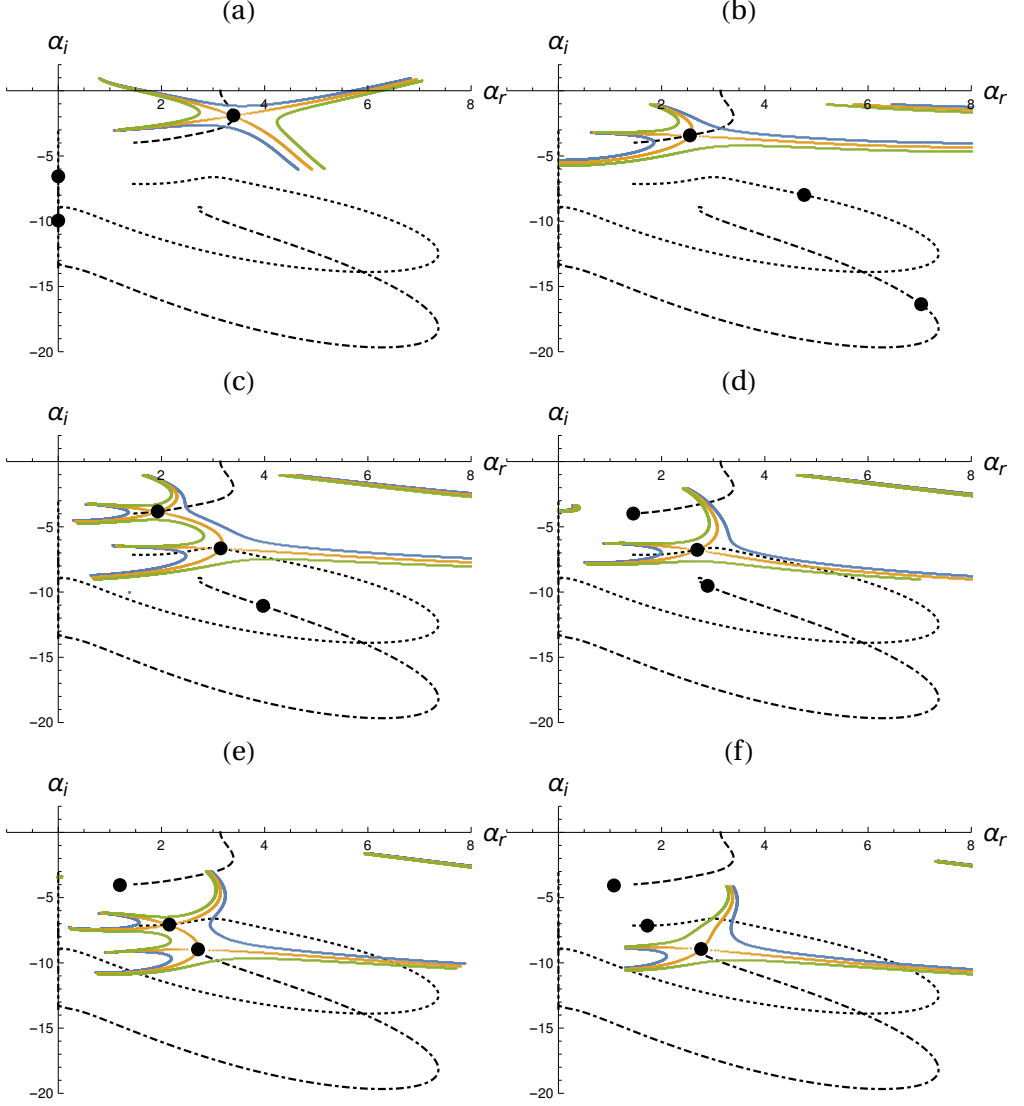


FIGURE 6. Collision checks for the parametric conditions shown in Fig. 5 at (a) $Pe = 10$, where $(\alpha_r, \alpha_i) = (3.39332, -1.89382)$ and (b) $Pe = 100$, between branches α^+ and α_1^- , where $(\alpha_r, \alpha_i) = (2.54770, -3.41712)$, (c) $Pe \simeq 206.2$ between branches α^+ and α_1^- , where $(\alpha_r, \alpha_i) = (1.92771, -3.81869)$ and branches α^+ and α_2^- , where $(\alpha_r, \alpha_i) = (3.14560, -6.65050)$, (d) $Pe = 300$, between branches α^+ and α_2^- , where $(\alpha_r, \alpha_i) = (2.68895, -6.76400)$, (e) $Pe \simeq 373.2$, between branches α^+ and α_2^- , where $(\alpha_r, \alpha_i) = (2.15204, -7.06621)$, and branches α^+ and α_3^- , where $(\alpha_r, \alpha_i) = (2.70854, -8.96509)$, and (f) $Pe = 420$, between branches α^+ and α_3^- , where $(\alpha_r, \alpha_i) = (2.76478, -8.93637)$. The non-solid curves represent the paths taken by each saddle point (i.e. modes 1, 2 and 3) as the Péclet number varies.

induced by internal heating alone, i.e. without external heating. In other words, viscous dissipation alone, without the influence of buoyancy effects, is responsible for the onset of absolute instability. Furthermore, when $Pe \geq Pe_C$, absolute instability occurs even in the presence of negative Rayleigh numbers. Under these conditions, a stable temperature stratification would be induced with $Ge = 0$. Hence, the internal heating mechanism

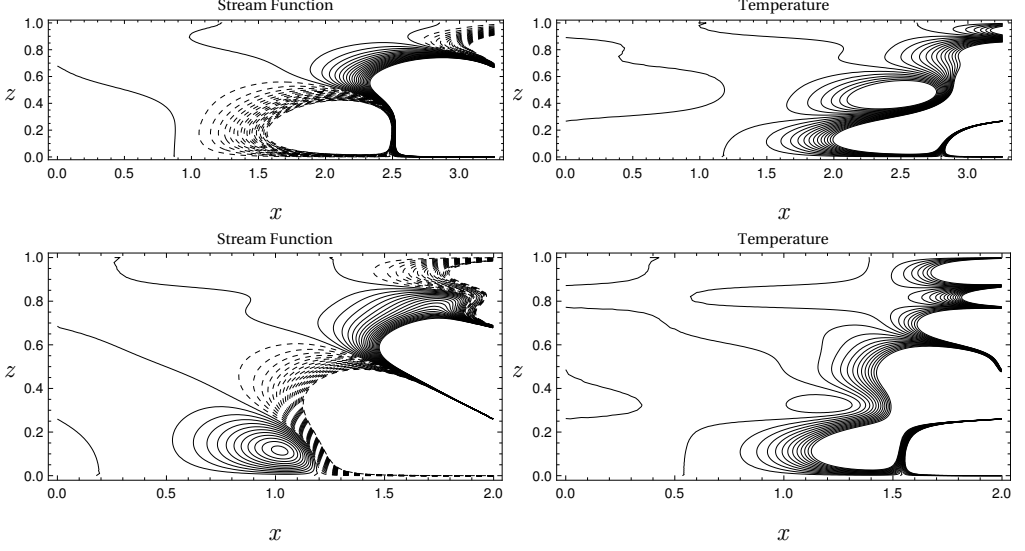


FIGURE 7. Stream function (left) and temperature (right) isolines for modes 1 (top) and 2 (bottom) at $Pe \simeq 206.2$, i.e. at the first co-dimension two point.

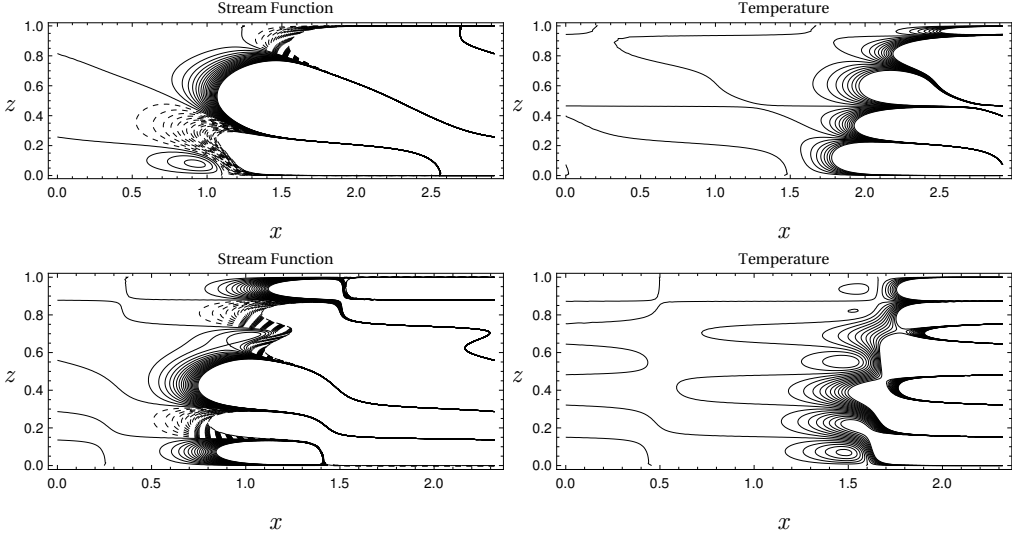


FIGURE 8. Stream function (left) and temperature (right) isolines for modes 2 (top) and 3 (bottom) at $Pe \simeq 373.2$, i.e. at the second co-dimension two point.

created by viscous dissipation is capable of inducing transition even in the presence of the stabilizing external heating mechanism created by buoyancy. It turns out this critical Péclet number is induced by mode 3 and depends on the Gebhart number according to $Pe_C \simeq 41.9479/Ge$, since the mode 2 dependence is given by $Pe_C \simeq 43.3805/Ge$. Both correlations were obtained using nonlinear regression based on the data provided in Tabs. 3 and 4, which also provides eigenvalues. The standard errors of both parameters are 2.32605×10^{-3} and 1.35113×10^{-3} , respectively. These correlations imply that $Pe_C \rightarrow \infty(0)$ when $Ge \rightarrow 0(\infty)$, which is expected since more (less) throughflow is required to make viscous dissipation important when the Gebhart number decreases

(increases). Finally, this correlation also implies that the qualitative trends shown in Figs. 5 to 8 would be the same for different Gebhart numbers, although occurring at different Rayleigh and Péclet numbers, which has been confirmed but is not shown.

5. Conclusions

The present paper investigates the appearance of natural convection, as induced by temporal disturbance growth, in the otherwise forced convection in porous media. At any given throughflow (Péclet number), instability could be induced by internal (Gebhart number) and/or external (Rayleigh number) heating. Both modal (asymptotic) and non-modal (transient) linear mechanisms are considered. A matrix forming approach based on a continuous spectral method is employed to solve the differential eigenvalue problem. On one hand, the modal analysis was performed using the dispersion relation obtained from the determinant of the resulting matrix. Auxiliary dispersion relations were then obtained by applying the zero group velocity conditions to verify the possibility of modal growth in time through absolute instability. On the other hand, the non-modal analysis was performed using both the SVD of this matrix as well as the condition number of the respective eigenvector matrix. They allowed us to verify the possibility of transient growth. The major findings of our study are summarized below:

- In the absence of viscous dissipation, i.e. when the Gebhart number is zero, the differential eigenvalue problem is self-adjoint. However, this is no longer true for positive Gebhart numbers. Hence, non-modal growth is possible.
- Non-modal growth was found negligible for a wide range of Péclet, Gebhart and Rayleigh numbers. Hence, it is possible to infer that there is no transient growth. This is true for two and three-dimensional disturbances.
- In the absence of internal heating, modal growth does occur for strong enough external heating, although throughflow has a stabilizing effect. In the presence of internal heat, however, this is only true for a weak enough throughflow.
- For a strong enough throughflow, internal heating drives modal growth, where throughflow has a destabilizing effect. Absolute instability is possible even in the absence of external heating, i.e. zero Rayleigh numbers.
- For even stronger throughflows, internal heating is capable of inducing modal growth even without external heating. In other words, absolute instability occurs for negative Rayleigh numbers.
- In both cases mentioned above, two different internal heating modes can control the modal growth, where one depends on the throughflow strength.
- Different modes experiment the transition to absolute instability in the range of throughflow studied here. For small values of Pe mode 1 dominates the transition. For $Pe \simeq 206.2$ the dominant mode switches from mode 1 to mode 2. For $Pe \simeq 373.2$ the dominant mode switches from mode 2 to mode 3.
- Viscous dissipation effects are responsible for the appearance of modes 2 and 3. It seems that for $Pe > 206.2$ such effects become dominant over external heating for the onset of absolute instability.
- Transverse modes are responsible for all modal growths discussed here. This is true when either internal or external heating acts as the dominant mechanism.

Current research is simulating the fully nonlinear system of governing equations to investigate both co-dimension two points, which mark the switch between external and internal heating dominated absolute instabilities, as well as the switch between both internal heating dominated absolute instabilities, as throughflow increases. Furthermore, the possibility of a spatial non-modal growth is also being investigated.

Acknowledgements

The authors would like to thank the Brazilian funding agency CAPES for the masters (at UFF) and doctorate (at UniBo) fellowships provided to the first author, which allowed the development of this work.

Declaration of Interests

The authors report no conflict of interest.

Appendix A

This appendix contains GITT summation series convergence results for the modal analysis. Table 5 shows the saddle point at $Pe = 300$ and $Ge = 0$ converging as the number of terms in the series increases. A single term is enough to converge these results essentially because the matrix formed by (3.13) becomes diagonal, i.e. the coefficients given by (3.13) become decoupled.

Tables 6, 7 and 8 are equivalent to Tab. 5 but for $Ge = 0.1$ and three different values of Pe , namely $Pe = 200, 300$ and 400 , respectively. Comparing Tabs. 5 and 6 shows that a larger number of terms is required for convergence, which is caused by the stability problem no longer being diagonal due to the use of a positive Gebhart number. In addition, comparing Tabs. 6, 7 and 8 shows that a larger Péclet number slows down convergence, which is caused by the orthogonal basis function used in the integral transformation being diffusive in nature.

Appendix B

This appendix contains a description of the eigenvector matrix construction as well as the condition number convergence. The eigenvectors are constructed based on integral transformation (3.1), where \tilde{w}_m comes from the solution of the integral transformed eigenvalue problem. To construct a matrix in which the columns are the eigenvectors it is necessary to transform the continuous dependence on z into a discrete one. In that way one can have a matrix in which the columns are the eigenvectors, and the rows represent the z dependence of each one. The number of columns and rows are related with the number of terms used in the summation series truncation and the points used in the discretization, respectively. Here, the discretization of the z component is based on a uniform grid spacing, which is given by $1/N_z$, where N_z is the number of points used by the discretization. The condition number calculations are then based on the condition number definition for a generic matrix A , namely

$$cond(A) = \|A\| \|A^+\|, \quad (B1)$$

where A^+ is the pseudo-inverse of A . Tables 9 and 10 show the condition number convergence in terms of N_t and N_z .

The convergence of the non-modal results is assumed, based on both modal and eigenvector matrix condition number convergence. In other words, it is considered here that the transient growth analysis is convergent because both eigenvector and eigenvalue calculations are convergent.

REFERENCES

N_t	Ra	ω_r	α_r	α_i	β_r	β_i
1	805.84995	919.50910	2.6831710	-3.2447120	0	0
2	805.84995	919.50910	2.6831710	-3.2447120	0	0
3	805.84995	919.50910	2.6831710	-3.2447120	0	0

TABLE 5. Saddle point summation series convergence for $Ge = 0$ and $Pe = 200$.

N_t	Ra	ω_r	α_r	α_i	β_r	β_i
1	805.84995	919.50910	2.6831710	-3.2447120	0	0
2	819.69602	1280.8055	1.8300841	-3.8381616	0	0
3	831.28737	1265.6553	1.9631675	-3.8001185	0	0
4	831.36828	1265.6391	1.9639903	-3.8009264	0	0
5	831.39062	1265.5917	1.9642950	-3.8008643	0	0
6	831.39311	1265.5960	1.9643095	-3.8008681	0	0
7	831.39426	1265.5945	1.9643222	-3.8008643	0	0

TABLE 6. Same as Tab. 5 but for $Ge = 0.1$.

N_t	Ra	ω_r	α_r	α_i	β_r	β_i
1	1204.8158	1385.9714	2.6616176	-3.2548205	0	0
2	354.24122	2100.6746	3.7937650	-5.4170145	0	0
3	796.35942	2812.0059	2.1351767	-6.6559389	0	0
4	729.85690	2681.4706	2.7003349	-6.7492057	0	0
5	728.57243	2681.3077	2.6881397	-6.7641335	0	0
6	728.50986	2681.0557	2.6888642	-6.7638850	0	0
7	728.53277	2681.0481	2.6889544	-6.7639994	0	0

TABLE 7. Same as Tab. 6 but for $Pe = 300$

-
- ALVES, L. S. DE B., HIRATA, S. C., SCHUABB, M. & BARLETTA, A. 2019 Identifying linear absolute instabilities from differential eigenvalue problems using sensitivity analysis. *Journal of Fluid Mechanics* **870**, 941–969.
- ALVES, L. S. DE B., BARLETTA, A., HIRATA, S. & OUARZAZI, M. N. 2014 Effects of viscous dissipation on the convective instability of viscoelastic mixed convection flows in porous media. *International Journal of Heat and Mass Transfer* **70**, 586–598.
- BARLETTA, A. 2019 *Routes to Absolute Instability in Porous Media*. New York: Springer.
- BARLETTA, A. & CELLI, M. 2011 Local thermal non-equilibrium flow with viscous dissipation in a plane horizontal porous layer. *International Journal of Thermal Sciences* **50** (1), 53–60.
- BARLETTA, A., CELLI, M. & ALVES, L. S. DE B. 2020 Wavepacket instability in a rectangular porous channel uniformly heated from below. *International Journal of Heat and Mass Transfer* **147**, 118993.
- BARLETTA, A., CELLI, M. & KUZNETSOV, A. V. 2011a Transverse heterogeneity effects in the dissipation-induced instability of a horizontal porous layer. *Journal of Heat Transfer* **133** (12), 122601.
- BARLETTA, A., CELLI, M. & NIELD, D. A. 2010 Unstably stratified Darcy flow with impressed horizontal temperature gradient, viscous dissipation and asymmetric thermal boundary conditions. *International Journal of Heat and Mass Transfer* **53** (9), 1621–1627.
- BARLETTA, A., CELLI, M. & REES, D. A. S. 2009a The onset of convection in a porous layer induced by viscous dissipation: a linear stability analysis. *International Journal of Heat and Mass Transfer* **52** (1), 337–344.

N_t	Ra	ω_r	α_r	α_i	β
1	1603.8421	1852.4319	2.6509504	-3.2596476	0
2	-280.57751	2838.3252	3.8821172	-5.3232453	0
3	439.16445	4529.0916	1.4700156	-6.5769145	0
4	261.87251	4177.0527	2.0059728	-8.2224511	0
5	150.98768	4221.3669	2.7716122	-8.9152589	0
6	151.78042	4222.4975	2.7401118	-8.9160341	0
7	151.55003	4222.2187	2.7410558	-8.9148381	0

TABLE 8. Same as Tab. 7 but for $Pe = 400$

N_t	$Ra = -500$	$Ra = 10$
2	1.578542192	1.600837310
3	1.935003686	2.010370077
4	2.206965557	2.322938213
5	2.338921606	3.110877145
6	2.388373033	3.010468575
7	2.387284039	3.011361264
8	2.387381751	3.011097911
9	2.387380690	3.011118643
10	2.387390999	3.011101956

TABLE 9. Condition number convergence for $Ge = 0.1$, $Pe = 200$, $\alpha = 3$ and $N_z = 10$.

N_z	$Ra = -500$	$Ra = 10$
5	1.954485218	1.972713310
10	2.387284039	3.011361264
15	2.387284039	3.011361264
20	2.387284039	3.011361264

TABLE 10. Same as Tab. 9 but for $N_t = 7$.

-
- BARLETTA, A., CELLI, M. & REES, D. A. S. 2009*b* Darcy–Forchheimer flow with viscous dissipation in a horizontal porous layer: onset of convective instabilities. *Journal of Heat Transfer* **131** (7), 072602.
- BARLETTA, A. & MULONE, G. 2021 The energy method analysis of the darcy–bénard problem with viscous dissipation. *Continuum Mechanics and Thermodynamics* **33**, 25–33.
- BARLETTA, A., DI SCHIO, E. R. & CELLI, M. 2011*b* Instability and viscous dissipation in the horizontal Brinkman flow through a porous medium. *Transport in Porous Media* **87** (1), 105–119.
- BARLETTA, A. & STORESLETTEN, L. 2010 Viscous dissipation and thermoconvective instabilities in a horizontal porous channel heated from below. *International Journal of Thermal Sciences* **49** (4), 621–630.
- BÉNARD, HENRI 1901 Les tourbillons cellulaires dans une nappe liquide.-méthodes optiques d’observation et d’enregistrement. *Journal de Physique Théorique et Appliquée* **10** (1), 254–266.
- BIAU, D. & BOTTARO, A. 2004 The effect of stable thermal stratification on shear flow stability. *Physics of Fluids* **16** (12), 4742–4745.
- BRANDÃO, P. V., DE B ALVES, L. S. & BARLETTA, A. 2014 Onset of absolute instability induced by viscous dissipation in the Poiseuille-Darcy-Bénard convection of a newtonian fluid. In *Journal of Physics: Conference Series*, , vol. 547, p. 012039. IOP Publishing.

- BREVDO, LEONID 1991 Three-dimensional absolute and convective instabilities, and spatially amplifying waves in parallel shear flows. *Zeitschrift für angewandte Mathematik und Physik ZAMP* **42**, 911–942.
- CHANDRASEKHAR, S. 1961 *Hydrodynamic and Hydromagnetic Stability*. New York, United States: Oxford University Press.
- DRAZIN, P. G. & REID, W. H. 1981 *Hydrodynamic stability*. Cambridge university press.
- GEBHART, B. 1962 Effects of viscous dissipation in natural convection. *Journal of fluid Mechanics* **14** (2), 225–232.
- HANIFI, A., SCHMID, P. J. & HENNINGSON, D. S. 1996 Transient growth in compressible boundary layer flow. *Physics of Fluids* **8** (3), 826–837.
- HERBERT, T. 1997 Parabolized stability equations. *Annual Review of Fluid Mechanics* **29**, 245–283.
- HIRATA, S. C. & OUARAZI, M. N. 2010 Three-dimensional absolute and convective instabilities in mixed convection of a viscoelastic fluid through a porous medium. *Physics Letters A* **374** (26), 2661–2666.
- HORTON, C. W. & ROGERS JR, F. T. 1945 Convection currents in a porous medium. *Journal of Applied Physics* **16** (6), 367–370.
- HUERRE, P. & MONKEWITZ, P. A. 1990 Local and global instabilities in spatially developing flows. *Annual Review of Fluid Mechanics* **22**, 473–537.
- JEROME, J. J. S., CHOMAZ, J.-M. & HUERRE, P. 2012 Transient growth in Rayleigh-Bénard-Poiseuille/Couette convection. *Physics of Fluids* **24** (4), 044103.
- LAPWOOD, E. R. 1948 Convection of a fluid in a porous medium. In *Mathematical Proceedings of the Cambridge Philosophical Society*, , vol. 44, pp. 508–521. Cambridge University Press.
- LESSHAFFT, L. & MARQUET, O. 2010 Optimal velocity and density profiles for the onset of absolute instability in jets. *Journal of Fluid Mechanics* **662**, 398–408.
- LUCHINI, P. & BOTTARO, A. 2014 Adjoint equations in stability analysis. *Annual Review of Fluid Mechanics* **46**, 493–517.
- MAGYARI, E., REES, D. A. S. & KELLER, B. 2005 Effect of viscous dissipation on the flow in fluid saturated porous media. *Handbook of Porous Media* pp. 373–406.
- MURTHY, P. V. S. N. 1998 Thermal dispersion and viscous dissipation effects on non-Darcy mixed convection in a fluid saturated porous medium. *Heat and Mass Transfer* **33** (4), 295–300.
- NAKAYAMA, A. & POP, I. 1989 Free convection over a nonisothermal body in a porous medium with viscous dissipation. *International communications in heat and mass transfer* **16** (2), 173–180.
- NIELD, D. A. 2000 Resolution of a paradox involving viscous dissipation and nonlinear drag in a porous medium. *Transport in Porous Media* **41** (3), 349–357.
- NIELD, D. A. & BARLETTA, A. 2010 Extended Oberbeck–Boussinesq approximation study of convective instabilities in a porous layer with horizontal flow and bottom heating. *International Journal of Heat and Mass Transfer* **53** (4), 577–585.
- NIELD, D. A., BARLETTA, A. & CELLI, M. 2011 The effect of viscous dissipation on the onset of convection in an inclined porous layer. *Journal of fluid mechanics* **679**, 544–558.
- NIELD, D. A. & BEJAN, A. 2006 *Convection in Porous Media*, 3rd edn. New York: Springer.
- PEARSON, J. R. A. 1958 On convection cells induced by surface tension. *Journal of Fluid Mechanics* **4**, 489–500.
- PRATS, M. 1966 The effect of horizontal fluid flow on thermally induced convection currents in porous mediums. *Journal of geophysical research* **71** (20), 4835–4838.
- RAPAKA, S., CHEN, S., PAWAR, R. J., STAUFFER, P. H. & ZHANG, D. 2008 Non-modal growth of perturbations in density-driven convection in porous media. *Journal of Fluid Mechanics* **609**, 285–303.
- RAPAKA, S., PAWAR, R. J., STAUFFER, P. H., ZHANG, D. & CHEN, S. 2009 Onset of convection over a transient base-state in anisotropic and layered porous media. *Journal of Fluid Mechanics* **641**, 227–244.
- RAYLEIGH, L. 1916 Lix. on convection currents in a horizontal layer of fluid, when the higher temperature is on the under side. *The London, Edinburgh, and Dublin Philosophical Magazine and Journal of Science* **32** (192), 529–546.
- REQUILÉ, Y., HIRATA, S. DA C. & OUARAZI, M. N. 2020 Viscous dissipation effects on the

- linear stability of rayleigh-bénard-poiseuille/couette convection. *International Journal of Heat and Mass Transfer* **146**, 118834.
- ROY, K. & MURTHY, P. V. S. N. 2015 Soret effect on the double diffusive convection instability due to viscous dissipation in a horizontal porous channel. *International Journal of Heat and Mass Transfer* **91**, 700–710.
- ROY, K. & MURTHY, P. V. S. N. 2017 Effect of viscous dissipation on the convective instability induced by inclined temperature gradients in a non-darcy porous medium with horizontal throughflow. *Physics of Fluids* **29** (4).
- SAMEEN, A. & GOVINDARAJAN, R. 2007 The effect of wall heating on instability of channel flow. *Journal of Fluid Mechanics* **577**, 417–442.
- SCHMID, P. J. 2007 Nonmodal stability theory. *Annu. Rev. Fluid Mech.* **39**, 129–162.
- SCHUABB, M., ALVES, L. S. DE B. & HIRATA, S. DA C. 2020 Two-and three-dimensional absolute instabilities in a porous medium with inclined temperature gradient and vertical throughflow. *Transport in Porous Media* **132** (1), 135–155.
- STORESLETTEN, L. & BARLETTA, A. 2009 Linear instability of mixed convection of cold water in a porous layer induced by viscous dissipation. *International Journal of Thermal Sciences* **48** (4), 655–664.
- THEOFILIS, V. 2011 Global linear instability. *Annual Review of Fluid Mechanics* **43**, 319–352.
- TURCOTTE, D. L., HSUI, A. T., TORRANCE, K. E. & SCHUBERT, G. 1974 Influence of viscous dissipation on Bénard convection. *Journal of Fluid Mechanics* **64** (2), 369–374.