# Human to Robot Hand Motion Mapping Methods: Review and Classification

Roberto Meattini , Member, IEEE, Raúl Suárez , Senior Member, IEEE, Gianluca Palli , Senior Member, IEEE, and Claudio Melchiorri , Fellow, IEEE

Abstract-In this article, the variety of approaches proposed in the literature to address the problem of mapping human to robot hand motions are summarized and discussed. We particularly attempt to organize under macrocategories the great quantity of presented methods that are often difficult to be seen from a general point of view due to different fields of application, specific use of algorithms, terminology, and declared goals of the mappings. First, a brief historical overview is reported, in order to provide a look on the emergence of the human to robot hand mapping problem as a both conceptual and analytical challenge that is still open nowadays. Thereafter, the survey mainly focuses on a classification of modern mapping methods under the following six categories: direct joint, direct Cartesian, task-oriented, dimensionality reduction based, pose recognition based, and hybrid mappings. For each of these categories, the general view that associates the related reported studies is provided, and representative references are highlighted. Finally, a concluding discussion along with the authors' point of view regarding future desirable trends are reported.

Index Terms—Human hand (HH), motion mapping, robot hand (RH).

## I. INTRODUCTION

HE employment of mapping algorithms in order to replicate human hand (HH) motions into robot hands (RHs) is frequent in several applications. The reasons lie in the advantages of introducing the human cognitive consciousness and physical dexterity in the control process, planning of actions, error supervision/recovery, and learning that can be delegated (totally or partially) to the human operator. The two principal fields in which human to robot hand mapping (HRM) methods are used are teleoperation and learning by demonstration [1].

In teleoperation, data measured from the operator's HH are used to control in real time the motion of an RH. RHs can present

Manuscript received 21 January 2022; revised 4 June 2022; accepted 9 August 2022. Date of publication 21 September 2022; date of current version 5 April 2023. This work was supported in part by the European Commission's Horizon 2020 Framework Programme with the project REMODEL under Grant 870133 and in part by the Spanish Government under Grant PID2020-114819GB-I00. This article was recommended for publication by Associate Editor R. Ozawa and Editor E. Yoshida upon evaluation of the reviewers' comments. (Corresponding author: Roberto Meattini.)

Roberto Meattini, Gianluca Palli, and Claudio Melchiorri are with the Department of Electrical, Electronic, and Information Engineering, University of Bologna, 40126 Bologna, Italy (e-mail: roberto.meattini2@unibo.it; gianluca.palli@unibo.it; claudio.melchiorri@unibo.it).

Raúl Suárez is with the Institut d'Organització i Control de Sistemes Industrials (IOC), Universitat Politècnica de Catalunya, 08028 Barcelona, Spain (e-mail: raul.suarez@upc.edu).

Color versions of one or more figures in this article are available at https://doi.org/10.1109/TRO.2022.3205510.

Digital Object Identifier 10.1109/TRO.2022.3205510

up to 25 degrees of freedom (DOF) (highly anthropomorphic artificial hand), making it difficult for the operator to generate commands for such a high dimensional input space. On the other side, the HH is a natural holder of multi-DOF and multifinger information to reproduce the operator's intent on the RH. The goal is to grasp objects, interact with the environment (e.g., pressing a button) or express intentions by means of gestures [2]. Examples of modern RH teleoperation include the following: robotic arms/hands in space shuttles and on the International Space Station, robots for inspection/repairing of underwater pipes and cables for oil and communication industries, medical robots for microsurgical interventions, wearable assistive robots for human physical training/rehabilitation, manipulation of hazardous materials in chemical and nuclear plants, and other applications including warehousing, agriculture, constructions, and mines [3], [4], [5], [6]. Teleoperation of RHs by HH mapping can apparently seem a straightforward and low-complexity solution to realize highly dexterous behaviors. Unfortunately, despite the advances achieved in the last years, it results from evidence to be a nontrivial problem, both in conceptual and analytical terms [7].

Differently, in learning by demonstration, data collected from the human operator are not used for an online control. Indeed, motion measurements from the HH are exploited as a source of human skill information, used to improve the dexterity and the behavior of autonomous RHs. It can, therefore, be seen as an advanced teaching technique of the robot by the human. Examples of typical applications exploiting learning by demonstration are preshaping and grasp planning for object gripping, optimization of postures for stabilizing manipulation, execution of RH transportation paths and execution of human-like movements [8], [9], [10], [11].

Let us introduce the reference terminology and concepts of the human to robot mapping problem illustrated in Fig. 1. The HRM represents the algorithm that associates available kinematic measurements (KM) of the HH to related kinematic commands (KC) for the RH. The KM are the output of the primary hand (PH) subsystem, which is given by the combination of the HH and the sensing equipment (SE) used to measure HH's motions. Thereafter, the KC generated by the HRM are taken as inputs by the target hand (TH) subsystem, which is composed of a hand controller (HC) translates the commands to motor's references for the RH.

From a general point of view, the root problem of HRM lies in the dissimilarities between the TH and the PH subsystems, since the real HH finger motions cannot be determined in practice. This comes from the difficulties in knowing realistic HH's physical quantities. Phalanx locations and lengths, and inconstant joint rotation centers differ between every operator

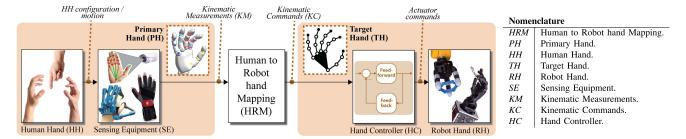


Fig. 1. General scheme of an HRM system (left) and nomenclature (right).

and are de facto not measurable in vivo, except by invasive techniques not applicable for practical purposes (such as implantation of metal markers in the HH's bones followed by radioscopy, tomography, or magnetic resonance [12], [13]). In practice, only noninvasive techniques can be used, such as sensorized gloves, hand exoskeletons, and vision-based systems. This also implies that the HRM quality will be influenced by the limited KM information available from each specific SE. For example, for those approaches that directly estimate HH joint angles or fingertip positions, a model of the HH kinematics must be derived [14] from the KM, making the accuracy of the HH model of paramount importance. A particular consequence of these observations relates with the kinematic dissimilarities between the HH model and the RH geometry. If the RH presents a high level of anthropomorphism [15], then the HRM strategy will be less complex, on the other side, the mapping problem becomes more difficult and undetermined when the RH's level of anthropomorphism decreases. Indeed, in principle, if the HH model is endlessly accurate and the RH kinematics coincides with the one of the HH model, then the mapping will be the identity. However, in real situations, the RH will not have exactly the same kinematics as the HH. This means that, even when the HH model is highly accurate, HH motions cannot be directly replicated on the RH, and some adaptation has to be adopted [11].

It is difficult to design solutions that present predictable behaviors of the TH and are not limited to a small subset of motions/postures. Several works have attempted to define and guarantee a correct HRM in such terms. Two fundamental subproblems can be identified as follows: i) a meaningful and accurate measurement of the HH by the SE and ii) the design of an HRM algorithm in order to obtain a proper motion imitation by the TH. In this review, we will not focus on the former subproblem, which is addressed principally by sensorized gloves (e.g., [16], [17], [18], [19], [20]), hand exoskeletons (e.g., [21]), and vision systems (e.g., [9], [22], [23], [24], [25], [26]), but on the second subproblem that does not have a general solution yet. In particular, we review literature approaches for the HRM problem in terms of positional transformations. The design of the SE, devices for force feedback and the consideration of dynamics-related aspects are outside the scope of this survey. Furthermore, relatively recent approaches based on biological signals allow teleoperation by means of neural-consistent lowdimensional input subspaces, such as electromyography-based controls [27], [28], [29], but we will not focus on this kind of works/aspects. Note that the mapping problem arises also in the control of wearable supernumerary robotic fingers [30], [31], [32], although in this article, we put our focus specifically on RHs. Another important aspect regards also the mapping of the

human arm, along with the HRM. Although a comprehensive literature review on human-to-robot arm mapping is outside the scope of this survey, we report, in the tables related to the different mapping methods, whether a mapping of the arm was realized in the considered work, and how this was performed. Indeed, for certain systems/applications, the HRM alone is not adequate, and also the arm needs to be mapped; at the same time, some HRM could be extended also for the mapping of the arm.

A great number of different approaches are reported in the literature to address the HRM problem. In such a prolific research branch, ways of approaching the problem, terminology, and a general view on the state-of-the-art are partially blurred. This is due to the overlapping of different applications, producing objective difficulties in identifying relevant studies and key scientific challenges. Therefore, for a better comprehension of the state-of-the-art and to foster a more homogeneous development of novel advances, in this review, we report an organic and systematic view on the techniques in the scientific literature related to HRM (see the Appendix for details on the review criteria). In the literature, the only survey attempting a comprehensive review of the HRM methods is the one by Li et al. [33]. However, such survey is affected by some lack of generality, due to a pure computer science point of view without a robotics approach to the rationalization of the literature. It is mainly biased on analysing computer vision based SE for teleoperation applications, disregarding important purposes of the HRM, like programming-by-demonstration and grasp planning. Also, mapping methods based on kinematic synergies and hybrid approaches are not considered. Furthermore, the mapping categories introduced by Li et al. [33] are based on technological aspects, introducing a terminology that is not general when an HRM is analyzed independently from the technological aspects (typically, multiple SE are appropriate for a given mapping). Differently, in this article, we provide a robotics overview on the problem, giving a general definition of an HRM, a deep analysis of the main scientific challenges, and a careful classification of the mapping method categories independently from technological aspects. Only then, we provide a discussion on SE, RH, and applications. Specifically, first, a brief temporal overview of the historical emergence of scientific challenges in HRM is reported. In this way, a complete picture, methodological, and temporal, of state-of-the-art and open challenges is given. Thereafter, articles are referenced and organized in the following six categories:

- 1) direct Cartesian mappings;
- 2) direct joint mappings;
- 3) task-oriented mappings;
- 4) dimensionality reduction based mappings;
- 5) pose recognition based mappings;

## 6) hybrid mappings.

Each category is treated in a dedicated section in order to report the following:

- a general view of the aspects common to the works of the same category;
- the relevant aspects and differences that characterize specific studies;
- a table containing representative articles of the category, summarizing typology of SE, typology of RH, and the metrics used to report results;
- 4) a table reporting qualitative comparisons;
- 5) an analysis of technological aspects and applications.

## II. HISTORICAL EMERGENCE OF THE HRM PROBLEM IN SCIENTIFIC LITERATURE

This section provides an historical overview of the evolution of the founding scientific challenges of the HRM problem, which are not recent, instead they emerged along with pioneering investigations during the last century. Since such challenges are still relevant and unsolved nowadays, it is significant to have an overview on their historical evolution.

Early applications of the mapping of HH motions to robotic grasping devices can be found starting from the 1940s [3], [34], [35]. Nuclear scientists and engineers have been, from the first attempts, familiar with the transformation from human to RH motions in order to handle radioactive material [36]. Other remarkable historical applications are related to upper limb rehabilitation [37], and underwater [38] and space robotics [39], [40], dated from early 1950 s to late 1980 s.

The necessity of formal studies on the transformation from human to robot hand motions emerged along with the development of anthropomorphic RHs during the 1980s [41], [42], [43]. The HRM was formulated for the first time in 1992 by [44] as the problem of "transforming human hand positions to functionally equivalent robot hand positions, possibly preserving generality." In such work, the primary fundamental challenge of the HRM was identified in the presence of differences in the kinematic structures between PH and TH. Another important step in the historical evolution of HRM was the introduction of automatic goniometric measurements of the HH, which were previously performed only by manual usage of calipers with bony landmarks [43], [45], [46]. In 1989–1990, the virtual programming languages (VPL) DataGlove [47]) was used [48] reporting accuracies comparable with manual goniometric measurements. This gave birth to the study of analytical mapping methods. The first direct joint mapping (see Section III) was proposed in 1989, in early studies with the Utah/MIT Hand [49]. In 1990, a direct Cartesian mapping (see Section IV) was proposed for the first time by [50]. Another fundamental challenge for the HRM problem was identified by [43] as the mapping imprecision due to the computation of inverse kinematics in presence of incongruous workspaces between PH and TH. In 1993, a calibration/optimization process was employed for the first time [14], [51] stating its general necessity in order to improve the HRM performance. However, in the same year, other works [46], [52] demonstrated that this accuracy limitation remains predominant also by optimizing the portion of TH workspace safely reachable by PH poses.

A successive important development was the use of modern machine learning in 1998 [64] (other early nonanalytical approaches can be found in [65], [66], and [67]). Importantly, Fischer et al. [64] showed that the accuracy using machinelearning-based optimizations did not outperform previous techniques, and generalized the HRM scientific challenges to a modern formulation, stating that hand mappings to be successful should satisfy the following two requirements: i) the complete exploitation of the RH workspace to avoid dexterity limitations, and ii) the totality of PH finger poses having a realizable correspondence in the TH workspace. In particular, it was highlighted that optimization procedures do not fulfill these two requirements per se. Even more, the two requirements cannot be fulfilled in general, and therefore, the effort of research in HRM (as reviewed and classified in the following sections) is devoted to get around this primary difficulty that sum up with the other scientific challenges outlined earlier.

#### III. DIRECT JOINT MAPPINGS

#### A. Description

A direct joint mapping is based on associating the values of PH joint angles—provided by the SE—directly to corresponding joints of the TH. This kind of HRM is possible when the kinematic structure of the RH allows some meaningful correspondence between joints of the PH and TH. Then, a linear relation between n selected PH and TH joints can be enforced as

$$\theta_i^{\text{TH}} = k_i \, \theta_i^{\text{PH}} + c_i \tag{1}$$

where  $\theta_i^{\text{PH}}$  is the selected *i*th PH joint angle,  $\theta_i^{\text{TH}}$  is the *i*th corresponding TH joint angle, and the constants  $k_i$  and  $c_i$  are parameters determined by means of:

- 1) empirical techniques;
- 2) optimization;
- 3) manual error and trial.

A particular extension of the linear mapping (1), less used in more recent works, is the computation of the relationship between the selected PH and RH joints by means of least-square fit of m predefined  $(\theta^{\rm TH}, \theta^{\rm PH})$  couples. It is then possible to consider the matrix equation

$$HK = R \tag{2}$$

where  $H \in \mathbb{R}^{m \times n}$  and  $R \in \mathbb{R}^{m \times n}$  collect the m PH and TH predefined joint configurations, and K is the matrix computed by using the pseudoinverse of H,  $H^+$ , as  $K = H^+R$ . Then, K is used to map any generic PH joint configuration  $\theta^{\text{PH}}$  according to

$$\theta^{\rm TH} = K\theta^{\rm PH}.\tag{3}$$

A block scheme of the direct joint mapping is shown in Fig. 2.

#### B. Literature Review

Several direct joint mappings simply implemented a one-to-one mapping of the PH joint measurements onto the TH, without further processing or adjustment. The feasibility of one-to-one joint mapping were analyzed in [55] during the execution of gestures by the operator wearing a dataglove, demonstrating that state-of-the-art SE can introduce averaged angle errors up to around 7 degrees when anthropomorphic RH are remotely controlled. One-to-one mapping using a low-cost easy-to-replicate

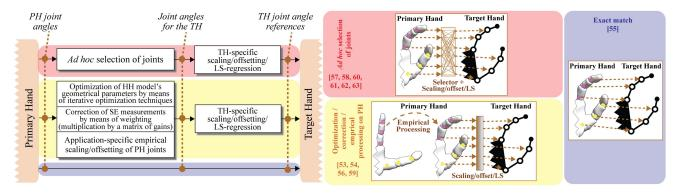


Fig. 2. Conceptual block scheme of the direct joint mapping approaches with highlighted representative references.

Reference	SE	RH	Evaluation method	Arm mapping
[53]	[53] Dataglove Virtual five-fingered anthropomorphic hand		Mean fingertips position error of the virtual RH while grasping calibration objects with respect to ground truth grasp (single subject.)	Not present
[54]	Dataglove	Five-fingered anthropomorphic hand	Ball and box grasping tasks completion (single subject.)	Not present
[55]	Dataglove	Five-fingered anthropomorphic hand	Statistical assessment reliability and repeatability of grip configuration (multiple subjects.)	Not present
[56]	Marker-based vision	Five-fingered anthropomorphic hand	Qualitative evaluation of HH shape similarities compared with simulated and real RH; qualitative consistency check of control signal by means of graphs.	Not present
[57]	Hand exoskeleton	Single-joint Two-fingered hand	n.d	Exoskeleton measurements of human arm joints
[58]	Dataglove + Markerless vision	Five-fingered anthropomorphic hand	Evaluation of joint angle error between vision-based and dataglove-based HH posture estimation.	Not present
[59]	Dataglove	Five-fingered anthropomorphic hand	Positional error between the RH's and HH's thumb and index fingers.  Statistical correlation between PH and TH joints.	Not present
[60]	Dataglove	Five-fingered anthropomorphic hand	Qualitative evaluation of peg-in-hole task completion.	Not present
[61]	Dataglove	Five-fingered anthropomorphic hand	Qualitative evaluation between PH and TH postures/motions.	Inertial measurements of human arm end-point
[62]	Dataglove	Five-fingered anthropomorphic hand	Qualitative comparison by eye between PH and TH shapes during grasping of bottles.	Not present
[63]	Dataglove	Five-fingered anthropomorphic hand	Success rate of grasping and object transportation tasks.	Inertial measurements of human arm end-point

TABLE I
REPRESENTATIVE DIRECT JOINT MAPPINGS

dataglove was compared with the popular LeapMotion sensor in [63], the former showing a higher fidelity of hand pose sensing, tested on a virtual reality RH. Other approaches using low-cost datagloves were used to telecontrol five-fingered anthropomorphic RH, e.g., [60], [61], [62]. In [58], a one-to-one joint mapping realized with markerless vision is assisted by a dataglove-based dataset of discretized HH motions. For particular precision requirements, as in the remarkable case of the Da Vinci robotic surgical telemanipulator, one-to-one joint mapping is accompanied by an exoskeleton-based SE, which exactly matches the low-complexity kinematics of the RH [57].

More elaborated approaches of direct joint mapping include empirical processing of PH joint measurements and optimization of HH models. The evaluation of three direct joint mapping methods is carried out in [53], considering the following:

- dataglove's joint value adjustments in order to take into account sensor couplings during hand motions;
- 2) one-to-one mapping using marker-based vision as SE;
- the usage of an HH model optimized by means of an iterative procedure with vision-based tracking of the HH fingertips.

A direct joint mapping was used for the Deutsches Zentrum für Luft- und Raumfahrt/Harbin Institute of Technology (DLR/HIT) II RH in [54], adjusting dataglove measurements by means of gains computed on the basis of HH calibration motions. As reported in [56], when the anthropomorphism level of the RH kinematics is pronounced, even little empirical adjustments of SE measurements can improve the transfer of human manipulation skills onto the TH. Other related works include the computation of a correction matrix for dataglove measurements based on index and thumb fingertips tracking [59], selection of a subset of joint measurements in order to match the number of TH joints [68], exploitation of the measurements of human phalanges relative orientations along with an HH model in order to estimate PH joints [69]. Table I reports a list of representative works using direct joint mappings.

## C. Remarks

Direct joint mapping is the simplest realization of an HRM [49]. Indeed, simplicity represents a considerable advantage of this method, which can be rapidly implemented when fast HRM solutions are required. Another advantage is related

Specificity	Ref.	Pros	Cons
One-to-one imposition of PH joints on the TH without process- ing/adjustments	[55], [58], [60], [61], [62], [63]	Lower employment time: The direct imposition of joints on the TH is a simple mapping that results in a lower complexity allowing faster implementations.  Applicable with different SE: The absence of joints processing makes the mapping more independent from any SE-specific considerations.	Higher errors: The absence of joint angle adjustments makes in general the mapping more affected by PH-TH kinematic dissimilarities.  Applicable to a limited set of TH: The mapping is more suitable for anthropomorphic TH, otherwise the one-to-one joint imposition may be totally arbitrary, with the possibility of affecting intuitiveness.
Exact match between hand exoskeleton SE and RH kinematics	[57]	Higher TH predictability: Thanks to the possibility for the user of being aware of the hand exoskeleton SE motion, the TH motion can be much more easily and reliably predicted.	Applicable to a fixed SE-TH couple: Since an exact SE-RH match is realized, once the TH is selected, then only one specific SE can be used to obtain the exact match, and viceversa.  Limitation to the executable HH motions: Since the hand exoskeleton matches the RH kinematic structure, it follows that HH motions incompatible with such kinematic structure cannot be performed by the user.  Impossibility of mapping modifications: The SE-RH exact match is realized at the kinematic/mechanical level, therefore mapping modifications cannot be applied without a complete redesign.
Empirical processing of HH measurements (e.g., HH model optimization, SE correction gains, joints scaling.)	[53], [54], [56], [59]	Lower errors with a larger set of TH:  The empirical processing of HH measurements can be designed in order to reduce negative effects of PH-TH kinematic dissimilarities, and can be modified based on the different TH.	Higher employment time: A specific design of the empirical processing is typically required for different TH and/or applications, and its definition can be non trivial, which may result in a higher employment time.  Necessity of recalibration: The empirical processing effectiveness is not ensured to be robust over different users (i.e., different HH) and to possible SE measurement drift. Recalibrations could be required.

TABLE II QUALITATIVE EVALUATION OF REPRESENTATIVE DIRECT JOINT MAPPINGS

to the fact that direct joint mapping preserves the PH shape on an anthropomorphic TH, allowing a better reproduction of HH gestures and increased predictability of the TH motions for the teleoperator. This means that the operator can more easily learn how to move her/his hand in order to compensate for inaccurate TH behaviors [43]. On the other hand, disadvantages are related to difficulties, for the operator, in reproducing wanted fingertip poses. This is due to the fact that kinematic differences between PH and TH do not allow direct joint mapping to preserve correctness and intuitiveness of the Cartesian fingertip positions. Furthermore, especially if the TH presents a nonanthropomorphic structure, an empirical selection of PH joints to be mapped is necessary, producing a loss of information. Typically, *ad hoc* adjustments include the following:

- 1) specific heuristics (i.e., loss of generality);
- 2) joint averaging (i.e., loss of functional information);
- 3) discarding of selected joints (i.e., underutilization of the input space).

Nowadays, direct joint mapping is implemented for fast, simple, and inaccurate HRM solutions. See Table II, for qualitative evaluations of representative direct joint mappings.

### IV. DIRECT CARTESIAN MAPPINGS

#### A. Description

In *direct Cartesian mappings*, Cartesian positions and orientations of the TH fingertips (i.e., the fingertip *poses*) are imposed based on the fingertip poses of the PH. The latter are obtained by computation of forward kinematics given an HH model and joint angle measurements by the SE. Therefore, for each finger of the PH a forward kinematic function  $\mathcal{F}(\bullet)$  has to be considered for the definition of the fingertip pose  $p^{\text{PH}}$ , resulting

$$p_i^{\text{PH}} = \mathcal{F}_i(\theta_{i1}^{\text{PH}}, \theta_{i2}^{\text{PH}}, \dots, \theta_{\text{in}}^{\text{PH}}) \tag{4}$$

for the ith finger as a function of the n finger's joint angles. Thereafter, each PH fingertip pose  $p_i^{\rm PH}$  needs to be represented in the TH workspace. Such latter "raw" fingertip poses may be then additionally processed in order to apply scaling, optimization, or  $ad\ hoc$  transformations based on specific design criteria. We refer to the processed TH fingertip poses as  $p^{\rm TH}$ . Finally, an inverse kinematic function  $\mathcal{I}(\bullet)$  is required to determine the joint angles for each TH finger

$$\theta_i^{\text{TH}} = \mathcal{I}_i(p_i^{\text{TH}}) \tag{5}$$

obtaining the *i*th finger's vector of m joint angles  $\theta_i^{\text{TH}} = [\theta_{i1}^{\text{TH}}\theta_{i2}^{\text{TH}}\cdots\theta_{im}^{\text{TH}}]^T$ . The conceptual scheme of this mapping is reported in Fig. 3.

#### B. Literature Review

Different versions of direct Cartesian mappings have been proposed in the literature. In [70] and [71], the authors used a computer-vision-trained neural network to map the output of a dataglove on the DLR Hand II, focusing on the fingertip positions and neglecting the posture of the phalanges. Differently, other works used an explicit model of the HH in order to obtain Cartesian space information from SE measurements. In [72], fingertip poses are mapped on a virtual TH for ambulatory analysis purposes of the HH. In [73], PH fingertips are obtained using forward kinematics based on dataglove measurements, and then directly projected in the TH workspace for inverse kinematic calculation.

A distinct direct Cartesian mapping approach consists in scaling the workspace of the PH in order to increase the similarity with the TH workspace. The mapping algorithm proposed in [74] uses a simple scale factor to adapt the workspaces of the PH fingers, just before imposing the Cartesian poses on the TH. With a different perspective, the workspace scaling proposed by [75] for a five-fingered hand is realized by a combination of scaling

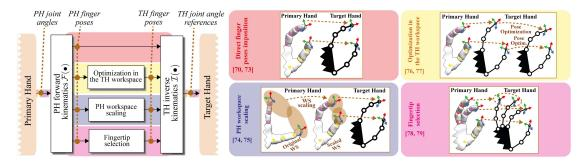


Fig. 3. Conceptual block scheme of the direct Cartesian mapping approaches with highlighted representative references.

Reference	SE	RH	Evaluation method	Arm Mapping
[70]	Dataglove	Dataglove Four-fingered anthropomorphic hand Completion of different tasks, e.g., pouring a gle from a bottle, opening and closing drawers, grasp switching light switches (single subject		Not present
[73]	Dataglove	Five-fingered anthropomorphic hand		
[74]	Dataglove	Three-fingered hand	n.d.	Not present
[75]	[75] Markerless vision Five-fingered anthropomorphic hand		Qualitative evaluation of the shape similarity between HH and RH during free space teleoperation; completion of tripodal, and precision grasps (single subject) (single subject.)	Not present
[76]	[76] Markerless vision Four-fingered anthropomorphic hand		Mean completion time and success rate computed across multiple sessions of 13 prehensile and nonprehensile manipulation tasks (two subjects.)	Vision-based measurement of human arm joints
[77]	[77] Dataglove Five-fingered anthropomorphic hand		Mean distance between thumb and index fingertips while grasping three object with a known dimension (six subjects.)	Not present
[78]	Marker-based vision	Two-fingered hand	Mean error of object position and orientation during pick-and-place repeated tasks (single subject.)	Vision-based measurement of human arm end-point
[79]	Markerless vision	Two-fingered hand	Quantitative evaluation of the completion of repeated grasp-release tasks (single subject.)	Vision-based measurement of human arm end-point

TABLE III Representative Direct Cartesian Mappings

factors and 3-D roto-translations, resulting in the identification of a multidimensional linear transformation, which is performed using an automatic Jacobian-based iterative algorithm.

Another method adopted in some direct Cartesian mappings consist in processing the fingertip poses in the TH workspace using optimization procedures. In [76], PH fingertip poses are obtained via a marker-less vision, and, thereafter, a cost function based on the distance and orientation among fingertips in the TH workspace is designed in order to optimized the final Cartesian references. Nonlinear constrained optimization is applied in [77] for the Cartesian mapping of the thumb fingertip, with the aim of keeping the index and thumb last phalanx relative orientations within the limits of a (friction) cone surface.

On the other hand, other studies process fingertip poses focusing on the PH and TH number of fingers and their fingertip coordination. The tracking of PH index and thumb fingertips is realized using marker-based [78] and markerless [79] vision, and then used to control the closure motion of a two-fingered parallel gripper. In [80], a "virtual finger" concept is introduced in order to capture the PH ring-pinkie coordination and obtain a unique Cartesian reference for the middle fingertip of the AllegroHand (i.e., a RH composed of the thumb and only three fingers). Table III reports representative studies using direct Cartesian mapping.

## C. Remarks

Direct Cartesian mapping is the simplest HRM when higher precision of TH fingertip positions is required. Indeed, its major advantage relates to the fact that PH Cartesian positions are directly imposed on the TH, which results as more appropriate for the execution of precision grasps and in-hand manipulation. Furthermore, scaling and optimization techniques can be easily applied to adapt the direct Cartesian mapping for hands of different sizes. Major disadvantages of direct Cartesian mapping are related to the fact that the shape of the PH is not preserved on the TH, affecting the execution of gestures, volar power grasps, and nonprehensile manipulation. Further limitations are related to size and shape differences between PH and TH workspaces, which means that some PH configurations will generate control references that are not achievable by the TH [43]. Finally, in case the operator needs to compensate with PH motions for some inaccuracy due to HH model and/or SE imprecisions, this may require contorted HH motions that are counterintuitive for the operator. For these reasons, practical realizations of the direct Cartesian mapping are affected by loss of generality and functional information. Further qualitative evaluations are summarized in Table IV for representative direct Cartesian mappings.

## V. TASK-ORIENTED MAPPINGS

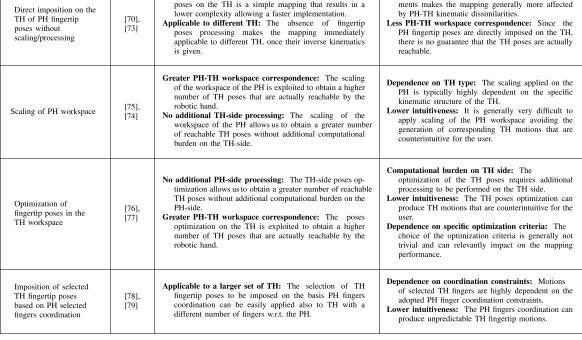
## A. Description

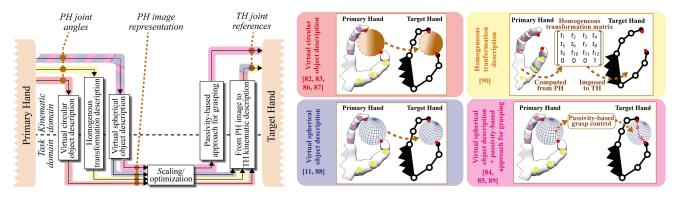
A HRM approach that directly considers PH-TH kinematic dissimilarities is the *task-oriented mapping*, which consists in encapsulating motion information into a suitable task-oriented description. Such description is defined by a set of parameters that are independent of the hand kinematic structures, since they are defined in the task domain instead that in the kinematic domain. The conceptual block diagram of the task-oriented mapping is illustrated in Fig. 4. As reported in the figure, the

of fingertip poses adjust-

Specificity

Quali	TABLE IV TATIVE EVALUATION OF REPRESENTATIVE DIRECT CA	RTESIAN MAPPINGS
Ref.	Pros	Cons
[70], [73]	Lower employment time: The direct imposition of PH poses on the TH is a simple mapping that results in a lower complexity allowing a faster implementation.  Applicable to different TH: The absence of fingertip poses processing makes the mapping immediately	Higher errors: The absence of ments makes the mapping by PH-TH kinematic dissim Less PH-TH workspace corre PH fingertip poses are direct





Conceptual block scheme of the task-oriented mapping approaches with highlighted representative references.

PH motion information is encapsulated in an *image description*, in order to i) solve the mapping problem in the task domain (i.e., the *image domain*) and, thereafter, ii) apply the obtained result back to the TH in the kinematic domain. Besides this approach general description, which holds for any kind of taskoriented representation, specific realizations are discussed as follows.

#### B. Literature Review

Task-oriented mappings presented in the literature have been basically limited to applications in which the RH is used to perform object grasping. Therefore, they may be seen as "object-oriented" mappings, as a particular realization of the task-oriented paradigm. Particularly, grasping involving only RH fingertips have been mainly considered, dedicating less or no

attention to, for example, gesture executions, keyboard typing or volar grasps.

One of the first uses of the task-oriented mapping concept can be found in [81] for learning by demonstration purposes. In such work, the surfaces of a parallelepiped-shaped object are identified by means of a vision system. Then, this information is used to encapsulate the measurements of an PH's dataglove into an object-specific geometric description, which is used to instruct a task planner for autonomous grasping actions for a 1-DOF two-fingered gripper. Subsequently, in the pioneering study of [82], the concept of virtual object has been introduced for the realization of a pinch grasping task-oriented mapping. Specifically, a fictitious circular object is considered to be held between the PH index and thumb fingertips, and exploited as task-oriented representation to capture their motion. Thereafter, the mapping for the TH is realized by means of an empirical nonlinear scaling of the virtual object

Reference	SE	RH	<b>Evaluation method</b>	Arm mapping
[11]	Simulated	Three-fingered hand and simulated five-fingered hand	Simulated RH: evaluation of object motion directions and grasp quality. Real RH: qualitative evaluation of an in-hand telemanipulation task with a cubic object.	Not present
[82]	Dataglove	Two-fingered hand	Qualitative evaluation of the RH workspace matching in comparison with the direct Cartesian mapping (single subject.)	Not present
[83]	Dataglove	Two-fingered hand	Qualitative evaluation in simulation of the RH workspace matching. Qualitative evaluation of the similarities between PH and TH shapes (single subject.)	Not present
[84]	Simulated	Four-fingered anthropomorphic hand	Evaluation of contact forces and object trajectory during static and dynamic manipulation of a ball.	Not present
[85]	Hand exoskeleton	Five-fingered anthropomorphic hand	Evaluation of forces and completion during peg-in-hole and assembly tasks (single subject.)	Dataglove measurements of human grasping behavior
[86]	Dataglove	Two-fingered hand	Qualitative evaluation of the workspace matching between PH and TH (single subject.)	Not present
[87]	Dataglove	Two-fingered hand	Qualitative evaluation of a teleoperation task in terms of number of PH configurations that are reachable in the TH workspace (single subject.)	Not present
[88]	Simulated	Three-fingered hand and Five-fingered hand	Quantitative evaluation of simulated energy variation of the TH-object due to grasping contact forces, simulated grasped object trajectory during predefined motion of the PH.	Not present
[89]	Hand exoskeleton	Five-fingered hand anthropomorphic hand	Evaluation of the TH grasped object motion in comparison with the motion of the same object grasped by the PH (Five subjects.)	Not present
[90]	Simulated	Three-fingered hand	Evaluation of TH motions due to PH motions. Quantitative evaluation of the grasping and transportation of a cubic object.	Not present

TABLE V
REPRESENTATIVE TASK-ORIENTED MAPPINGS

size and centroid location. Finally, the scaled virtual object is used to impose fingertips poses on the TH and compute the joint angles for a planar two-fingered RH by means of inverse kinematics.

An extension of [82] from the planar to the 3-D case was presented in [83], [86], and [87]. In these works, the virtual circular object is used for task-oriented mapping of tripodal grasps (i.e., considering only PH thumb, index, and middle fingers) on a three-fingered RH. The reported results show that the approach produces a higher number of PH configurations that are actually reachable in the TH workspace with respect to the usage of direct Cartesian mapping. A further generalization of the virtual object method was proposed in [11] and [88], considering a spherical virtual object, instead of a circular one, whose radius and center vary dynamically on the basis of PH fingertip poses. In these works, it is also shown how the virtual object concept can be exploited to teleoperate RHs—in a taskoriented manner—independently from their specific kinematic structure (this was not completely achieved in [82], [83], [86], and [87]). Furthermore, it was demonstrated [90] that the approach proposed in [11] and [88] can even be abstracted from the definition of the virtual object shape itself. Specifically, the grasping task-oriented information is represented by a homogeneous transformation encapsulating the nonrigid deformation of predefined points of the PH fingers (e.g., PH fingertips in [90]). The same transformation is then imposed to related empirically selected reference points of the RH fingers (e.g., TH fingertips in [90]), and finally joint values are obtained by means of inverse kinematics. The virtual object approach was also demonstrated to guarantee stability of robotic grasps when used in conjunction with higher level passivity-based controllers [84]. Applications to bilateral telemanipulation can be found in [89] and

Representative task-oriented mappings are reported in Table V.

#### C. Remarks

Many HRM involve the teleoperation of a nonanthropomorphic RH, making direct joint and direct Cartesian mappings particularly unsatisfactory. In such cases, a remarkable advantage of task-oriented mappings consists in reducing the control complexity while allowing the usage of a wide range of different TH. De facto, this enables HRM applications characterized by reduced expenses for the RH fabrication, by virtue of higher simplicity and mechatronic reliability. On the other hand, disadvantages of task-oriented mappings mainly rely on the general intuitiveness of the teleoperation and predictability of the TH motions from the operator point of view. Indeed, although task-oriented mappings allow some sort of abstraction of the HRM from the PH and TH kinematics. this is true only in the sense of the considered task-oriented view of the mapping problem. Then, even for slightly different purposes, their applicability can likely result very low. Thus, such aspects still require more investigations. See Table VI for representative task-oriented mappings qualitative evaluations.

#### VI. DIMENSIONALITY REDUCTION-BASED MAPPINGS

#### A. Description

In dimensionality reduction based mappings, some kind of coordination for the variables of the TH input space is introduced. In this way, a dimensionality reduction is enforced by encoding the PH motions into a related subspace, and, thereafter, decoding such low-dimensional information into TH motion inputs. A conceptual block scheme is reported in Fig. 5. Dimensionality reduction-based mappings were exploited by several works in the literature to foster effective real-time HRM for both fully actuated and underactuated RH.

Specificity	Ref.	Pros	Cons
PH motions encapsu- lated in the geometry of a virtual circular object	[82], [83], [86], [87]	Lower complexity: The virtual circular object is generally a simple description to be implemented.  Large number of reachable TH poses: The usage of a circular object description allows us to generate a large number of TH poses that are actually reachable.	Dependence on specific RH: Empirical nonlinear scaling of the virtual circular object in the TH workspace are typically necessary and based on the specific RH kinematic structure.
PH motions encapsulated in the geometry of a virtual spherical object	[11], [88]	Independence from specific RH: The virtual spherical object description can be defined in the TH workspace independently from the specific kinematic structure of the RH.  Empirical scaling of the object on the TH not necessary: The scaling of the virtual object in TH workspace is obtained as a function of the PH motion and, therefore, is not based on empirical procedures.	<b>Higher complexity:</b> The spherical virtual object is a complex description to be implemented.
PH motions described by nonrigid deforma- tions imposed on TH by means of homoge- neous transformations	[90]	Abstracted description: The description based on homogeneous transformations provides an abstraction from geometrical considerations related to the shape of virtual objects and, therefore, is more general.	Lower intuitiveness: Homogeneous transformation are relatively complex operators that can be difficult to be interpreted, and therefore the motion imposed on the TH may be more difficult to be predicted for the user.
Conjunction of virtual object and passivity-based approaches	[84], [89], [85]	<b>Grasp stability:</b> The approach is designed to ensure object grasp stability for the TH.	Higher complexity: The approach requires the implementation of a passivity-based controller for the RH, which is an advanced research topic.

TABLE VI QUALITATIVE EVALUATION OF REPRESENTATIVE TASK-ORIENTED MAPPINGS

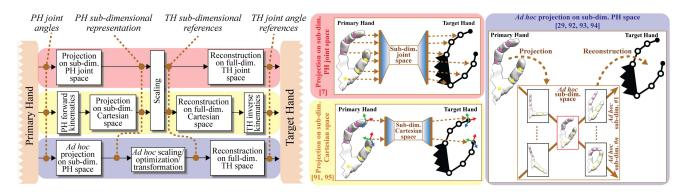


Fig. 5. Conceptual block scheme of the dimensionality reduction based mapping approaches with highlighted representative references.

## B. Literature Review

The most common realization of dimensionality reduction-based mappings is performed by observing how humans grasp objects, and tracking HH motions in order to formally describe HH joint correlations. This was done in the pioneering work by Santello et al. [96], which introduced the so called hand postural synergies, defining the low-dimensional subspace used by humans to control their hands. In other studies, the low-dimensional subspace was instead computed by following empirical rules in order to match specific requirements, and/or enforce the encoding/decoding of specifically identified PH motions. Indeed, dimensionality reduction-based mappings were exploited in the literature for a wide range of purposes, such as the following:

- 1) teleoperation;
- 2) synthesis of specific control systems;
- 3) planning for automatic grasping tasks;
- 4) human-inspired RH mechanical designs.

Examples of these applications are reviewed as follows.

In [97] and [98], the authors derive a continuous subspace of the TH configuration space thanks to an analysis

of HH motions during grasping (explicitly inspired on the concept of postural synergies as introduced in [96]). The reported results show the ability of performing autonomous grasp planning with different kinds of RH-either anthropomorphic or not-successfully avoiding unfeasible configurations and collisions during operations in cluttered environments. In an extension of these works [99], the grasp planner, using dimensionality reduction-based mapping, integrates also a teleoperation-aided definition of the relative orientation between RH and objects. Other relevant works adopted dimensionality reduction based mappings exploiting postural synergies to inform planning and control during grasping actions with a fully actuated RH [100], [101]. In [102], a successful extension to an underactuated anthropomorphic RH of the mapping proposed in [100] is presented. A review on strategies for transferring HH postural synergies to RH is reported in [103].

A different concept is proposed in [10] and [111], where the subspace for the dimensionality reduction based mapping is computed in accordance to given task-oriented specifications. In such works, the authors exploit the concept of *principal motion* 

Reference	SE	RH	Evaluation method	Arm mapping
[7]	Dataglove	Three-fingered hand	Comparison with direct Cartesian and joint mappings of the averaged completion time of five grasping tasks (five subjects.)	Vision-based measurements of human arm end-point
[29]	Dataglove	Five-fingered anthropomorphic hand	Quantitative evaluation of success rate and modulation of interaction forces in grasping tasks (ten subjects.)	Inertial measurements of human arm end-point
[91]	Hand exoskeleton	Three-fingered hand	Qualitative evaluation of the completion of grasping tasks with ten objects (single subject.)	Vision-based measurements of human arm end-point
[92]	Markerless vision	Five-fingered anthropomorphic hand	Quantitative statistical evaluation the success rate, completion time and forces during grasping tasks (12 subjects.)	Vision-based measurements of human arm end-point
[93]	Dataglove	Three-fingered hand	Qualitative evaluation of grasping tasks (single subject.)	Inertial and magnetic measurements of human arm end-point
[94]	Marker-based vision	Four-fingered anthropomorphic hand	Qualitative evaluation of task completion of power and precision grasps (single subject.)	Not present
[95]	Hand exoskeleton	Three-fingered hand	Evaluation of 11 grasping task completion.  Qualitative evaluation of teleoperation intuitiveness by means of questionnaire (ten subject.)	Vision-based measurements of human arm end-point

TABLE VII
REPRESENTATIVE DIMENSIONALITY REDUCTION-BASED MAPPINGS

directions that can be seen, simplifying, as the task-specific counterpart of the postural synergies of Santello et al. [96]. The principal motion directions are computed directly in the TH joint space, and then they are used for the implementation of a grasping planner, also including collision avoidance [112]. Interestingly, in [113], an explicit comparison is reported between "generic" postural synergies and "task-specific" principal motion directions, showing that they produce comparable performances, therefore demonstrating the suitability of the principal motion direction approach. Other works define subspaces for dimensionality reduction based mappings with respect to other arbitrary criteria, e.g., [19], [114], [115].

A direct use of dimensionality reduction-based mappings for teleoperation can be found in [91] and [95], where Cartesian space-based synergies are used to map unconstrained PH motions on the TH. A continuous teleoperation subspace is derived by means of empirical considerations in [7]. Simpler, completely ad hoc solutions for the implementation of dimensionality reduction for teleoperation are explored for two-dimensional [94] and one-dimensional [29], [92], [93] TH input spaces. Furthermore, HRM-based on dimensionality reduction were also proved to be particularly effective to foster natural control with robotic prosthetic hands [116] and bio-signal based interfaces for advanced RH teleoperation [117], [118], [119], [120]. Table VII reports representative works using dimensionality reduction-based mappings.

#### C. Remarks

Several applications involving RH can benefit from the availability of a reduced complexity HRM. In this relation, dimensionality reduction-based mappings allow us to define a subdimensional teleoperation space with the double advantage of dealing with both problems of i) high dimensionality of the input space for anthropomorphic RH and ii) pronounced kinematic differences for nonanthropomorphic RH. Indeed, such advantage makes dimensionality reduction based mappings very suitable to transfer human skills to RH autonomous grasping planners. In contrast, disadvantages are related to fact that the lower complexity of the HRM is obtained at the cost of limiting the possible motions of the TH to the ones that can be generated according to the defined mapping subspace. This, in addition to the reduced number of possible TH configurations, may require a non-negligible learning effort of the mapping by the

operator. Learning rates, and therefore, the related intuitiveness of the HRM, require additional investigations and generalizations. Qualitative evaluations of representative dimensionality reduction-based mappings are compactly reported in Table VIII.

#### VII. HAND POSTURE RECOGNITION-BASED MAPPINGS

#### A. Description

A multifunctional HRM can be realized by means of the hand posture recognition-based mapping. In this category of mapping methods, the behavior of the TH is not continuous, yet is restricted to a certain number of predefined configurations/grasps/motions. That is, a discrete set of distinct actions is available for the teleoperation of the TH. A conceptual block scheme is reported in Fig. 6. Looking at the figure, the motion information coming from the PH is processed to compute relevant data features, and then used to recognize specific PH gesture/grasp types, i.e., specific hand postures. Thereafter, based on the output of this recognition process, one of the predefined TH motions is enabled and executed. Different specific implementations of the hand posture recognition process have been tested, mostly based on machine learning techniques.

## B. Literature Review

Several works used hand posture recognition-based mappings to realize teaching by demonstration systems. The aim is to obtain a natural programming of the RH, exploiting different PH gestures/grasps classification techniques. In [1], a hierarchical neural network is used to recognize precision versus power grasps from dataglove measurements. In [121], a support vector machine based classification of PH grasp postures allows the programming of assembly tasks performed by a TH. In [122], the measurements of an SE composed by a markerless vision system and a dataglove are used to recognize PH grasp postures by means of a decision tree and, consequently, to execute predefined force-controlled TH grasps. HRM for teaching by demonstration purposes based on nonparametric learning techniques can be found in [9], [123], and [124]. In such works, k-nearest neighbourhood algorithms are used to classify PH postures for the activation of TH grasping patterns.

Hand posture recognition based mapping is largely exploited also for teleoperation applications. In [106], a shallow neural

Specificity	Ref.	Pros	Cons
Continuous joint subspace computed on the basis of empirically selected motions	[7]	<b>Higher intuitiveness:</b> Dimensionality reduction performed in the joint space generally allows a higher predictability of the TH motions for the user.	Dependence on specific TH: If the kinematic structure of the RH changes, then it is necessary to re-design the reconstruction from the lower-dimension to the full-dimension joint space on the TH side.  Necessity for user training: To improve the mapping performance, the user needs to be instructed about the empirical selected motions used to compute the PH joint subspace.
Dimensionality reduction computed in the Cartesian space	[91], [95]	Independence from TH joint space: Since the dimensionality reduction is performed in the Cartesian space, the mapping implementation is independent from the dimension of the TH joint space, and therefore, can be suitable for a larger set of TH.  Higher fingertip precision: Since the dimensionality reduction is performed in the Cartesian space, a higher precision of the fingertip mapping is obtained.	Higher complexity: The computation of forward (PH side) and inverse (TH side) kinematics are required, increasing complexity and computational burden.  Lower intuitiveness: The dimensionality reduction performed in the Cartesian space generally produces a greater number of counterintuitive behaviors of the TH, mainly due to the computation of inverse kinematics on the TH side.
Ad hoc solutions for the implementation of dimensionality reduction mapping	[29], [92], [93], [94]	Possibility of task specific mapping: The design of the ad hoc subdimensional space can be task-specific, increasing task related success rates.  Suitable for advanced applications: The mapping can be designed to implement and test novel advanced solutions for research activities.	Dependence on application: The ad hoc design of the sub- space can produce a decrease in performance if the mapping is used in a wide set of applications.

TABLE VIII
QUALITATIVE EVALUATION OF REPRESENTATIVE DIMENSIONALITY REDUCTION-BASED MAPPINGS

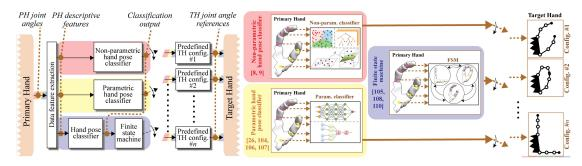


Fig. 6. Conceptual block scheme of the hand posture recognition based mapping approaches with highlighted representative references.

network is trained for the online recognition of PH gestures for the activation on-the-fly of predefined TH grasps. Hidden Markov models are used to identify PH grasp sequences in [8], along with the support of a neural network for choosing between predefined TH configurations. More recently, deep learning techniques were applied for the PH posture recognition [104], [125] using markerless vision data.

Other uses of hand posture recognition based mappings for teleoperation were based on Gaussian mixture models [107], [109] and Bayesian networks [26]. Interestingly, in [108], the measurements from a dataglove-based SE are exploited to recognize the object to be grasped, and then a predefined grasping motion of the TH is activated on the basis of a compatibility index. Differently, in [110] and [105], the result of the PH posture recognition based on machine learning is used to drive the transitions of finite state machines in order to identify the action to be executed by the TH. Representative hand posture recognition mappings are reported in Table IX.

#### C. Remarks

The main advantage of the hand posture recognition based mapping is related to its use in applications characterized by a known set of requested TH actions. In this case, the behavior of the TH can be discretized, and the HH postures used to activate specific predefined and precise configurations/motions. In this way, the operator can learn how to modulate the PH

by her/his own hand, as a sort of advanced remote controller. Furthermore, another advantage is that the mapping method can be easily implemented in an incremental fashion, i.e., new functions can be added when necessary. The principal disadvantages of hand posture recognition based mapping are i) the limited possibility of continuous control of the TH, and (ii) the fact that the number of TH predefined actions increases as much as the complexity of the application increases, which can make the recognition of correct PH postures more and more difficult. Qualitative evaluations are listed in Table X for representative hand posture recognition-based mappings.

## VIII. HYBRID MAPPINGS

#### A. Description

HRM methods that do not directly belong to one of the previous categories are here considered, referred to as *hybrid mappings*. HRM of this kind can either consist of the following:

- 1) relevant *ad hoc* solutions;
- 2) implementations that can be described as a merging of previously mentioned mapping methods along with slight modifications/adaptations;
- 3) explicit hybrid combinations of other mapping approaches, with adjoining definition of related transitions during the teleoperation.

Reference	SE	RH	Evaluation method	Arm mapping
[8]	Dataglove	Three-fingered hand and Five-fingered hand	Evaluation of PH posture recognition rate for multiple object graspings (single subject.)	Not present
[9]	Dataglove	Three-fingered hand	Mean recognition rate of 11 grasp/gesture types (12 subjects.)	Inertial measurements of human arm end-point
[26]	Markerless vision	Two/Three/Four-fingered hand	ds Quantitative evaluation of grasping performance during three grasp tasks repeated 10 times (four subjects)	Not present
[104]	Markerless vision	Five-fingered anthropomorphic hand a	Qualitative comparison of shape similarity between PH and TH, and evaluation of grasp-release tasks completion time (five subjects)	Not present
[105]	Dataglove	Three-fingered hand	Grasp recognition accuracy and qualitative evaluation by eye of grasping tasks completion (five subjects)	Not present
[106]	Dataglove + Hand exoskeleton	Three-fingered hand	Analysis and qualitative evaluation of bi-digital grasps (single subject.)	Not present
[107]	Dataglove	Three-fingered hand	Evaluation of PH gesture recognition accuracy with an offline dataset (single subject.)	Not present
[108]	Dataglove	Two/Three/Four-fingered hand	ds Evaluation of grasping completion during three grasps repeated 10 times (four subjects)	Magnetic measurements of human arm end-point
[109]	Markerless vision	Five-fingered anthropomorphic hand	Evaluation of grasping completion during three grasps repeated 10 times (four subjects)	Not present
[110]	Dataglove	Five-fingered anthropomorphic hand	Comparison of failure rate with direct joint mapping during repeated grasping tasks (single subject.)	Not present

REPRESENTATIVE HAND POSTURE RECOGNITION-BASED MAPPINGS

TABLE X QUALITATIVE EVALUATION OF REPRESENTATIVE HAND POSTURE RECOGNITION-BASED MAPPINGS

mapping during repeated grasping tasks (single subject.)

Specificity	Ref.	Pros	Cons
Parametric machine learning algorithms for hand posture classification	[106], [104], [107], [109], [26]	Lower employment time: Typically, parametric algorithms are easier to understand, interpret and, therefore, implement/use with respect to non-parametric algorithms.  Lower amount of data: Smaller training datasets are typically necessary to train non-parametric classifiers.	Unsuitable for higher number of postures: Parametric algorithms perform better for less complex problems where a lower number of hand postures has to be classified.  Dependence on specific algorithm: Performance of parametric methods are affected by the choice of the specific classifier algorithm, and this can produce the mapping to lose reliability on a larger set of applications.
Non-parametric machine learning algorithms for hand posture classification	[8], [9]	Greater applicability: Nonparametric algorithms are suitable for a large range of classification problems since no/less assumptions are required.  Better performance: Typically nonparametric classifiers perform are very good at performing training data fitting.	Higher amount of data: Nonparametric classifiers require large training datasets.  Risk of data overfitting: As much as non-parametric algorithms better fit training data, they are more susceptible to the risk of overfitting.
Hand posture sequence identification based on finite state automaton logics	[108], [110], [105]	Higher intuitiveness: The well-defined structure of finite state machines improves user interpretability of the classification results.	Necessity for user training: An explicit learning of the finite state machine structure is necessary for the user.  Dependence on the number of postures: If there is the necessity to adapt the mapping to a different number of hand poses, this can be complex because a redesign of the finite state machine is needed.

For these mappings, we do not provide, by their heterogeneous nature, a conceptual block scheme.

## B. Literature Review

In [126], a customized mapping is proposed for teleoperation of an ambidextrous robot for space applications. Specifically, a voice command recognition is implemented to instruct "primitive tasks" to the TH and, thereafter, the teleoperation switches to a continuous HRM in which a dataglove modulates the opening/closing motion of TH preselected grasps by means of a dimensionality reduction-based mapping (see Section VI). In the approach presented in [127], first, markerless vision is used to observe PH and impose a predefined grasp to the TH, second, the same SE is used to estimate the distance between PH thumb and index fingertips in order to map opening/closing motions. A different ad hoc HRM is introduced in [128], referred to as "hidden robot concept." In such approach, the TH and its scenario are hidden to the teleoperator by means of a virtualized

intermediate representation. In this way, the HRM problem is split in the subproblems of determining a suitable intermediate representation and, thereafter, translate the obtained virtual behavior for the real TH.

Other kinds of hybrid mappings embrace the concept of shared control [129]. In [130], the implementation of a hand posture recognition based mapping (see Section VII) is combined with an autonomous "fine tuning" performed by the TH to improve grasp stability. With a similar hybrid structure, in [131], the hand posture recognition based mapping is used for TH preshape selection, and autonomous grasping motions are executed when the RH palm touches an object, detected by means of a tactile sensor. Differently, in [132], the possibility of switching between a shared control in which the operator only selects the TH shape for an autonomous grasping motion and a direct joint mapping (see Section III) is provided. In [133], a shared control mapping is proposed in order to allow the operator to command the TH motion that determines the orientation of a remote grasped object.

Reference	SE	RH	Evaluation method	Arm mapping
[131]	Dataglove	Five-fingered anthropomorphic hand	Qualitative evaluation of a grasping task completion (single subject.)	Magnetic measurements of human arm end-point
[132]	Dataglove	Four-fingered anthropomorphic hand		
[134]	Dataglove	Four-fingered anthropomorphic hand	Qualitative evaluation of shape similarity between PH and TH and completion of the grasping of two objects (single subject.)	Magnetic measurements of human arm end-point
[135]	Dataglove	Three/Four-fingered hand	Qualitative evaluation of an object grasping (single subject.)	Magnetic measurements of human arm end-point
[137]	Simulated	Four-fingered anthropomorphic hand	Qualitative evaluation of simulated teleoperation motions and PH-TH shape similarities.	Not present
[128]	Hand exoskeleton	Two-fingered hand	Completion time of an assembly task (single subject.)	Based on the hidden robot concept (see [128])
[136]	Dataglove	Four-fingered anthropomorphic hand	n.d.	Not present

TABLE XI REPRESENTATIVE HYBRID MAPPINGS

TABLE XII
QUALITATIVE EVALUATION OF REPRESENTATIVE HYBRID MAPPINGS

Specificity	Ref.	Pros	Cons
Hierarchical and sequential organization of multiple mapping strategies	[128]	Greater applicability: Hierarchical/sequential architectures allow for the design of mappings that can switch to different functionalities based on multiple-task specifications.  Applicable with multimodal interfaces:  Hierarchical/sequential architectures, due to their multifunctional nature, are suitable for the employment of mappings based on multimodal user-robot interface strategies.	Necessity for user training: Necessity of instructing the user on the hierarchical/sequential structure of the mapping architecture.  Limited continuous motion control: No/limited possibility of continuous motion mapping due to the discrete nature of sequential/hierarchical architectures.
Employment of shared control	[131], [132]	Lower user cognitive effort: Based on shared control policy, the semi-autonomous behavior of the TH decreases the cognitive effort for the user in teleoperation applications.  Higher accuracy: Mapping errors can be compensated by the shared control policy.	Possibility of unexpected TH behaviors:  Due to shared control, undesired/dangerous semiautonomous behavior of TH can occur.  Necessity for user training: The user needs to know and understand the shared control policy functioning.
Combination of direct joint and Cartesian mapping with proper transition	[134], [135], [136], [137]	Higher Joint and Cartesian precision: Possibility of preserving both finger shapes (joint mapping) and precise fingertip positioning (Cartesian mapping.)  Higher intuitiveness: Combinations of joint and Cartesian mappings allow for increased TH motion predictability in both gesture and precision grasp executions.	Higher complexity: Necessity for designing an appropriate transition strategy between joint and Cartesian mappings, which can be critical for the mapping performance.

A number of works combine direct joint and Cartesian mappings (see Sections III and IV) with the goal of preserving, on the TH, PH shape and fingertip positions within a single HRM. In the hybrid mapping presented in [134], a transition between direct joint mapping and predefined TH precision grasps is enforced by means of a fuzzy-based classifier. Such approach is also used for a dual arm system in [135], but with an additional integration of a collision avoidance algorithm. In [136], a classifier uses measurements from a dataglove SE to discriminate if a precision grasp is being performed by the PH, and in that case, the HRM switches from direct joint to direct Cartesian mapping. Differently, in [137], the transition between direct joint and direct Cartesian mappings is realized analytically and continuously, in an independent fashion for each TH finger. In particular, the distance between PH thumb and finger fingertips is exploited to allow a smooth sigmoidal spatial transition between the TH motions obtained from direct joint and direct Cartesian

A list of representative works implementing hybrid mappings is shown in Table XI.

## C. Remarks

The approach to the HRM problem based on combining different methods represents a promising road to attempt overcome current limitations. Therefore, the advantage of hybrid mappings lies in the possibility of exploiting specific approaches to solve multiple RH teleoperation subproblems, for example, following criteria of modularity and/or merging within the hybrid mapping structure. Of course, the algorithm design complexity increases, and transition behaviors and/or redefinitions of mapping strategies available in the literature are delicate operations that can be considered as a disadvantage of this kind of HRM. Qualitative evaluations of representative hybrid mappings can be found in Table XII.

#### IX. DISCUSSION: APPLICATIONS AND DESIRABLE TREND

In the previous sections, we provided a review of the methods presented in the literature for the problem of HRM. The existing approaches have been reviewed and classified, under general and terminology-consistent criteria, into six mapping

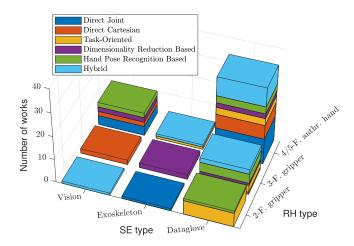


Fig. 7. Distribution of works with respect to SE and RH types. Number of works are stacked based on mapping categories (color-coded in the figure).

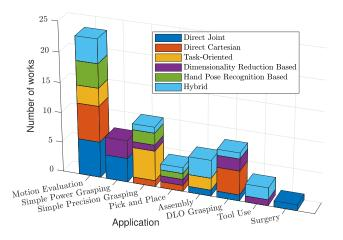


Fig. 8. Distribution of works with respect to applications. Number of works are stacked based on mapping categories (color-coded in the figure).

categories. In this section, further discussion is reported, especially analysing appropriateness aspects for different utilizations of the mapping methods and outlining desirable trends for future developments.

## A. Technological Aspects and Applications

In the following, we will discuss the distribution of real applications and SE/RH types emerging from the considered works, with particular reference to two figures reporting aggregated results over the different mapping approaches. In Fig. 7, the main SE and RH types of HRM are listed, and their combined usage in the different mapping methods is reported. It must be highlighted that the results in Fig. 7 were obtained considering that a single work can contain multiple combinations. In Fig. 8, the principal applications of HRM are listed, among which: "motion evaluation" means that a mapping method has been applied just to evaluate the performance of TH motions with respect to specific evaluation criteria based or not on HH motions/user intent; the terminologies "simple power grasping" and "simple precision grasping" refer to the fact that power/precision grasps have been applied on standard shapes, such as spheres and cuboids, without using real world objects; "DLO grasping" stays for "daily living object grasping"; and the remaining applications are self-explanatory. In this case, a single work can also be related to multiple applications. The "motion evaluation" is the most frequent application because it is very common for evaluating the mappings in scientific studies, therefore, in the following, we will focus more on the other reported applications.

- 1) Direct Joint Mapping:
- 1) Technological aspects (cf. Fig. 7): Direct joint mapping is the most obvious and used mapping method, and is implemented mostly using datagloves for the control of anthropomorphic RH. The reason is attributable to the fact that HH joint angle values are easily obtained from datagloves. Vision systems are also quite usual SE as far as adequate implementation/processing is adopted to obtain HH joint angle measurements, and the necessity of a grounded sensory system is acceptable.
- 2) Applications (cf. Fig. 8): Direct joint mapping is consistently used in applications regarding the execution of simple power grasps, where lower fingertip position accuracy is acceptable in exchange for greater intuitiveness and HH finger shape preservation. However, in applications demanding for high reliability standards, the usage of a minimal complexity RH (two-fingered single joint gripper) with a hand exoskeleton as SE can be adopted for matching the required specifications (such as surgery, refer also to Fig. 7).
- 2) Direct Cartesian Mapping:
- 1) Technological aspects (cf. Fig. 7): The pair "dataglove SE-anthropomorphic RH" is the most adopted solution also for direct Cartesian mappings. Indeed, the availability of HH joint angles allows an immediate computation of forward kinematics to obtain PH fingertip poses that can be more intuitively mapped on anthropomorphic grasping devices. On the other hand, vision systems provide direct measurement of PH fingertip positions, and also are a very appropriate solution for precision grasping (especially marker-based vision) with both three-fingered grippers or anthropomorphic RH.
- 2) Applications (cf. Fig. 8): Since direct Cartesian mapping does not conserve PH finger shapes due to the PH-TH kinematic dissimilarities issue, it has been mainly adopted for testing the grasping of DLO (in which an intuitivenessprecision tradeoff can be desirable for several grasps/tasks, e.g., holding a cup from its handle, pressing keyboard buttons, grab a pencil), pick-and-place applications, and simple precision grasps.
- 3) Task-Oriented Mapping:
- Technological aspects (cf. Fig. 7): For the implementation of task-oriented mappings, the usage of datagloves as SE is mainly preferred. Indeed, the aim is to have HH measurements for easily computing forward kinematics, on which obtain RH-type-independent descriptions, to generalize the mapping for multiple robotic devices. Accordingly, task-oriented mapping has been employed with different types of RH, much with two- and three-fingered grippers but also with anthropomorphic RH.
- 2) Applications (cf. Fig. 8): Task-oriented mapping has been demonstrated to be suitable for assembly applications and simple precision grasping. In such kind of tasks, object-oriented approaches are highly useful for mapping of HH to nonanthropomorphic RH. However, it is necessary to highlight that some aspects related to the TH motion

- predictability and intuitiveness for the operator still need to be properly addressed. Indeed, the performance evaluation of task-oriented mappings is mainly limited to motion evaluations (i.e., mostly relegated to academic research).
- 4) Dimensionality Reduction Based Mapping:
- 1) Technological aspects (cf. Fig. 7): The utilization of dimensionality reduction based mapping is mostly used with anthropomorphic and three-fingered RH. Being an approach that aims at simplifying the control complexity, it can be seen as a "conceptual" mapping that can be applied to RH with different kinematic structures. Anyway, more applications have been realized using anthropomorphic RH, whereas different types of SE have been adopted. Either joint or Cartesian spaces can be used for computing general human postural synergies or task-specific motion directions, for which reason different kinds of SE can be adequate based on the particular requirements.
- 2) Applications (cf. Fig. 8): Dimensionality reduction-based mapping has been mainly applied for power grasping tasks and DLO grasping (e.g., for prosthetic applications). This kind of mapping approach is also a very used solution for planning pick-and-place and tool use tasks. However, the predictability of the motions produced on the TH should be additionally investigated.
- 5) Hand Posture Recognition Based Mapping:
- 1) Technological aspects (cf. Fig. 7): The hand posture recognition based mapping is used for diverse combinations of SE and RH types. Indeed, note that: i) the pose recognition is often performed using machine learning, which can work with inputs from different SE, and ii) the realization of discrete, predetermined sets of postures/motions can be obtained on different RH without critical problems.
- 2) Applications (cf. Fig. 8): Typically, the operator is required to learn how to configure her/his HH in order to activate the correct predefined behavior of the TH. Also nonverbal communication or virtual reality applications are common, in which grasps are not a primary goal, but hand posture recognition mapping have been successfully used also for grasping activities, such as simple precision grasping and pick-and-place tasks. However, an evident limitation is related to the fact that only a discrete number of motions/actions/functionalities is controllable, normally with a very little possibility of continuous control. As a matter of fact, this bounds the level of naturalness of the HRM.
- 6) Hybrid Mapping:
- 1) Technological aspects (cf. Fig. 7): Hybrid mapping methods have mostly been developed for utilization with anthropomorphic RH, since they attempt at solving the complexity of the hand mapping on multiarticulated RH by merging different methods. Datagloves have been the most used SE type, but also hand exoskeletons and vision systems have been used for hybrid mapping based on requirements.
- 2) Applications (cf. Fig. 8): This method have been used in a very different kinds of applications. The more explored are grasping applications related to assembly and tool use, which are very challenging tasks in both daily living and industrial contexts. The realization of a structured framework including multiple HRM methods can hold a great potential for a wide range of applications.

Of course, this introduces an additional research question, that is, how to successfully combine such different methods, in terms of logic, temporal, and spatial transitions. More investigation is surely needed in this direction.

## B. Desirable Trends

In the following some desirable future trends/directions of research for new developments and improvements in the problem of HRM are discussed.

- 1) Objectives and Metrics: First of all, a more systematic definition of the objectives of the mapping methods is needed. This is very important because it would help different works focusing on the same unresolved issues, in a manner such that they can "speak the same language" in defining common goals. At the same time, also a better understanding of the meaning and value of already presented results would be obtained, with clear advantages. Indeed, it would help to understand common research directions for incremental advances in the HRM problem. This should be also accompanied by the definition of standard evaluation metrics, which until today have been mostly based on qualitative evaluations in the great majority of studies, hindering a systematic and fruitful comparison among different approaches.
- 2) Naturalness and Intuitiveness: Two specific aspects that should be considered for novel developments are the naturalness and intuitiveness of the mappings from the user point of view. Unfortunately, these concepts are basically disregarded in state-of-the-art solutions. Indeed, they still need to be formally defined even when they are undoubtedly important for the overall mapping performance. A formal definition and measuring of HRM intuitiveness and naturalness would certainly guide to novel points of view in the method designs and specification of evaluation metrics. The naturalness should concern the operator's ability—given a certain mapping—in executing motions on the TH in the same way as it happens with her/his own hand. Differently, intuitiveness should be related to the operator's learning rate of the functionalities provided by a given mapping, which, for instance, should not surpass a certain required threshold. Studies in these directions can be very useful for novel perspectives and advances in HRM.
- 3) A Priori Kinematic Information: Another point, we highlight for novel developments in HRM is the exploitation of a priori information related to the hand kinematic structures. Indeed, this aspect is not considered in the approaches available in the literature. With a priori information we mean that, once a certain TH/RH kinematics is modeled/given, there are several considerations that are readily available (or immediately computable) such as: the shape of the hand/fingers workspace, velocity ellipsoids [138], workspace regions in which thumb and fingers can get in contact, and position and orientation of the finger bases with respect to the palm. These are just some of the aspects available "for free" from a priori kinematic information that still need to be investigated and fully exploited for mapping purposes. They can give useful insights for the development of more meaningful methods, and also for generalization on the basis of a both geometrical and topological (or, with a more anthropocentric terminology, anatomical) knowledge, which is definable and available for all hands.

- 4) Feedback of Mapping Information: A novel feature that could be introduced in HRM methods is a feedback of specific mapping parameters/descriptors, which should be provided to the operator during online usage. This would allow a closed-loop control and learning of the mapping functionalities, since the user would be aware—by means of the feedback—of the evolution of such parameters/descriptors. In other words, the mapping should be *interactive*, and the HRM performance would not be defined anymore by the sole mapping characteristics, but also by the user-mapping coadaptation by means of the feedback information (i.e., the user communicates information to the mapping algorithm via HH motions, and the mapping communicate information to the user by means of the feedback). To give an example, the feedback interface could be used to inform the operator about unsafe HH motions. The user would be informed, during the execution of HH motions, about the "distance" from unsafe HH configurations that do not have a direct correspondence in the TH workspace. In such a way, unpredictable TH motions due to workspaces incongruity can be mitigated by the user herself exploiting the feedback information. In practice, the feedback can be generated by using one of the wearable human–robot interfacing modalities extensively studied in the literature, such as auditory [139], electrical [140], visual [141], or mechano-haptic stimulations [142].
- 5) Incrementally Updatable HRM: An interesting approach to face the mapping of HH motions onto a kinematically dissimilar RH would be to develop mapping algorithms updatable to novel functionalities. That is, not to approach the problem with the aim of developing a monolithic mapping algorithm for being used in all possible situations, but, instead, to make the algorithm easily updatable whenever requested by the user. The best framework for implementing this kind of behavior is probably provided by the incremental learning paradigm [143], [144], i.e., the machine learning approach in which input data can be used to update the existing algorithm capabilities. To give a more practical example, a user could provide to an incremental machine learning algorithm some training data specifically related to precision grasp capabilities (necessity of preserving precision of the fingertip positioning), because such capability is needed in the short term. If subsequently, another kind of capability is needed, let us say index pointing (necessity of preserving finger shapes), new training data will be provided to the incremental learning algorithm to update its functionalities to the novel objectives. Note that this kind of incremental approach could also be used to make mapping algorithms adaptable to different kinds of RH.

## APPENDIX REVIEW CRITERIA

The literature search at the base of this review work was conducted in accordance with criteria and guidelines outlined by the preferred reporting items for systematic reviews and meta-analyses (PRISMA) approach [145]. In this relation, and looking at the flowchart of the literature search process reported in Fig. 9, the following four stages were carried out as follows:

- 1) identification of the articles (identification stage);
- 2) screening of the acceptable papers (screening stage);
- 3) selection of relevant articles (eligibility stage);
- 4) inclusion of relevant articles in the present review work (inclusion stage).

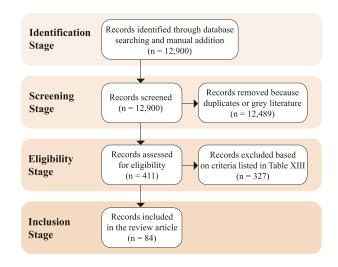


Fig. 9. PRISMA flowchart of the literature search and inclusion process.

## TABLE XIII INCLUSION AND EXCLUSION CRITERIA

#### Inclusion criteria

 Use or propose a motion mapping method from a real/simulated PH to a real/simulated TH • Finger motions must be considered in the mapping method • Full paper available by open-access, purchasing or contacting the author.

#### Exclusion criteria

Papers written in a language different from English ● The scientific soundness of the article is evaluated insufficient ● Secondary studies
 Studies only focusing on the technological aspects for the measurement of human HH motions ● Studies only focusing on the automatic control of RHs

At the identification stage, the literature search was performed from the electronic databases [146] IEEE Xplore, Web of Science, ScienceDirect, ACM Digital Library, Scopus, Springer-Link, and Google Scholar. All these databases support the usage of advanced operators, and therefore, the key search terms were selected and combined as follows (for clarity, operators are bolded and key terms are in italic):

[("robot" OR "robotic" OR "multifingered" OR "dexterous" OR "prosthetic" OR "artificial" OR "human") AND "hand"] AND [("teleoperation" OR "telemanipulation") OR ("human skill transfer" OR "human skill imitation" OR "teaching by demonstration" OR "programming by demonstration" OR "learning from demonstration" or "human-like") OR ("virtual reality" OR "interface" OR "interfacing")]

OR

[("grasp" OR "hand" OR "motion" OR "human to robot" OR "kinematic") AND ("map" OR "mapping")]

OR

["hand" AND ("exoskeleton" OR "motion tracking")] OR [("sensorized" OR "data") AND "glove"]

where the operator "" (i.e., the *quotes* operator) allows exactmatch search, and the operators OR and AND allow the application of boolean rules. In addition to the search with keywords and operators, we also identified other articles by manual search of conference and journal papers, book chapters, and the bibliography of the identified articles themselves, in order to ensure coverage and avoid biases of automatic-only search. At

the screening stage, 12 900 articles were screened in order to remove duplicates and grey literature, resulting in 411 articles selected. At the eligibility stage, we applied specific inclusion and exclusion criteria for the selection of relevant articles, as listed in Table XIII. As a result, 327 articles were excluded. Therefore, as reported at the Inclusion Stage of Fig. 9, a total of 84 articles were included and discussed, reviewed, and classified in the present survey.

#### REFERENCES

- R. Dillmann, O. Rogalla, M. Ehrenmann, R. Zöliner, and M. Bordegoni, "Learning robot behaviour and skills based on human demonstration and advice: The machine learning paradigm," in *Robotics Research*. Berlin, Germany: Springer, 2000, pp. 229–238.
- [2] R. Meattini, U. Scarcia, C. Melchiorri, and T. Belpaeme, "Gestural art: A steady state visual evoked potential (SSVEP) based brain computer interface to express intentions through a robotic hand," in *Proc. 23rd IEEE Int. Symp. Robot Hum. Interactive Commun.*, 2014, pp. 211–216.
- [3] C. Melchiorri, "Robot teleoperation," in *Encyclopedia of Systems and Control*, J. Baillieul and J. Samad., Eds. London U.K.: Springer, 2013, doi: 10.1007/978-1-4471-5102-9\_172-1.
- [4] P. Ridao, M. Carreras, E. Hernandez, and N. Palomeras, "Underwater telerobotics for collaborative research," in *Advances in Telerobotics*. Berlin, Germany: Springer, 2007, pp. 347–359.
- [5] S. Micera, J. Carpaneto, and S. Raspopovic, "Control of hand prostheses using peripheral information," *IEEE Rev. Biomed. Eng.*, vol. 3, pp. 48–68, 2010
- [6] E. Duff, C. Caris, A. Bonchis, K. Taylor, C. Gunn, and M. Adcock, "The development of a telerobotic rock breaker," *Field and Service Robotics*. Berlin, Germany: Springer, 2009.
- [7] C. Meeker, T. Rasmussen, and M. Ciocarlie, "Intuitive hand teleoperation by novice operators using a continuous teleoperation subspace," in *Proc. IEEE Int. Conf. Robot. Autom.*, 2018, pp. 1–7.
- [8] S. Ekvall and D. Kragic, "Interactive grasp learning based on human demonstration," in *Proc. IEEE Int. Conf. Robot. Autom.*, 2004, vol. 4, pp. 3519–3524.
- [9] J. Aleotti and S. Caselli, "Grasp recognition in virtual reality for robot pregrasp planning by demonstration," in *Proc. IEEE Int. Conf. Robot. Autom.*, 2006, pp. 2801–2806.
- [10] J. Rosell, R. Suárez, C. Rosales, J. A. García, and A. Pérez, "Motion planning for high DoF anthropomorphic hands," in *Proc. IEEE Int. Conf. Robot. Autom.*, 2009, pp. 4025–4030.
- [11] G. Gioioso, G. Salvietti, M. Malvezzi, and D. Prattichizzo, "An object-based approach to map human hand synergies onto robotic hands with dissimilar kinematics," in *Robotics: Science and Systems VIII*. Sydney, NSW, Australia: MIT Press, 2012, pp. 97–104.
- [12] E. Y. Chao, Biomechanics of the Hand: A Basic Research Study. Singapore: World Scientific, 1989.
- [13] C. Small, D. Pichora, J. Bryant, and P. Griffiths, "Precision and accuracy of bone landmarks in characterizing hand and wrist position," *J. Biomed. Eng.*, vol. 15, no. 5, pp. 371–378, 1993.
- [14] R. N. Rohling and J. M. Hollerbach, "Calibrating the human hand for haptic interfaces," *Presence: Teleoperators Virtual Environments*, vol. 2, no. 4, pp. 281–296, 1993.
- [15] L. Biagiotti, F. Lotti, C. Melchiorri, and G. Vassura, "How far is the human hand? A review on anthropomorphic robotic end-effectors," Univ. of Bologna, Bologna, Italy, Tech. Rep. 0036, 2014.
- [16] D. J. Sturman and D. Zeltzer, "A survey of glove-based input," *IEEE Comput. Graph. Appl.*, vol. 14, no. 1, pp. 30–39, Jan. 1994.
- [17] B. W. Miners, O. A. Basir, and M. S. Kamel, "Understanding hand gestures using approximate graph matching," *IEEE Trans. Syst., Man, Cybern.-Part A: Syst. Hum.*, vol. 35, no. 2, pp. 239–248, Mar. 2005.
- [18] S. Cobos, M. Ferre, M. Ángel Sánchez-Urán, J. Ortego, and R. Aracil, "Human hand descriptions and gesture recognition for object manipulation," *Comput. Methods Biomech. Biomed. Eng.*, vol. 13, no. 3, pp. 305–317, 2010.
- [19] T. Geng, M. Lee, and M. Hülse, "Transferring human grasping synergies to a robot," *Mechatronics*, vol. 21, no. 1, pp. 272–284, 2011.
- [20] M. Bianchi, P. Salaris, and A. Bicchi, "Synergy-based hand pose sensing: Optimal glove design," *Int. J. Robot. Res.*, vol. 32, no. 4, pp. 407–424, 2013.

- [21] M. Bergamasco, A. Frisoli, and C. A. Avizzano, "Exoskeletons as manmachine interface systems for teleoperation and interaction in virtual environments," in *Advances in Telerobotics*. Berlin, Germany: Springer, 2007, pp. 61–76.
- [22] A. Erol, G. Bebis, M. Nicolescu, R. D. Boyle, and X. Twombly, "A review on vision-based full DoF hand motion estimation," in *Proc. IEEE Comput. Soc. Conf. Comput. Vis. Pattern Recognit. Workshops*, 2005, p. 75.
- [23] K. Abe, H. Saito, and S. Ozawa, "Virtual 3-D interface system via hand motion recognition from two cameras," *IEEE Trans. Syst., Man, Cybern.-Part A: Syst. Hum.*, vol. 32, no. 4, pp. 536–540, Jul. 2002.
- [24] L. Gupta and S. Ma, "Gesture-based interaction and communication: Automated classification of hand gesture contours," *IEEE Trans. Syst.*, *Man, Cybern.*, *Part C.* (Appl. Rev.), vol. 31, no. 1, pp. 114–120, Feb. 2001.
- [25] J. P. Wachs, H. Stern, and Y. Edan, "Cluster labeling and parameter estimation for the automated setup of a hand-gesture recognition system," *IEEE Trans. Syst., Man, Cybern.-Part A: Syst. Hum.*, vol. 35, no. 6, pp. 932–944, Nov. 2005.
- [26] I. Infantino, A. Chella, H. Dindo, and I. Macaluso, "A cognitive architecture for robotic hand posture learning," *IEEE Trans. Syst., Man, Cybern.*, Part C. (Appl. Rev.), vol. 35, no. 1, pp. 42–52, Feb. 2005.
- [27] C. Castellini and P. van der Smagt, "Evidence of muscle synergies during human grasping," *Biol. Cybern.*, vol. 107, no. 2, pp. 233–245, 2013.
- [28] M. Santello et al., "Hand synergies: Integration of robotics and neuroscience for understanding the control of biological and artificial hands," *Phys. Life Rev.*, vol. 17, pp. 1–23, 2016.
- [29] S. Fani et al., "Simplifying telerobotics: Wearability and teleimpedance improves human-robot interactions in teleoperation," *IEEE Robot. Au*tom. Mag., vol. 25, no. 1, pp. 77–88, Mar. 2018.
- [30] F. Y. Wu and H. Asada, "Bio-artificial synergies for grasp posture control of supernumerary robotic fingers," in *Proc. Robot.: Sci. Syst. Conf.*, 2014, pp. 36–44.
- [31] I. Hussain, G. Spagnoletti, G. Salvietti, and D. Prattichizzo, "An EMG interface for the control of motion and compliance of a supernumerary robotic finger," *Front. Neurorobot.*, vol. 10, no. 18, pp. 1–13, 2016.
- [32] I. Hussain et al., "A soft supernumerary robotic finger and mobile arm support for grasping compensation and hemiparetic upper limb rehabilitation," *Robot. Auton. Syst.*, vol. 93, pp. 1–12, 2017.
- 33] R. Li, H. Wang, and Z. Liu, "Survey on mapping human hand motion to robotic hands for teleoperation," *IEEE Trans. Circuits Syst. Video Technol.*, vol. 32, no. 5, pp. 2647–2665, May 2022.
- [34] E. G. Johnsen and W. R. Corliss, Human Factors Applications in Teleoperator Design and Operation. New York, NY, USA: Wiley-Interscience, 1071
- [35] L. Basañez and R. Suárez, "Teleoperation," in Springer Handbook of Automation. Berlin, Germany: Springer, 2009, pp. 449–468.
- [36] R. C. Goertz and W. M. Thompson, "Electronically controlled manipulator," *Nucleonics (US) Ceased Publ.*, vol. 12, no. 11, pp. 87–93, 1954.
- [37] A. Kobrinskii, "The thought control the machine: Development of a bioelectric prosthesis," in *Proc. First IFAC World Congr. Autom. Control*, 1960, pp. 57–66.
- [38] H. L. Martin and D. P. Kuban, "Teleoperated robotics in hostile environments. Robotics international of SME," *Dearborn Mich: Soc. Manuf.*, 1985.
- [39] J. Vertut and P. Coeffet, Robot Technology. Vol. 3A. Teleoperation and Robotics: Evolution and Development. U.K. 1986.
- [40] S. S. Fisher, "Telepresence master glove controller for dexterous robotic end-effectors," *Proc. SPIE*, vol. 726, pp. 396–401, 1987.
- [41] T. Okada, "Computer control of multijointed finger system for precise object-handling," *IEEE Trans. Syst., Man, Cybern.*, vol. 12, no. 3, pp. 289–299, May 1982.
- [42] H. Asada and H. Hanafusa, "Prehension and handling of objects by robot hands with redundant fingers," *Trans. Soc. Instrum. Control Eng.*, vol. 15, no. 5, pp. 666–671, 1979.
- [43] T. H. Speeter, "Transforming human hand motion for telemanipulation," Presence: Teleoperators Virtual Environ., vol. 1, no. 1, pp. 63–79, 1992.
- [44] L. Pao and T. H. Speeter, "Transformation of human hand positions for robotic hand control," in *Proc. IEEE Int. Conf. Robot. Autom.*, 1989, vol. 3, pp. 1758–1763.
- [45] G. Burdea, J. Zhuang, E. Roskos, D. Silver, and N. Langrana, "A portable dextrous master with force feedback," *Presence: Teleoperators Virtual Environ.*, vol. 1, no. 1, pp. 18–28, 1992.
- [46] R. N. Rohling and J. M. Hollerbach, "Optimized fingertip mapping for teleoperation of dextrous robot hands," in *Proc. IEEE Int. Conf. Robot. Autom.*, 1993, pp. 769–775.

- [47] D. Clark, J. Demmel, J. Hong, G. Lafferriere, L. Salkind, and X. Tan, "VPL dataglove," in *Proc. NASA Conf. Space Telerobotics*, 1989, pp. 8–16.
- [48] S. Wise et al., "Evaluation of a fiber optic glove for se-automated goniometric measurements," *J. Rehabil. Res. Develop.*, vol. 27, no. 4, pp. 411–424, 1990.
- [49] J. Hong and X. Tan, "Calibrating a VPL dataglove for teleoperating the utah/mit hand," in *Proc. IEEE Int. Conf. Robot. Autom.*, 1989, pp. 1752–1753.
- [50] A. K. Wright and M. M. Stanisic, "Kinematic mapping between the exos handmaster exoskeleton and the Utah/MIT dextrous hand," in *Proc. IEEE Int. Conf. Syst. Eng.*, 1990, pp. 101–104.
- [51] B. W. Mooring, Z. S. Roth, and M. R. Driels, Fundamentals of Manipulator Calibration. New York, NY, USA: Wiley, 1991.
- [52] R. N. Rohling, J. M. Hollerbach, and S. C. Jacobsen, "Optimized fingertip mapping: A general algorithm for robotic hand teleoperation," *Presence: Teleoperators Virtual Environ.*, vol. 2, no. 3, pp. 203–220, 1993.
- [53] J. Maycock, J. Steffen, R. Haschke, and H. Ritter, "Robust tracking of human hand postures for robot teaching," in *Proc. IEEE/RSJ Int. Conf. Intell. Robots Syst.*, 2011, pp. 2947–2952.
- [54] M. V. Liarokapis, P. K. Artemiadis, and K. J. Kyriakopoulos, "Telemanipulation with the DLR/HIT ii robot hand using a Dataglove and a low cost force feedback device," in *Proc. 21st Mediterranean Conf. Control Autom.*, 2013, pp. 431–436.
- [55] G. Saggio and M. Bizzarri, "Feasibility of teleoperations with multifingered robotic hand for safe extravehicular manipulations," *Aerosp. Sci. Technol.*, vol. 39, pp. 666–674, 2014.
- [56] I. Cerulo, F. Ficuciello, V. Lippiello, and B. Siciliano, "Teleoperation of the schunk s5fh under-actuated anthropomorphic hand using human hand motion tracking," *Robot. Auton. Syst.*, vol. 89, pp. 75–84, 2017.
- [57] C. Freschi, V. Ferrari, F. Melfi, M. Ferrari, F. Mosca, and A. Cuschieri, "Technical review of the da vinci surgical telemanipulator," *Int. J. Med. Robot. Comput. Assist. Surg.*, vol. 9, no. 4, pp. 396–406, 2013.
- [58] K. Hoshino, E. Tamaki, and T. Tanimoto, "Copycat hand-robot hand imitating human motions at high speed and with high accuracy," Adv. Robot., vol. 21, no. 15, pp. 1743–1761, 2007.
- [59] F. Kobayashi et al., "Multiple joints reference for robot finger control in robot hand teleoperation," in *Proc. IEEE/SICE Int. Symp. Syst. Integrat.*, 2012, pp. 577–582.
- [60] T. Mouri and H. Kawasaki, "A novel anthropomorphic robot hand and its master slave system," in *Humanoid Robots, Human-Like Machines*, M. Hackel, Ed. London, U.K.: IntechOpen, 2007. Accessed: Sep. 13, 2022. [Online]. Available: https://www.intechopen.com/chapters/160
- [61] F. Kobayashi, K. Kitabayashi, H. Nakamoto, and F. Kojima, "Hand/arm robot teleoperation by inertial motion capture," in *Proc. 2nd Int. Conf. Robot, Vis. Signal Process.*, 2013, pp. 234–237.
- [62] H. Liu et al., "A glove-based system for studying hand-object manipulation via joint pose and force sensing," in *Proc. IEEE/RSJ Int. Conf. Intell. Robots Syst.*, 2017, pp. 6617–6624.
- [63] H. Liu et al., "High-fidelity grasping in virtual reality using a glove-based system," in *Proc. Int. Conf. Robot. Autom.*, 2019, pp. 5180–5186.
- [64] M. Fischer, P. van der Smagt, and G. Hirzinger, "Learning techniques in a dataglove based telemanipulation system for the DLR hand," in *Proc. IEEE Int. Conf. Robot. Autom.*, 1998, vol. 2, pp. 1603–1608.
- [65] J. R. Napier, "The prehensile movements of the human hand," J. Bone Joint Surg. Brit., vol. 38, no. 4, pp. 902–913, 1956.
- [66] J. M. Elliott and K. Connolly, "A classification of manipulative hand movements," *Devlop. Med. Child Neurol.*, vol. 26, no. 3, pp. 283–296, 1984.
- [67] S. J. Lederman and R. L. Klatzky, "Hand movements: A window into haptic object recognition," *Cogn. Psychol.*, vol. 19, no. 3, pp. 342–368, 1987
- [68] K. Fujimoto, F. Kobayashi, H. Nakamoto, and F. Kojima, "Development of haptic device for five-fingered robot hand teleoperation," in *Proc. IEEE/SICE Int. Symp. Syst. Integrat.*, 2013, pp. 820–825.
- [69] X. Pu et al., "Rotation sensing and gesture control of a robot joint via triboelectric quantization sensor," *Nano Energy*, vol. 54, pp. 453–460, 2018
- [70] C. Borst, M. Fischer, S. Haidacher, H. Liu, and G. Hirzinger, "DLR hand II: Experiments and experience with an anthropomorphic hand," in *Proc. IEEE Int. Conf. Robot. Autom.*, 2003, vol. 1, pp. 702–707.

- [71] J. Butterfass, M. Fischer, M. Grebenstein, S. Haidacher, and G. Hirzinger, "Design and experiences with DLR hand II," in *Proc. World Autom. Congr.*, 2004, vol. 15, pp. 105–110.
- [72] H. G. Kortier, V. I. Sluiter, D. Roetenberg, and P. H. Veltink, "Assessment of hand kinematics using inertial and magnetic sensors," *J. Neuroeng. Rehabil.*, vol. 11, no. 1, 2014, Art. no. 70.
- [73] Y. Saitou et al., "Haptic feedback in universal robot hand tele-operation," in SCIS & ISIS, Tokyo, Japan: Japan Society for Fuzzy Theory and Intelligent Informatics, 2008, pp. 1123–1128.
- [74] A. Peer, S. Einenkel, and M. Buss, "Multi-fingered telemanipulation-mapping of a human hand to a three finger gripper," in *Proc. 17th IEEE Int. Symp. Robot Hum. Interactive Commun.*, 2008, pp. 465–470.
- [75] U. Scarcia, R. Meattini, and C. Melchiorri, "Mapping human hand fingertips motion to an anthropomorphic robotic hand," in *Proc. IEEE Int. Conf. Robot. Biomimetics*, 2017, pp. 774–779.
- [76] A. Handa et al., "Dexpilot: Vision-based teleoperation of dexterous robotic hand-arm system," in *Proc. IEEE Int. Conf. Robot. Autom.*, 2020, pp. 9164–9170.
- [77] L. Cui, U. Cupcic, and J. S. Dai, "An optimization approach to teleoperation of the thumb of a humanoid robot hand: Kinematic mapping and calibration," *J. Mech. Des.*, vol. 136, no. 9, 2014, Art. no. 091005.
- [78] J. Kofman, S. Verma, X. Wu, and T. Luu, "Teleoperation of a robot manipulator from 3D human hand-arm motion," *Proc. SPIE*, 2003, vol. 5264, pp. 257–265.
- [79] J. Kofman, S. Verma, and X. Wu, "Robot-manipulator teleoperation by markerless vision-based hand-arm tracking," *Int. J. Optomechatronics*, vol. 1, no. 3, pp. 331–357, 2007.
- [80] J. Liu and Y. Zhang, "Mapping human hand motion to dexterous robotic hand," in *Proc. IEEE Int. Conf. Robot. Biomimetics*, 2007, pp. 829–834.
- [81] C.-P. Tung and A. C. Kak, "Automatic learning of assembly tasks using a dataglove system," in *Proc. 1995 IEEE/RSJ Int. Conf. Intell. Robots Syst. Hum. Robot Interact. Cooperative Robots*, 1995, vol. 1, pp. 1–8.
- [82] W. B. Griffin, R. P. Findley, M. L. Turner, and M. R. Cutkosky, "Calibration and mapping of a human hand for dexterous telemanipulation," in *Proc. Symp. Haptic Interfaces Virtual Environ. Teleoperator Syst.*, 2000, pp. 1–8.
- [83] H. Wang, K. H. Low, M. Y. Wang, and F. Gong, "A mapping method for telemanipulation of the non-anthropomorphic robotic hands with initial experimental validation," in *Proc. IEEE Int. Conf. Robot. Autom.*, 2005, pp. 4218–4223.
- [84] G. Salvietti, T. Wimböck, and D. Prattichizzo, "A static intrinsically passive controller to enhance grasp stability of object-based mapping between human and robotic hands," in *Proc. IEEE/RSJ Int. Conf. Intell. Robots Syst.*, 2013, pp. 2460–2465.
- [85] G. Salvietti, L. Meli, G. Gioioso, M. Malvezzi, and D. Prattichizzo, "Multicontact bilateral telemanipulation with kinematic asymmetries," *IEEE/ASME Trans. Mechatronics*, vol. 22, no. 1, pp. 445–456, Feb. 2017
- [86] H. Wang, K. Low, F. Gong, and M. Y. Wang, "Relative position-based mapping for telemanipulation of dexterous robot hands," in *Proc. IEEE Conf. Robot., Autom. Mechatronics*, 2004, vol. 1, pp. 19–24.
- [87] H. Wang, K. H. Low, F. Gong, and M. Y. Wang, "A virtual circle method for kinematic mapping human hand to a non-anthropomorphic robot," in *Proc. 8th Control, Autom., Robot. Vis. Conf.*, 2004, vol. 2, pp. 1297–1302.
- [88] G. Gioioso, G. Salvietti, M. Malvezzi, and D. Prattichizzo, "Mapping synergies from human to robotic hands with dissimilar kinematics: An approach in the object domain," *IEEE Trans. Robot.*, vol. 29, no. 4, pp. 825–837, Aug. 2013.
- [89] G. Salvietti, L. Meli, G. Gioioso, M. Malvezzi, and D. Prattichizzo, "Object-based bilateral telemanipulation between dissimilar kinematic structures," in *Proc. IEEE/RSJ Int. Conf. Intell. Robots Syst.*, 2013, pp. 5451–5456.
- [90] G. Salvietti, M. Malvezzi, G. Gioioso, and D. Prattichizzo, "On the use of homogeneous transformations to map human hand movements onto robotic hands," in *Proc. IEEE Int. Conf. Robot. Autom.*, 2014, pp. 5352–5357.
- [91] A. Brygo et al., "Synergy-based interface for bilateral tele-manipulations of a master-slave system with large asymmetries," in *Proc. IEEE Int. Conf. Robot. Autom.*, 2016, pp. 4859–4865.
- [92] J. Bimbo, C. Pacchierotti, M. Aggravi, N. Tsagarakis, and D. Prattichizzo, "Teleoperation in cluttered environments using wearable haptic feedback," in *Proc. IEEE/RSJ Int. Conf. Intell. Robots Syst.*, 2017, pp. 3401–3408.

- [93] B. Fang, F. Sun, H. Liu, and D. Guo, "A novel data glove using inertial and magnetic sensors for motion capture and robotic arm-hand teleoperation," *Ind. Robot: Int. J.*, vol. 44, no. 2, pp. 155–165, 2017.
- [94] A. Tsoli and O. C. Jenkins, "2D subspaces for user-driven robot grasping," in *Proc. Robot., Sci. Syst. Conf.: Workshop Robot Manipulation*, 2007, vol. 2, pp. 7–2.
- [95] A. Brygo, I. Sarakoglou, G. Grioli, and N. Tsagarakis, "Synergy-based bilateral port: A. universal control module for tele-manipulation frameworks using asymmetric master–slave systems," Front. Bioeng. Biotechnol., vol. 5, 2017, Art. no. 19.
- [96] M. Santello, M. Flanders, and J. F. Soechting, "Postural hand synergies for tool use," J. Neurosci., vol. 18, no. 23, pp. 10105–10115, 1998. [Online]. Available: http://www.jneurosci.org/lookup/doi/10.1523/JNEUROSCI. 18-23-10105.1998
- [97] M. Ciocarlie, C. Goldfeder, and P. Allen, "Dexterous grasping via eigengrasps: A low-dimensional approach to a high-complexity problem," in Proc. Robot.: Sci. Syst. Manipulation Workshop-Sens. Adapt. Real World, 2007.
- [98] M. Ciocarlie, C. Goldfeder, and P. Allen, "Dimensionality reduction for hand-independent dexterous robotic grasping," in *Proc. IEEE/RSJ Int. Conf. Intell. Robots Syst.*, 2007, pp. 3270–3275.
- [99] M. T. Ciocarlie and P. K. Allen, "Hand posture subspaces for dexterous robotic grasping," *Int. J. Robot. Res.*, vol. 28, no. 7, pp. 851–867, 2009
- [100] F. Ficuciello, G. Palli, C. Melchiorri, and B. Siciliano, "Planning and control during reach to grasp using the three predominant UB hand IV postural synergies," in *Proc. IEEE Int. Conf. Robot. Autom.*, 2012, pp. 2255–2260.
- [101] G. Palli et al., "The dexmart hand: Mechatronic design and experimental evaluation of synergy-based control for human-like grasping," *Int. J. Robot. Res.*, vol. 33, no. 5, pp. 799–824, 2014.
- [102] F. Ficuciello, A. Federico, V. Lippiello, and B. Siciliano, "Synergies evaluation of the schunk s5th for grasping control," in *Advances in Robot Kinematics*. Berlin, Germany: Springer, 2018, pp. 225–233.
- [103] G. Salvietti, "Replicating human hand synergies onto robotic hands: A review on software and hardware strategies," Front. Neurorobot., vol. 12, 2018, Art. no. 27.
- [104] S. Li et al., "Vision-based teleoperation of shadow dexterous hand using end-to-end deep neural network," in *Proc. Int. Conf. Robot. Autom.*, 2019, pp. 416–422.
- [105] Y. Yoshimura and R. Ozawa, "A supervisory control system for a multi-fingered robotic hand using datagloves and a haptic device," in *Proc. IEEE/RSJ Int. Conf. Intell. Robots Syst.*, 2012, pp. 5414–5419.
- [106] T. Wojtara, K. Nonami, H. Shao, R. Yuasa, S. Amano, and Y. Nobumoto, "Master-slave hand system of different structures, grasp recognition by neural network and grasp mapping," *Robotica*, vol. 22, no. 4, 2004, Art no. 449
- [107] J. Liu and Y. Zhang, "Dataglove based grasp planning for multi-fingered robot hand," in *Proc. World Congr. Mech. Mach. Sci.*, 2004, vol. 4, pp. 1877–1831
- [108] S. Berman, J. Friedman, and T. Flash, "Object-action abstraction for teleoperation," in *Proc. IEEE Int. Conf. Syst., Man, Cybern.*, 2005, vol. 3, pp. 2631–2636.
- [109] L. M. Pedro et al., "Hand gesture recognition for robot hand teleoperation," in *Proc. ABCM Symp. Ser. Mechatronics*, 2012, vol. 5, pp. 1065–1074.
- [110] N. Y. Lii, Z. Chen, M. A. Roa, A. Maier, B. Pleintinger, and C. Borst, "Toward a task space framework for gesture commanded telemanipulation," in *Proc. 21st IEEE Int. Symp. Robot Hum. Interactive Commun.*, 2012, pp. 925–932.
- [111] J. Rosell, R. Suárez, N. García, and M. U. Din, "Planning grasping motions for humanoid robots," *Int. J. Humanoid Robot.*, vol. 16, no. 6, 2019, Art. no. 1950041.
- [112] N. García, R. Suárez, and J. Rosell, "Planning hand-arm grasping motions with human-like appearance," in *Proc. IEEE/RSJ Int. Conf. Intell. Robots* Syst., 2018, pp. 3517–3522.
- [113] R. Suárez, J. Rosell, and N. García, "Using synergies in dual-arm manipulation tasks," in *Proc. IEEE Int. Conf. Robot. Autom.*, 2015, pp. 5655–5661.
- [114] M. V. Liarokapis, A. M. Dollar, and K. J. Kyriakopoulos, "Humanlike, task-specific reaching and grasping with redundant arms and low-complexity hands," in *Proc. Int. Conf. Adv. Robot.*, 2015, pp. 490–497.

- [115] I. F. Filippidis, K. J. Kyriakopoulos, and P. K. Artemiadis, "Navigation functions learning from experiments: Application to anthropomorphic grasping," in *Proc. IEEE Int. Conf. Robot. Autom.*, 2012, pp. 570–575.
- [116] G. C. Matrone, C. Cipriani, E. L. Secco, G. Magenes, and M. C. Carrozza, "Principal components analysis based control of a multi-DoF underactuated prosthetic hand," *J. Neuroeng. Rehabil.*, vol. 7, no. 1, pp. 1–13, 2010.
- [117] A. Ajoudani, S. B. Godfrey, M. Catalano, G. Grioli, N. G. Tsagarakis, and A. Bicchi, "Teleimpedance control of a synergy-driven anthropomorphic hand," in *Proc. IEEE/RSJ Int. Conf. Intell. Robots Syst.*, 2013, pp. 1985–1991.
- [118] R. Meattini, S. Benatti, U. Scarcia, L. Benini, and C. Melchiorri, "Experimental evaluation of a sEMG-based human-robot interface for human-like grasping tasks," in *Proc. IEEE Int. Conf. Robot. Biomimetics*, 2015, pp. 1030–1035.
- [119] R. Meattini, S. Benatti, U. Scarcia, D. De Gregorio, L. Benini, and C. Melchiorri, "An sEMG-based human-robot interface for robotic hands using machine learning and synergies," *IEEE Trans. Compon. Packag. Manuf. Technol.*, vol. 8, no. 7, pp. 1149–1158, Jul. 2018.
- [120] S. Kim, M. Kim, J. Lee, and J. Park, "Robot hand synergy mapping using multi-factor model and EMG signal," in *Experimental Robotics*. Berlin, Germany: Springer, 2016, pp. 671–683.
- [121] R. Zollner, O. Rogalla, R. Dillmann, and M. Zollner, "Understanding users intention: Programming fine manipulation tasks by demonstration," in *Proc. IEEE/RSJ Int. Conf. Intell. Robots Syst.*, 2002, vol. 2, pp. 1114–1119.
- [122] M. Ehrenmann, R. Zollner, O. Rogalla, and R. Dillmann, "Programming service tasks in household environments by human demonstration," in *Proc. 11th IEEE Int. Workshop Robot Hum. Interactive Commun.*, 2002, pp. 460–467.
- [123] H. Kjellstrom, J. Romero, and D. Kragic, "Visual recognition of grasps for human-to-robot mapping," in *Proc. IEEE/RSJ Int. Conf. Intell. Robots Syst.*, 2008, pp. 3192–3199.
- [124] M. Do et al., "Grasp recognition and mapping on humanoid robots," in Proc. 9th IEEE-RAS Int. Conf. Humanoid Robots, 2009, pp. 465–471.
- [125] F. Gomez-Donoso, S. Orts-Escolano, and M. Cazorla, "Accurate and efficient 3D hand pose regression for robot hand teleoperation using a monocular RGB camera," *Expert Syst. Appl.*, vol. 136, pp. 327–337, 2019
- [126] L. Li, B. Cox, M. Diftler, S. Shelton, and B. Rogers, "Development of a telepresence controlled ambidextrous robot for space applications," in *Proc. IEEE Int. Conf. Robot. Autom.*, 1996, vol. 1, pp. 58–63.
- [127] G. Du, P. Zhang, J. Mai, and Z. Li, "Markerless kinect-based hand tracking for robot teleoperation," *Int. J. Adv. Robot. Syst.*, vol. 9, no. 2, 2012, Art. no. 36.
- [128] A. Kheddar, "Teleoperation based on the hidden robot concept," *IEEE Trans. Syst., Man, Cybern.-Part A: Syst. Hum.*, vol. 31, no. 1, pp. 1–13, Jan. 2001.
- [129] Y. Song, W. Tianmiao, W. Jun, Y. Fenglei, and Z. Qixian, "Share control in intelligent arm/hand teleoperated system," in *Proc. IEEE Int. Conf. Robot. Autom.*, 1999, vol. 3, pp. 2489–2494.
- [130] S. B. Kang and K. Ikeuchi, "Robot task programming by human demonstration: Mapping human grasps to manipulator grasps," in *Intelligent Robots and Systems*. Amsterdam, The Netherlands: Elsevier, 1995, pp. 119–136.
- [131] M. A. Diftler, C. Culbert, R. O. Ambrose, R. Platt, and W. Bluethmann, "Evolution of the NASA/DARPA robonaut control system," in *Proc. IEEE Int. Conf. Robot. Autom.*, 2003, vol. 2, pp. 2543–2548.
- [132] H. Hu, J. Li, Z. Xie, B. Wang, H. Liu, and G. Hirzinger, "A robot arm/hand teleoperation system with telepresence and shared control," in *Proc. IEEE/ASME Int. Conf. Adv. Intell. Mechatronics*, 2005, pp. 1312–1317.
- [133] A. F. Montaño, R. Suárez, C. I. Aldana, and E. Nuño, "Bilateral telemanipulation of unknown objects using remote dexterous in-hand manipulation strategies," in *Proc. 21th World Congr. Int. Federation Autom. Control*, 2020, pp. 1051/1–1051/8.
- [134] L. Colasanto, R. Suárez, and J. Rosell, "Hybrid mapping for the assistance of teleoperated grasping tasks," *IEEE Trans. Syst., Man, Cybern. Syst.*, vol. 43, no. 2, pp. 390–401, Mar. 2013.
- [135] J. Rosell, R. Suárez, and A. Pérez, "Safe teleoperation of a dual hand-arm robotic system," in *Proc. 1st Iberian Robot. Conf.*, 2014, pp. 615–630.
- [136] R. Chattaraj, B. Bepari, and S. Bhaumik, "Grasp mapping for dexterous robot hand: A hybrid approach," in *Proc. 7th Int. Conf. Contemporary Comput.*, 2014, pp. 242–247.

- [137] R. Meattini, D. Chiaravalli, L. Biagiotti, G. Palli, and C. Melchiorri, "Combined joint-cartesian mapping for simultaneous shape and precision teleoperation of anthropomorphic robotic hands," *IFAC-PapersOnLine*, vol. 53, no. 2, pp. 10052–10057, 2020.
- [138] A. Bicchi, C. Melchiorri, and D. Balluchi, "On the mobility and manipulability of general multiple limb robots," *IEEE Trans. Robot. Autom.*, vol. 11, no. 2, pp. 215–228, Apr. 1995.
- [139] A. Y. Szeto and F. A. Saunders, "Electrocutaneous stimulation for sensory communication in rehabilitation engineering," *IEEE Trans. Biomed. Eng.*, vol. BME-29, no. 4, pp. 300–308, Apr. 1982.
- [140] E. D. Engeberg and S. Meek, "Enhanced visual feedback for slip prevention with a prosthetic hand," *Prosthetics Orthotics Int.*, vol. 36, no. 4, pp. 423–429, 2012.
- [141] S. Raspopovic et al., "Restoring natural sensory feedback in realtime bidirectional hand prostheses," *Sci. Transl. Med.*, vol. 6, no. 222, p. 222ra19, 2014.
- [142] R. Meattini, D. Chiaravalli, L. Biagiotti, G. Palli, and C. Melchiorri, "Combining unsupervised muscle co-contraction estimation with biofeedback allows augmented kinesthetic teaching," *IEEE Robot. Autom. Lett.*, vol. 6, no. 4, pp. 6180–6187, 2021.
- [143] I. Strazzulla, M. Nowak, M. Controzzi, C. Cipriani, and C. Castellini, "Online bimanual manipulation using surface electromyography and incremental learning," *IEEE Trans. Neural Syst. Rehabil. Eng.*, vol. 25, no. 3, pp. 227–234, Mar. 2017.
- [144] S. Calinon and A. Billard, "Incremental learning of gestures by imitation in a humanoid robot," in *Proc. ACM/IEEE Int. Conf. Hum.-Robot Interact.*, 2007, pp. 255–262.
- [145] M. J. Page et al., "The PRISMA 2020 statement: An updated guideline for reporting systematic reviews," *BMJ*, vol. 372, 2021, Art. no. n71.
- [146] C. Ierardi, L. Orihuela, and I. Jurado, "Guidelines for a systematic review in systems and automatic engineering. case study: Distributed estimation techniques for cyber-physical systems," in *Proc. Eur. Control Conf.*. 2018, pp. 2230–2235.



Gianluca Palli (Senior Member, IEEE) received the master's degree in automation engineering and the Ph.D. degree in automation and operative research from the University of Bologna, Bologna, Italy, in 2003 and 2007, respectively.

Since 2007, he has been a Research Fellow and an Assistant Professor with Department of Electrical, Electronic and Information Engineering (DEI). Since 2021, he has been a Full Professor wit the University of Bologna, DEI. He has participated to and coordinated several national and international research

projects. He is currently the Coordinator of the European project "REMODEL" (Robotic tEchnologies for the Manipulation of cOmplex DeformablE Linear objects, DT-FOF-12-2019, GA no. 870133), related to the development of advanced robotic tools for the perception and the manipulation of deformable objects such as clothes, cables, and wiring harnesses for the purpose of industrial manufacturing. His research activity is focused on robotics, in particular on the design and control of complex mechatronic devices such as anthropomorphic robot hands. Other research interests are mainly in the areas of tendon transmission control in presence of static and dynamic friction, and position/force control of kinematic chains with flexible links and elastic joints. In these topics, he is coauthor of about 100 scientific papers presented at conferences or published in journals.



Roberto Meattini (Member, IEEE) received the master's degree in automation engineering and the Ph.D. degree in biomedical, electrical and system engineering from the University of Bologna, Bologna, Italy, in 2014 and 2018, respectively.

For periods in 2017 and 2018, he has been a Visiting Scientist with the Robotics and Mechatronics Institute, the German Aerospace Center (DLR), Weßling, Germany. He is currently a Research Fellow and an Adjunct Professor with the Department of Electrical, Electronic and Information Engineering (DEI), Uni-

versity of Bologna. He is a coauthor of about 30 scientific papers presented at international conferences or published in journals. His research interests include control of robotic hands, advanced human–robot interfaces for robotic grasping and prosthetics, and human intent detection for telerobotics and assistive and collaborative robotics.



**Raúl Suárez** (Senior Member, IEEE) received the degree in electronic engineering from the National University of San Juan, San Juan, Argentina, in 1984 and the Ph.D. degree in electronic engineering from the Universitat Politècnica de Catalunya (UPC), Barcelona, Spain, in 1993.

He is currently a Research Supervisor with the Institute of Industrial and Control Engineering (IOC), UPC. He was responsible for the research line on process control at the IOC from 1998 to 2003, the Deputy Director of the IOC from 2003 to 2009, and

its Director from 2009 to 2016. He is the coordinator of the Ph.D. Program in Automatic Control, Robotics and Computer Vision at UPC. He is the President of the IEEE RAS Spanish Chapter. He is coauthor of about 100 scientific papers published in international conference proceedings and journals. His research activities have been mainly focused on the areas of motion planning in presence of uncertainty, human-like movements and robotized grasping and dexterous manipulation.



Claudio Melchiorri (Fellow, IEEE) received the degree in electronic engineering and the Ph.D. degree in electronic engineering from the University of Bologna, Bologna, Italy, in 1985 and 1990, respectively.

In 1985, he started his research activity with the Department of Electrical, Electronic and Information Engineering (DEI), University of Bologna, where in 1990 became a Research Associate. Since 2001, he has been a Full Professor in Robotics with DEI. Since 2014, he has been a member of the Academy of

Sciences, Bologna Institute. He has participated to and coordinated several research projects in robotics, automatic control and automation, both at the national and international level. He is author or coauthor of about 300 scientific papers presented at conferences or published in journals, of six books on digital control, and he is coeditor of seven books on robotics. His research interests include robotics (dexterous manipulation, telemanipulation, haptic systems, advanced sensors), control theory (nonlinear control, passivity, robust control), and motion control (electric motors, trajectory planning, hw/sw real-time control systems).

Dr. Melchiorri is a member of the IFAC Technical Committee on Robotics and of the IFAC Technical Committee on Mechatronics. He has been member of the Editorial Boards of the IEEE TRANSACTIONS ON ROBOTICS AND AUTOMATION and of the IEEE TRANSACTIONS ON ROBOTICS.