

Alma Mater Studiorum Università di Bologna
Archivio istituzionale della ricerca

Coded random access: Applying codes on graphs to design random access protocols

This is the final peer-reviewed author's accepted manuscript (postprint) of the following publication:

Published Version:

Paolini, E., Stefanovic, C., Liva, G., Popovski, P. (2015). Coded random access: Applying codes on graphs to design random access protocols. IEEE COMMUNICATIONS MAGAZINE, 53(6), 144-150 [10.1109/MCOM.2015.7120031].

Availability:

This version is available at: <https://hdl.handle.net/11585/515900> since: 2015-09-29

Published:

DOI: <http://doi.org/10.1109/MCOM.2015.7120031>

Terms of use:

Some rights reserved. The terms and conditions for the reuse of this version of the manuscript are specified in the publishing policy. For all terms of use and more information see the publisher's website.

This item was downloaded from IRIS Università di Bologna (<https://cris.unibo.it/>).
When citing, please refer to the published version.

(Article begins on next page)

This is the final peer-reviewed accepted manuscript of:

E. Paolini, C. Stefanovic, G. Liva and P. Popovski, "Coded random access: applying codes on graphs to design random access protocols" in IEEE Communications Magazine, vol. 53, no. 6, pp. 144-150, June 2015

The final published version is available online at:

<https://doi.org/10.1109/MCOM.2015.7120031>

Rights / License:

The terms and conditions for the reuse of this version of the manuscript are specified in the publishing policy. For all terms of use and more information see the publisher's website.

This item was downloaded from IRIS Università di Bologna (<https://cris.unibo.it/>)

When citing, please refer to the published version.

Coded Random Access: Applying Codes on Graphs to Design Random Access Protocols

Enrico Paolini

Department of Electrical, Electronic, and Information Engineering “G. Marconi”,
University of Bologna, Italy
e.paolini@unibo.it

Čedomir Stefanović

Department of Electronic Systems, Aalborg University, Denmark
Email: cs@es.aau.dk

Gianluigi Liva

Institute of Communications and Navigation, DLR, Germany
Email: gianluigi.liva@dlr.de

Petar Popovski

Department of Electronic Systems, Aalborg University, Denmark
Email: petarp@es.aau.dk

Abstract

The rise of machine-to-machine communications has rekindled the interest in random access protocols as a support for a massive number of uncoordinatedly transmitting devices. The legacy ALOHA approach is developed under a collision model, where slots containing collided packets are considered as waste. However, if the common receiver (e.g., base station) is capable to store the collision slots and use them in a transmission recovery process based on successive interference cancellation, the design space for access protocols is radically expanded. We present the paradigm of *coded random access*, in which the structure of the access protocol can be mapped to a structure of an erasure-correcting code defined on graph. This opens the possibility to use coding theory and tools for designing efficient random access protocols, offering markedly better performance than ALOHA. Several instances of coded random access protocols are described, as well as a case study on how to upgrade a legacy ALOHA system using the ideas of coded random access.

I. INTRODUCTION

We start with a deceptively simple question: When and why should we use random access? A concise answer would be: Whenever there is an uncertainty about the set of users that aim to transmit at a given instant. A canonical scenario falling in the above description is the one in which a set of uncoordinated devices aims to transmit over the shared wireless medium to the same receiver at approximately the same time, and the random access mechanisms are needed to break this “symmetry” and enable successful access. As such, random access is an essential component of any distributed wireless communication system, typically used for initial link establishment or distributed spectrum sharing among interfering networks, such as two collocated WiFi hotspots. Presently, we are witnessing a revival of research interest in random access mechanisms, driven by the increasing presence of *machine-to-machine (M2M)*

The work of E. Paolini was supported by the EU’s Seventh Framework Programme (FP7/2007-2013) under grant agreement n. 288502. The work of Č. Stefanović was supported by Danish Council for Independent Research, grant no. DFF-4005-00281. The work of P. Popovski was partially supported by the Danish Council for Independent Research, Sapere Aude Grant No. 11-105159.

communications in cellular and satellite networks. Efficient random access is instrumental in M2M scenarios, due to the fact that there is a massive and uncoordinated set of transmitting devices.

ALOHA [1] is a rather generic form of random access, typically operating under the assumption that collided packets are irrecoverably lost. Standard variants of the ALOHA protocol aim to maximize the number of collision-free transmissions within a given time interval, i.e., to maximize the expected throughput. In slotted ALOHA (SA) [1], link time is divided into equal-duration slots, and the devices are slot-synchronized, contending for access on a slot basis with a predefined slot-access probability. A related solution is framed slotted ALOHA (FSA) [2], where slots are organized into frames, and the users transmit in a single, randomly chosen slot of the frame. In both variants, only the slots containing a single transmission (singleton slots) are useful and the corresponding transmission is successfully received, while the slots containing no transmission (idle slots) or multiple user transmissions (collision slots) are wasted. The throughput T , defined as the probability of successfully receiving a user transmission per slot, is equal to the probability that a singleton slot occurs. The maximal asymptotic throughput in both variants is a rather low $T_{\max} = 1/e \approx 0.37$.

Recently there has been a conceptual shift in the theory and practice of slotted ALOHA protocol family, based on the use of successive interference cancellation (SIC) that enables “unlocking” of the collisions slots. Some of these advances apply SIC at slot level, in order to separate the collided signals and allow multiple packets being received within a single slot, c.f. [3], which may be regarded as an instance of multi-user detection (MUD). These access protocols, applied also to combat the hidden terminal problem in carrier sensing multiple access (CSMA) systems [4], still rely on an instantaneous feedback from the receiver, notifying the transmitters about unresolved collisions and initiating retransmissions. Other recent advances consist of combining SA with physical layer network coding [5].

This work is dedicated to a conceptually different improvement, based on SIC across multiple slots [6]. The essence of these modifications is rather simple: active devices transmit replicas of the same packet in multiple slots, while SIC is used on the receiving side to remove replicas of already recovered transmissions from collision slots. Recovery and removal of replicas is performed in an iterative, i.e., successive manner, where new iterations are propelled by the transmissions recovered in the previous round, as illustrated in Fig. 1. The exploitation of the collision slots boosts the throughput – in a basic scenario where active devices transmit two replicas in randomly selected slots of a frame [6], the asymptotic throughput increases to $T_{\max} \approx 0.55$.¹ The true potential of the SIC-enabled slotted ALOHA was revealed in [7], identifying analogies with modern channel coding based on sparse graphs and establishing the paradigm of *coded random access*. The objective of this paper is to introduce these new developments, identify the ways in which they can be beneficial for M2M applications and highlight the important implementation issues. The outlined concepts are applicable in all systems which exploit slotted ALOHA, e.g., in random access channels of the cellular access and of the next generation interactive satellite services.

II. BASICS OF CODED RANDOM ACCESS

A. Access Scheme Description

We start by considering coded slotted aloha (CSA) in which the access is organized in *contention periods*. Each contention period is a frame containing M slots of equal duration, where M is fixed. A set of N users uses contention periods to communicate with a Base Station (BS), which acts as a common receiver. We are interested in the regime where the user population is large with respect to the size of the contention period $N \gg M$, but only a subset N_a of the users is active in a given contention period. A simple model to create the uncertainty in the set of active users can be described as follows. At the beginning of a contention period each user independently generates a packet to be transmitted with

¹One may argue that the comparison with standard FSA is unfair, as in FSA a user sends only one packet replica before receiving feedback on the contention outcome. However, it should be noted that in standard FSA a user may also transmit multiple replicas in order to get the data through, the difference is that the retransmission is initiated by the feedback.

activation probability p_a , where $p_a \ll 1$. The number of active users in a contention period N_a is then a binomially distributed random variable, with mean value $\bar{N}_a = p_a N$.

The CSA scheme works as follows. Each active user generates d packet replicas, where the repetition rate d is drawn randomly according to a pre-determined probability distribution, which is the same for all users. The repetition rate is picked by an active user independently of all other active users and independently of all his previous choices. The d replicas are then transmitted by the user over d slots picked uniformly at random among the M slots of the contention period. Following the example of Fig. 1, the users 2 and 3 picked a repetition rate $d = 2$, while user 1 did not replicate its packet, i.e., its repetition rate is $d = 1$. A packet in a singleton slot is decoded correctly. Each packet is assumed to contain pointers to describe the positions of the other replicas in the contention period sent by the same user². The packet is then re-encoded and re-modulated and the receiver removes its interference contribution from the $d - 1$ slots containing the replicas. The process proceeds iteratively, i.e., recovered replicas may lead to solving other collisions, as illustrated in Fig. 1.

The *rate* of the CSA scheme is defined as

$$R = \frac{1}{\bar{d}} \quad (1)$$

where \bar{d} is the average number of replicas sent per user. Obviously, a lower rate implies higher number of repetitions and the use of more energy per useful bit. The *logical* load of the channel is defined as the expected number of active users per slot,

$$G = \frac{\bar{N}_a}{M} = p_a \frac{N}{M}, \quad (2)$$

i.e., the logical load corresponds to the expected number of new packets generated during the contention period. The *physical* load of the channel, i.e., the expected number of all transmitted replicas, is given by $G_{\text{phy}} = G \cdot \bar{d}$. In standard FSA there is only a single replica $d = 1$, thus the logical and physical loads coincide.

B. Bipartite Graph Representation and Asymptotic Analysis Over a Collision Channel

Fig. 2 shows the graph representation of the CSA scheme for the example on Fig. 1. Specifically, it is represented by a bipartite graph, consisting of a set N_a *user nodes* (one for each active user), a set of M *slot nodes* (one for each slot), and a set of edges. An edge connects the i th user node (UN) the j th slot node (SN) if and only if the user i sends a packet in the j th slot. The *degree* d of a given UN is equal to the number of edges connected to it, each edge corresponding to one of the replicas sent by the user. This graphical representation allows to establish a connection between the SIC procedure and iterative decoding of channel codes based on sparse graphs. This connection is here illustrated under the following assumptions:

- 1) For each slot, the receiver always discriminates between a “silence”, singleton or a collision.
- 2) When a packet is received in a singleton slot, data are always correctly decoded.
- 3) Channel estimation and the interference cancellation are ideal.

The first two assumptions are typical for *collision channel* models. The channel estimation has to be performed to enable SIC and the third assumption simplifies the analysis without substantially affecting the obtained results, as shown in [6]. Further, error events due to fading and thermal noise may affect the performance; in this regard, the reader may refer to [6], [7]. We also outline the main difference to codes on graphs: the degree of a slot node cannot be controlled and it can even be equal to zero (idle slot). Clearly, if the BS could control the degree of each slot, we would not need random access at all, as a single user would be scheduled in each slot.

²An efficient way to transport pointers is discussed in Section IV.

Under the above assumptions, the SIC procedure may be described as an instance of the iterative *peeling decoder* for codes constructed on sparse graphs and transmitted over a binary erasure channel (BEC) [8]. The decoder consists of initializing the status of all UNs to “unknown” and of repeating the following procedure until the status of all UNs has been updated to “known”, in which case decoding terminates successfully, or until at some iteration the status of no UN is updated, when a failure is declared. The procedure is described as follows:

- For all SNs, if the SN has degree 1 then update to “known” the status of the unique UN connected to it.
- Remove all edges connected to the UN and update the degrees of the SNs accordingly.

The way the SIC mimics the peeling decoder is illustrated in Fig. 2b)-d).

The analogy between SIC for CSA and iterative decoding of codes on sparse graphs allows to use techniques developed in the field of coding theory and apply them to random access. Accordingly, collisions are favored by CSA, in a statistically controlled manner. For example, the theory of codes on graphs allows to properly design the probability distribution with which the users select their degrees to generate bipartite graphs on which SIC is successful with high probability. Judiciously designed probability distributions yield irregular graphs favoring the SIC procedure. Moreover, through the application of analytical tools from the theory of codes on graphs, such as density evolution or extrinsic information transfer (EXIT) charts, we can show the existence of a thresholding behavior of CSA under SIC. This happens when both the frame size M and the user population size N tend to infinity, but the ratio $\frac{N}{M}$ remains constant. It turns out that there exists a threshold value G^* , such that when the logical load is $G \leq G^*$, the SIC procedure almost certainly terminates successfully, i.e., each active user manages to send the packet to the BS within the contention period. Conversely, if $G > G^*$ then the opposite is true, i.e., there is a fraction of users’ packets which will certainly not be decoded. It is possible to show that the threshold G^* depends both on the selected user rates and on the probabilities with which these rates are selected. With a suitable selection of the repetition rates and their associated probability distribution, a threshold as large as $G^* = 1$ packet/slot can be achieved. In other words, the throughput performance becomes equivalent to the perfectly scheduled access! The way the rate distribution is optimized follows the footsteps of the degree distribution optimization algorithms used in the design of low-density parity-check (LDPC) codes [9].

As both the threshold G^* and the rate R are functions of the repetition rates distribution, one may look for the maximum achievable threshold G^* for a given rate R . Note that when repetition coding is used, the rate is necessarily $0 < R \leq 1/2$, as there are at least two repetitions. Once R , as defined in (1), is fixed, it can be shown that the threshold G^* of a CSA scheme is upper bounded by the unique positive real solution of the equation

$$G = 1 - e^{-G/R}, \quad (3)$$

as shown in [9]. If the user invests more power by increasing the number of repetitions, then R decreases and the right-hand side of (3) increases, also implying that the upper bound increases.

III. VARIANTS OF CSA

A. High-Rate CSA from Generic Component Codes

The upper bound resulting from (3) is valid for every rate R between 0 and 1. In order to achieve rates $R > 1/2$, [9] introduces a generalization of the CSA protocol that uses generic linear block codes instead of repetition codes. In this setting, a user that is active in a given contention period, splits his packet into k segments of the same length. The k segments are then encoded using a linear block code and d segments are obtained as output. The linear block code is drawn randomly by the user from a set of component codes, according to pre-determined probability distribution. The information about the code used to encode the k segments may be conveyed in a header appended to each segment. The component codes may have different lengths d , but they all have the same dimension k . The rate of this generalized

scheme is given by $R = k/\bar{d}$, where \bar{d} is the expected length of the employed component code. This definition of the rate coincides with that given in (1) when repetition codes are used. With a judicious selection of k , of the lengths d of the component codes and of their probability distribution, any rate $0 < R < 1$ can be obtained. Note that the choice $k = 1$ reduces this generalized framework to the repetition-based case.

The d encoded segments, equipped with appropriate pointers in their headers, are transmitted over d slots picked uniformly at random within the contention period. The contention period is now organized into kM slots, each of the same time duration as that of a segment; the time duration of the contention period is thus the same as in the repetition-based case. The bipartite graph representing the access scheme is now composed of kM SNs and N_a UNs, where now each UN corresponds to k segments. On the receiver side SIC is performed similarly to the repetition-based case, the only difference being the execution of some form of erasure decoding at the generalized UNs at each iteration. In case simple codes are used, maximum a-posteriori (MAP) erasure decoding may be performed. Similar to the case with repetition, thresholding phenomenon is also observed for the high-rate CSA.

B. Spatially Coupled CSA

A variant of the CSA scheme, is based on *spatial coupling*, a technique widely used in the field of modern error correcting codes. We present it in a simplified scenario in which all users exploit the same packet repetition rate d .

In the *spatially coupled CSA*, a user becoming active at the beginning of a contention period with M slots is allowed to transmit only one replica in that period, as opposed to the scheme described in Section II-A in which all d replicas are transmitted in that contention period. Each of the other $d - 1$ replicas is transmitted by the user in one of the subsequent $d - 1$ periods. Assuming the average number of active users per contention period is $\bar{N}_a = p_a N$, on average there are $p_a N$ packet replicas in the first contention period (one per active user), $2p_a N$ packet replicas in the second contention period (one per user becoming active at the beginning of the first period and one per user becoming active at the beginning of the second period), etc. up to the d -th contention period in which we expect $dp_a N$ packet replicas on average. The expected number of replicas in a contention period that comes after the d -th one “stabilizes” to $dp_a N$. Thus the expected physical load is $G_{\text{phy},1} = G$ in the first contention period, see (2), then it is $G_{\text{phy},2} = 2G$ in the second contention period, etc., and stays $G_{\text{phy},d} = dG$ from the d -th period and onwards.

As shown [10], the probability of a collision in a slot that belongs to a given contention period increases with the physical load imposed on that period. Due to the lighter physical load, the first contention period contains a lower number of collisions. The packets received in singleton slots of the first contention period may be used to remove the contribution of interference of their replicas in all $d - 1$ subsequent contention periods. Therefore, although a slightly higher number of collisions are expected in the second contention period, some of them are resolved by interference cancellation. The resolved collisions are exploited, together with the packets received in the singleton slots from the first and second periods, to resolve further collisions in the third period. This process, when iterated through the sequence of contention periods, determines a “chain reaction” which allows to resolve more collisions than those resolved by the scheme in Section II-A for the same repetition rates and probability distribution. Moreover, a thresholding phenomenon is again observed. Specifically, the iterative decoding threshold of the spatially coupled scheme reaches the theoretical, upper-bound threshold of the block scheme under optimal, MAP decoding on a priori known graph³!

C. Frameless CSA

Finally, we introduce *frameless ALOHA* [11], a variant of the CSA scheme inspired by the rateless codes [12]. Two essential differences to the previously described CSA protocols are:

³We again stress the fact that in CSA the graph is not known a priori due to the randomness of the contention process.

- When the contention period starts, the active users decide whether or not to transmit on a slot basis, as the slots “appear” on the wireless medium.
- The contention period duration is not a-priori determined, but it is adaptive and tuned to the evolution of the contention/packet-recovery process.

In general case, both the user access strategy (i.e., the choice of slot-access probabilities) and the contention termination criterion are subject to optimization. In [13] a simple version of the scheme was investigated, where the access strategy is “memoryless” and the slot-access probabilities are uniform both over users and slots. The scheme uses a heuristic termination criterion: the receiver monitors both the instantaneous throughput and the fraction of resolved user packets and, when either of them surpasses a predefined threshold, the contention is terminated through a suitable feedback signal. It was shown that, although asymptotically suboptimal, this approach grants throughputs that are the highest in the reported literature for low to moderate number of active users, i.e., when N_a in the range 50 – 1000.

Fig. 3 illustrates the asymptotic performance of frameless ALOHA, showing the probability of packet recovery, expected throughput and expected recovery delay of recovered packets, as functions of the number of elapsed slots vs the number of active users M/N_a . The slot-access probability in the example is set to $3.1/N_a$, a value that maximises the expected throughput [11]. It is seen that the probability of packet recovery at first increases slowly and then rises steeply for some critical value of M/N_a . The same behavior is also observed in iterative BP erasure-decoding of rateless codes. The critical M/N_a actually defines the (expected) asymptotically optimal length of the contention period with respect to the throughput maximization, also observed in Fig. 3. Finally, the expected recovery delay for recovered packets increases linearly until the critical M/N_a . Although this behavior seems favorable, one should take into account that most of the packets are actually not recovered and thus do not contribute to the calculation of the delay. After critical M/N_a , most of the packets become recovered and the delay saturates.

The principle of adaptive termination favors the “fortunate” instances of packet-recovery process, ending the contention as soon as the terminating conditions are met [13]. The adaptive termination also implies that the packet-recovery process can tune to the actual wireless link conditions and potential imperfect SIC instances, simply disregarding the affected slots and proceeding with the contention process. In other words, frameless CSA is inherently adaptable to the scenarios when the assumptions outlined in Section II-B may not hold. The main drawback is that the moment when the users receive feedback that terminates the contention is not known a-priori. In scenarios where the uplink and downlink transmissions share the same spectrum, in frameless CSA the BS has to contend with the active users when transmitting the feedback, as analyzed in [13]. We conclude by noting that similar arguments apply when comparing the advantages/drawbacks of the block and rateless coding frameworks.

IV. PRACTICAL ISSUES

One of the underpinning assumptions of CSA is that each replica is equipped with pointers to the slots containing other replicas transmitted by the same user. However, in practice, it is neither trivial to make the pointers nor the cost of sending many pointers is negligible. A more elegant approach to address this issue is to embed in each replica a user-specific seed of a pseudorandom generator known both to the user and the BS. Once a replica is resolved, the BS can use the knowledge of the generator and the obtained seed to determine all the slots containing the other replicas.

Another important practical issue is the estimation of the number of active users in a contention period N_a , which is usually a priori not known and may vary over time, and which is required both in the framed and frameless variants of CSA in order to attain the optimal performance. Specifically, in framed CSA the knowledge of N_a should be used to dynamically adapt the duration of the contention period size M , in order to guarantee a constant logical load and thus a constant throughput. In frameless CSA, both the optimal slot-access probabilities and the termination criterion depend on N_a [13]. An efficient estimation algorithm specifically tailored for frameless version of the scheme was proposed in [14].

V. CASE STUDY: UPGRADING THE EXISTING SLOTTED ALOHA IMPLEMENTATIONS

Coded random access protocols can be very useful in the context of M2M communications, both in cellular and satellite access. Specifically, the access reservation procedure in all cellular standards, from GSM, over 3G, to LTE, is commonly based on the framed slotted ALOHA, providing acceptable performance for human-oriented traffic. However, the M2M traffic has fundamentally different requirements, primarily seen in the massive number of accessing terminals with short reporting deadlines, and the traditional ALOHA may create bottlenecks already in the access reservation.

We present a short study, describing how the contention phase of an existing cellular access reservation protocol can be upgraded to reap the advantages of coded random access while preserving the physical-layer behavior of the devices unchanged. The required modifications on the device side could be reduced to the implementation of the pseudorandom generators that will drive the selection of slots in which the access will be performed. This includes a downlink signaling between the BS and the devices, in order to tune the pseudo-random generators, timers, back-off exponents and other parameters of the actual FSA implementation, c.f. [15]. On the other hand, the BS stores the received uplink signals and uses SIC to process them, thereby absorbing the complexity of the upgrade, which is another highly desirable feature in practice.

Fig. 4a) presents an example of a generic framed slotted ALOHA. Active users transmit just once per frame and only the transmissions occurring in singleton slots are successfully received and the corresponding devices are notified via the next beacon. The unsuccessful ones continue transmitting in the subsequent frames, choosing the slots where the repeated transmission take place independently with respect to the choice made in the previous frames. In the example, packets of user 1 and user 4 get through in the second frame, and of user 2 and user 3 in the third frame.

In a simple upgrade, Fig. 4b), the active users also transmit once per frame, as in typical FSA. Nevertheless, the slot choice is dictated using the CSA approach, modified such that there can be only a single transmission within the subset of slots that belong to a frame. This effectively translates to a constraint imposed on the possible edge configurations in the bipartite graph. The slot choice is made locally at each user using a predefined function derived through the CSA graph-based design, whose inputs are the user ID and the information received from the beacons sent by the BS. Once a transmission is recovered, the BS retrieves the corresponding user ID, which enables the backtrack and cancellation of the replicas from the previous frames and potential resolution of other transmissions. In the example from Fig. 4b), the recovery of packet of user 1 and user 4 in the second frame allows to recover packets of user 2 and user 3 from the first frame; for the sake of simplicity, we assumed that choice of the slots is the same as in Fig. 4a).

Finally, the full upgrade that matches the standard CSA is presented in Fig. 4c). The users are allowed to repeat the same transmissions in multiple slots of the frame; the access strategies are again determined locally according to a predefined function, derived through the CSA approach and depending on the user ID and the information received from the BS. In this case, the BS removes the recovered packets both in “forward” and “reverse” directions.

We conclude by noting that the application of the concepts described above could be made both in protocols that contend with data and protocols based on access reservation.

VI. CONCLUSION

The legacy slotted ALOHA, although essentially inefficient, underpins the majority of the existing wireless random access protocols. The change of the perspective on the collision model through the application of successive interference cancellation has led to *coded random access*, an innovative approach superior to legacy SA. We have shown that the coded random access is tightly related to codes on graphs and we have presented several protocol variants. Considering that the ALOHA approach dominated during the last four decades, we believe that the coded random access opens new grounds for designing communication systems that should embrace a massive number of M2M devices. Finally, we note that

principles of the coded random access can be combined with any MUD technique, i.e., they are not restricted to the simple chain of single-user detections' scenario assumed in the paper.

REFERENCES

- [1] L. G. Roberts, "ALOHA packet system with and without slots and capture," *SIGCOMM Comput. Commun. Rev.*, vol. 5, no. 2, pp. 28–42, Apr. 1975.
- [2] H. Okada, Y. Igarashi, and Y. Nakanishi, "Analysis and application of framed ALOHA channel in satellite packet switching networks - FADRA method," *Electronics and Communications in Japan*, vol. 60, pp. 60–72, Aug. 1977.
- [3] A. Zanella and M. Zorzi, "Theoretical analysis of the capture probability in wireless systems with multiple packet reception capabilities," *IEEE Trans. Commun.*, vol. 60, no. 4, pp. 1058–1071, Apr. 2012.
- [4] A.S. Tehrani, A.G. Dimakis, and M.J. Neely, "SigSag: Iterative detection through soft message-passing," *IEEE J. Sel. Topics Signal Process.*, vol. 5, no. 8, pp. 1512–1523, Dec. 2011.
- [5] J. Goseling, M. Gastpar, and J. Weber, "Physical-layer network coding on the random access channel," in *Proc. 2013 IEEE Int. Symp. Inf. Theory*, Jul. 2013, pp. 2339–2343.
- [6] E. Casini, R. De Gaudenzi, and O. del Rio Herrero, "Contention resolution diversity slotted ALOHA (CRDSA): An enhanced random access scheme for satellite access packet networks," *IEEE Trans. Wireless Commun.*, vol. 6, no. 4, pp. 1408–1419, Apr. 2007.
- [7] G. Liva, "Graph-based analysis and optimization of contention resolution diversity slotted ALOHA," *IEEE Trans. Commun.*, vol. 59, no. 2, pp. 477–487, Feb. 2011.
- [8] M. G. Luby, M. Mitzenmacher, and A. Shokrollahi, "Analysis of random processes via And-Or tree evaluation," in *Proc. the 9th ACM-SIAM SODA*, San Francisco, CA, USA, Jan. 1998.
- [9] E. Paolini, G. Liva, and M. Chiani, "Graph-based random access for the collision channel without feed-back: Capacity bound," in *Proc. IEEE GLOBECOM 2011*, Houston, TX, USA, Dec. 2011.
- [10] G. Liva, E. Paolini, M. Lentmaier, and M. Chiani, "Spatially-coupled random access on graphs," in *Proc. IEEE ISIT 2012*, Boston, MA, USA, Jul. 2012.
- [11] C. Stefanovic, P. Popovski, and D. Vukobratovic, "Frameless ALOHA protocol for wireless networks," *IEEE Comm. Letters*, vol. 16, no. 12, pp. 2087–2090, Dec. 2012.
- [12] J. Byers, M. Luby, M. Mitzenmacher, and A. Rege, "A digital fountain approach to reliable distribution of bulk data," in *Proc. ACM SIGCOMM 1998*, Vancouver, BC, Canada, Sep. 1998.
- [13] C. Stefanovic and P. Popovski, "ALOHA random access that operates as a rateless code," *IEEE Trans. Commun.*, vol. 61, no. 11, pp. 4653–4662, Nov. 2013.
- [14] C. Stefanovic, K. F. Trilingsgaard, N. K. Pratas, and P. Popovski, "Joint estimation and contention-resolution protocol for wireless random access," in *Proc. IEEE ICC 2013*, Budapest, Hungary, Jun. 2013.
- [15] *Medium Access Control (MAC) protocol specification*, 3GPP TS 36.321.

Enrico Paolini (e.paolini@unibo.it) received the Dr. Ing. degree in Telecommunications Engineering in 2003 and the Ph.D. degree in Electrical Engineering in 2007, both from the University of Bologna, Italy. Currently, he is a tenured Assistant Professor at the Department of Electrical, Electronic, and Information Engineering, University of Bologna. His research interests include error-control coding, random access techniques, and tracking algorithms. He is a frequent visitor at the German Aerospace Center, where he was Visiting Scientist in 2012 and 2014. Dr. Paolini is Editor for the IEEE Communications Letters. He served as co-chair of the ICC'14 and ICC'15 Workshop on Massive Uncoordinated Access Protocols (MASSAP).

Čedomir Stefanović (cs@es.aau.dk) received Dipl.-Ing., Mr.-Ing. and Ph.D. degrees in electrical engineering from the University of Novi Sad, Novi Sad, Serbia. Since 2004, he has been affiliated with the Department of Power, Electronics and Communication Engineering, University of Novi Sad, where he holds a position of assistant professor. He is currently working as a postdoc researcher at the Department of Electronic Systems, Aalborg University, Denmark. His research interests are in the area of communication theory, including design and analysis of enhanced random access mechanisms, distributed algorithms for wireless ad-hoc and sensor networks and frame synchronization.

Gianluigi Liva (Gianluigi.Liva@dlr.de) received the M.S. and the Ph.D. degrees in electrical engineering from the University of Bologna (Italy) in 2002 and 2006, respectively. His main research interests include satellite communication systems, random access techniques and error control coding. He is currently leading the Information Transmission Group within the Institute of Communications and Navigation at the German Aerospace Center (DLR). He is / he has been active in the DVB-SH, DVB-S2 and in the DVB-RCS standardization groups. In 2010 he has been appointed guest lecturer for channel coding at the Institute for Communications Engineering (LNT) of the Technische Universität München (TUM).

Petar Popovski (petarp@es.aau.dk) received his Dipl.-Ing. (1997) and Magister Ing. (2000) in communication engineering from Sts. Cyril and Methodius University, Skopje, Macedonia, and his Ph.D. from Aalborg University, Denmark (2004). He is currently a professor at Aalborg University. He is an editor in IEEE Transactions on Communications and served in the past as editor in IEEE Communications Letters, the IEEE JSAC Cognitive Radio Series, and IEEE Transactions on Wireless Communications. He is a Steering Committee member for the IEEE Internet of Things Journal. His research interests are in communication theory, wireless communications and networking.

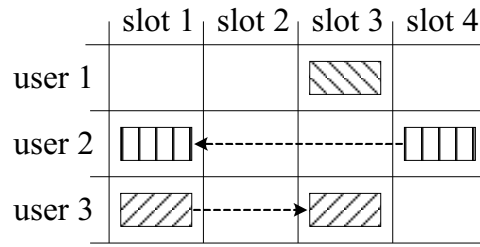
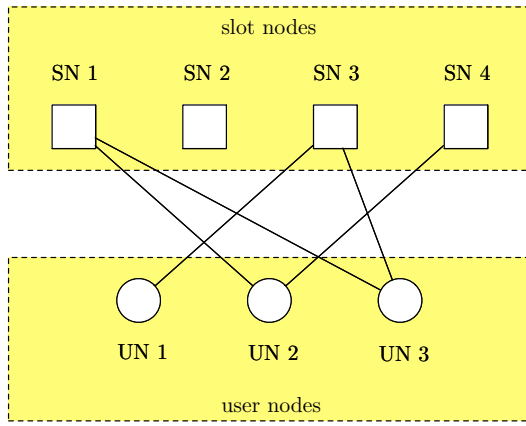
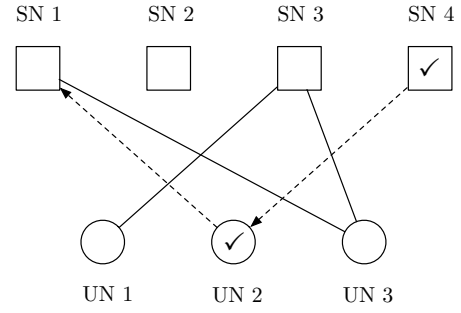


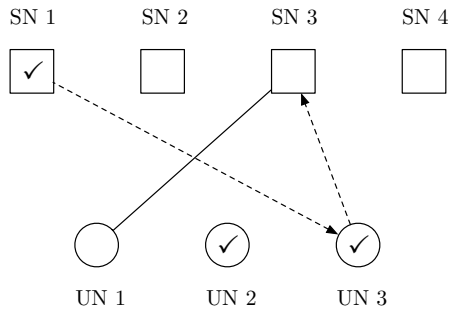
Fig. 1. Successive interference cancellation in slotted ALOHA. Packet of user 2 is recovered in slot 4, enabling the recovery of packet of user 3 in slot 1, performed by subtracting the replica of user 2 packet in slot 1. In the same way, recovery of packet of user 3 enables the removal of its replica from slot 3, thus recovering packet of user 1. In this example, the use of SIC grants throughput of 0.75 packet/slot; without SIC, the throughput drops to 0.25 packet/slot.



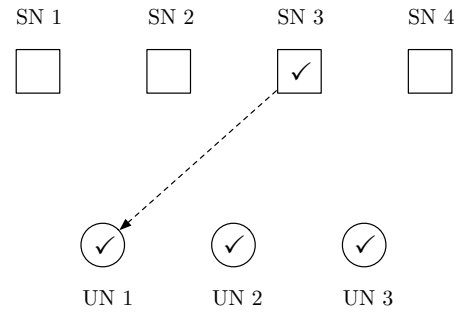
a) Bipartite graph



b) First iteration



c) Second iteration



d) Third iteration

Fig. 2. Bipartite graph representation of the access scheme of Fig. 1.

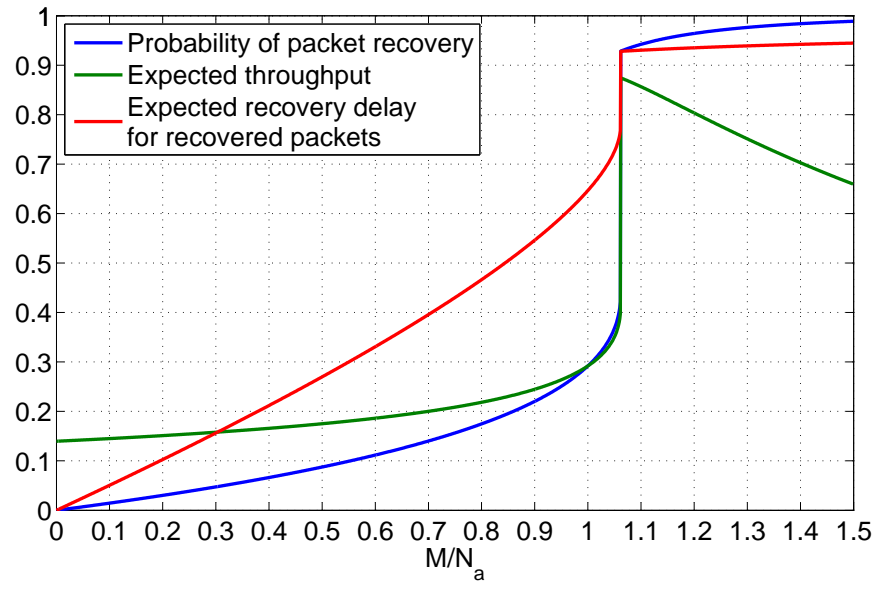


Fig. 3. Asymptotic performance of frameless CSA.

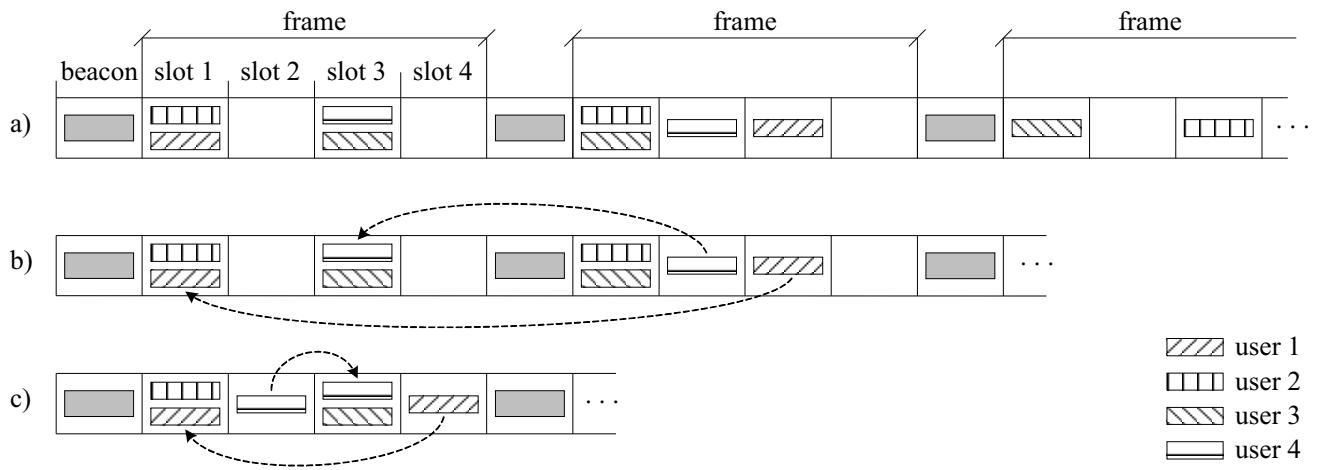


Fig. 4. Example upgrade of framed slotted ALOHA.